FRIGIDAIRE.

Freestanding Ranges

FFEF3016T S/M/W/B



Signature Features

One-Touch Self Clean

Your oven cleans itself - so you don't have to. Self clean options available in 2- and 3-hour cycles.

Delay Clean

Set the oven to begin cleaning on your schedule.

Store-More™ Storage Drawer

With the Store-More™ Storage Drawer, you will have extra space to store your cookware.

Large Capacity

Our large capacity oven gives you room to cook more dishes at once.

30" Electric

Product Dimensions

 Height (Max.)
 46-5/8"

 Width
 29-7/8"

 Depth (Including Handle)
 28-1/2"

More Easy-To-Use Features

Built with American Pride

Designed, engineered and assembled in the U.S.A.

Auto Shut-Off

As an extra safety measure, the oven will automatically shut off after 12 hours.


Color-Coordinated Oven Door with Extra-Large Window

Our extra-large oven window makes it easier to check on the status of your dish without having to open the oven door.

Electronic Kitchen Timer

Times up to 12 hours.

Available in:

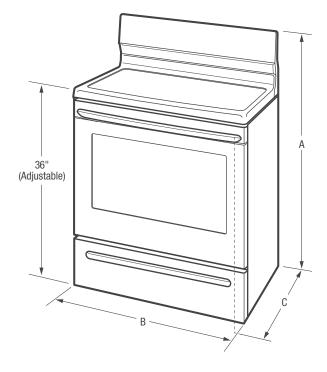


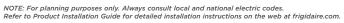
Elements	Size	Watts
Right Front	6"	1,500
Right Rear	8"	2,600
Left Front	8"	2,600
Left Rear	6"	1,500

Freestanding Ranges

FFEF3016T S/M/W/B 30" Electric

Features		
Oven Control/Timing System	Ready-Select® Controls	
Surface Type	Black Porcelain (S/M), Color-Coordinated Porcelain (W/B)	
Window	Extra-Large	
Exterior Door Finish	Stain. Steel (S), Silver Mist (M), Color-Coord. (W/B)	
Handle Design	Black (S/M), Color-Coordinated (W/B)	
Exterior Finish (Side Panels)	Black (S/M), Color-Coordinated (W/B)	
Convection System		
Oven Cleaning System	Self Clean	
Drawer Functionality	Storage	
Oven Controls		
Bake	Yes	
Broil	Low and High	
Add-a-Minute		
Delay Bake		
Self-Clean	Yes	
Quick Clean Option	Yes	
Delay Clean	2, 3 Hour	
Kitchen Timer	Yes	
Timed Cook Option		
Auto Oven Shut-Off	12 Hours	
Oven Lock-Out		
Cooktop Features		
Right Front Element (Watts)	6" - 1,500	
Right Rear Element (Watts)	8" - 2,600	
Left Front Element (Watts)	8" - 2,600	
Left Rear Element (Watts)	6" - 1,500	
Center Element (Watts)		
Element "On" Indicator Light	Yes	
Coil Cooktop/Drip Bowls	Yes/Chrome	
Oven Features		
Capacity (Cu.Ft.)	5.3	
Oven Light	1	
Hidden Bake Element		
Rack Configuration	2 Standard	
Baking System	Even Baking Technology	
Broiling System	Vari-Broil™ Hi/Lo	
Bake Element/Broil Element (Watts)	2,600/3,000	
Specifications		
Oven Interior (H x W x D)	19-3/4" x 24-3/8" x 19-1/8"	
Power Supply Connection Location	Middle Bottom Rear	
Voltage Rating	240V/208V/60Hz	
Connected Load (kW Rating) @ 240/208 Volts	11.5/8.5	
Minimum Circuit Required (Amps)	40	







Product Dimensions	
A - Height (Max.)	46-5/8"
B-Width	29-7/8"
C-Depth (Including Handle)	28-1/2"
Depth with Door Open 90°	48-3/8"

Cutout Dimensions	
Height (Standard)	36"
Width (Min.)	30"
Depth (Min.)	24"

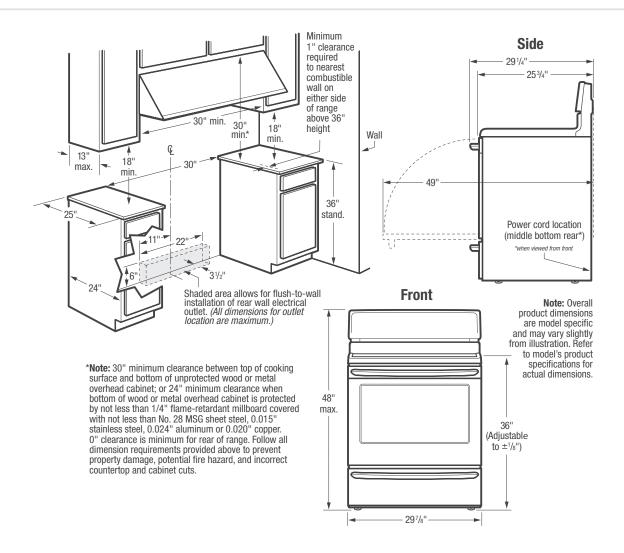
Accessories information available on the web at frigidaire.com

Shipping Weight (Approx.)

160 Lbs.

Freestanding Ranges

FFEF3016T S/M/W/B 30" Electric



Freestanding Range Specifications

- Product Shipping Weight (approx.) 160 Lbs.
- Single phase 3- or 4-wire cable, 120/240 or 120/208 Volt, 60 Hertz, fused on both sides of line with ground.
- · Connected Load (kW Rating) @ 240/208 Volts = 11.5/8.5 kW
- Recommended Circuit Breaker 40 Amps
- · Always consult local and national electric codes.
- Make sure wall coverings around range can withstand heat generated by range.
- · Floor beneath range MUST be solid and level.
- Overhead cabinetry should not exceed a 13" maximum depth.
- Absolute minimum horizontal distance between overhead cabinets installed to either side of appliance must be no less than maximum width of appliance.
- Range can be installed flush to wall with 0" minimum rear clearance.
- Minimum 1" clearance required from edge of rangetop to nearest combustible wall on either side of range above 36" height.

- Allow 30" minimum clearance between top of cooking surface and bottom of unprotected wood or metal overhead cabinet; or 24" minimum clearance when bottom of wood or metal overhead cabinet is protected by not less than 1/4" flame retardant millboard covered with not less than No. 28 MSG sheet steel, 0.015" stainless steel, 0.024" aluminum or 0.020" copper.
- To reduce risk of fire when using overhead cabinetry, install range hood that projects horizontally a recommended minimum of 5" beyond bottom of cabinets.
- Follow all dimension requirements provided to prevent property damage, potential fire hazard, and incorrect countertop and solving outs.

Note: For planning purposes only. Refer to Product Installation Guide on the web at frigidaire.com for detailed instructions.

