SPECIFICATION SHEET

BLOWER / ROUGH-IN KITS& DUCTING ACCESSORIES

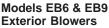
For use with Best by Broan K210A Series Range Hoods

Model P5 Blower Rough-in Kit

- 500 cfm, 120 VAC, 1.8 Amps
- Interior-mounted, singlewheel design
- Attaches to rough-in plate independent of hood
- Includes rough-in kit, with flow-deviator and damper adaptor
- Uses 3¼" x 10" rectangular or 8" round duct

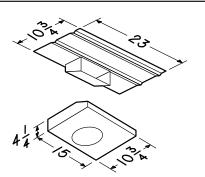


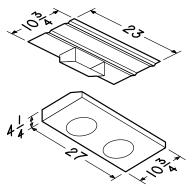
- 850 cfm, 120 VAC, 3.4 Amps
- Interior-mounted, singlewheel design
- Attaches to rough-in plate independent of hood
- Includes rough-in kit, with flow-deviator and damper adaptor
- Uses 3¼" x 10" rectangular or 8" round duct

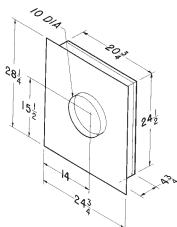


- 600/900 cfm, 120 VAC, 2.3/ 5.8 Amps
- Exterior-mounted, all aluminum construction
- Exterior Blower Rough-in Kit included
- Use with 10" round duct (purchase separately)









Models EB12 & EB15 Exterior Blowers

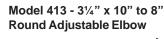
- 1200/1500 cfm, 120 VAC, 3.0/3.8 Amps
- Brushed aluminum construction
- Built-in flashing plate for roof or wall mount
- Built-in backdraft damper and birdscreen
- Easily removable cover provides quick access to blower for cleaning and servicing
- For 10" round duct
- Thermally protected, permanently lubricated, ball-bearing motor
- Speed control compatible motor
- Dynamically balanced 14" (EB12) 14³/₈" (EB15) diameter backward-curved impeller
- Low RPM quiet operation

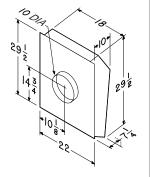


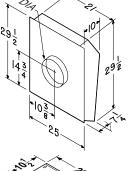
 Included with Models EB6, EB9, EB12, & EB15 Exterior Blowers

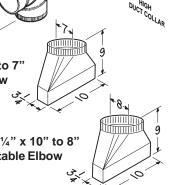


Model 412 - 3¼" x 10" to 7' Round Adjustable Elbow









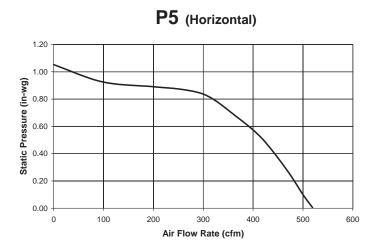
REFERENCE	QTY.	REMARKS	Project	
			Location	
			Architect	
			Engineer	
			Contractor	
			Submitted By	Date

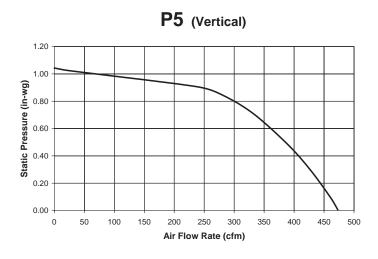
Best by Broan, P.O Box 140, Hartford, Wisconsin 53027

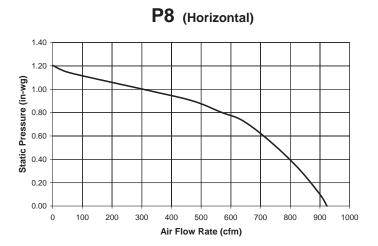


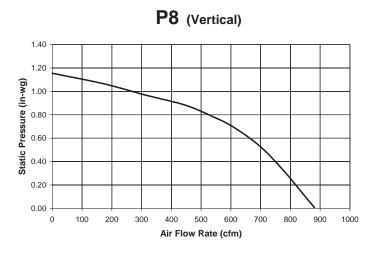
PERFORMANCE RATINGS

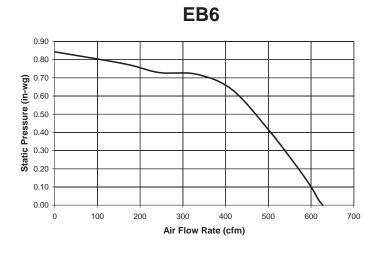
Blowers for use with Best by Broan K210A Series Range Hood System

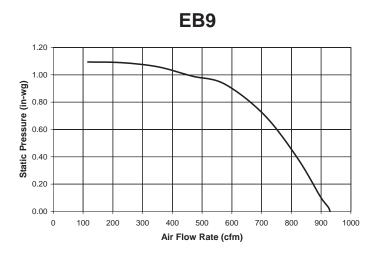












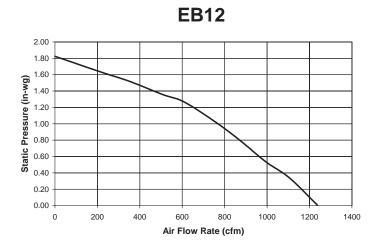


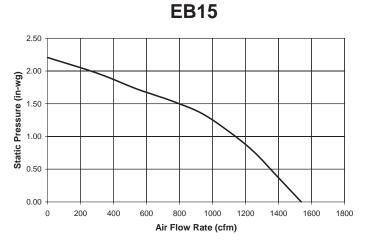
HVI-2100 CERTIFIED RATINGS comply with new testing technologies and procedures prescribed by the Home Ventilating Institute, for off-the-shelf products, as they are available to consumers. Product performance is rated at 0.1 in. static pressure, based on tests conducted in AMCA's state-of-the-art test laboratory. Sones are a measure of humanly-perceived loudness, based on laboratory measurements.



PERFORMANCE RATINGS

Blowers for use with Best by Broan K210A Series Range Hood System







HVI-2100 CERTIFIED RATINGS comply with new testing technologies and procedures prescribed by the Home Ventilating Institute, for off-the-shelf products, as they are available to consumers. Product performance is rated at 0.1 in. static pressure, based on tests conducted in AMCA's state-of-the-art test laboratory. Sones are a measure of humanly-perceived loudness, based on laboratory measurements.



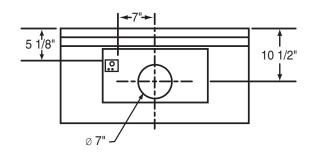
BLOWER DUCTING POSITIONS

Blowers for use with Best by Broan K210A Series Range Hood System

Model P6

Horizontal Outlet

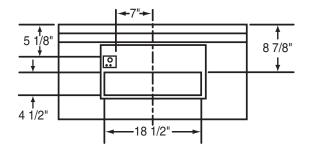
- Back View-



Model P12

Horizontal Outlet

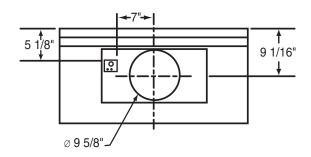
- Back View-



Model EB6

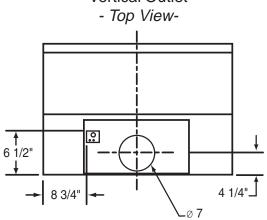
Horizontal Outlet

- Back View-



Model P6

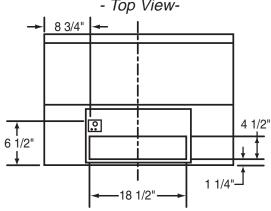
Vertical Outlet



Model P12

Vertical Outlet

- Top View-



Model EB9

Vertical Outlet

- Top View-

