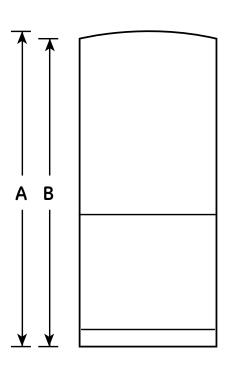
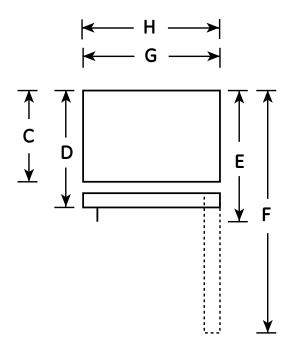
GBE20ETE

GE® ENERGY STAR® 20.3 Cu. Ft. Bottom-Freezer Refrigerator

Dimensions and Installation Information (in inches)

Overall Dimensions	Height to top of hinge (in.) A	66-1/2
	Height to top of case (in.) B	65-3/4
	Case depth without door (in.) C	28-1/4
	Case depth less door handle (in.) D	32-1/2
	Case depth with door handle (in.) E	34-5/8
	Depth with fresh food door open 90° (in.) F	59-3/4
	Width (in.) G	29-3/4
	Width with door open 90° inc. door handle (in.) \boldsymbol{H}	33-1/4
Air Clearances	Each side (in.)	1/8
	Top (in.)	1
	Back (in.)	2











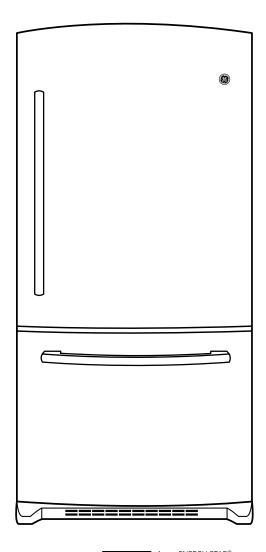


GBE20ETE

GE® ENERGY STAR® 20.3 Cu. Ft. Bottom-Freezer Refrigerator

Features and Benefits

- 30" wide
- Upfront electronic temperature controls Controls are located in an easy-to-reach position
- Clear drawers Transparent drawers make finding your favorite items quick and easy
- Snack drawer Conveniently stores favorite foods and allows for quick, easy access
- Adjustable glass shelves A variety of shelf configurations provide additional options for food storage
- Gallon door bins Deep bins handle large containers in the door for more fresh food space
- Model GBE20ETEWW White
- Model GBE20ETECC Bisque
- Model GBE20ETEBB Black





partner, GE has determined that this product meets the ENERGY STAR guidelines for energy efficiency.