

GENERAL

Highest quality sink formed of #18 (1.2mm) gauge, type 304 (18-8) nickel bearing stainless steel with **Perfect Drain**. Top mount.

DESIGN FEATURES

Bowl Depth: See Chart on next page.

Coved Corners: 1-3/4" (44mm) vertical and horizontal radius. Rim Height: 5/32"(4mm), or 3/8"(10mm)(LRS3322PD only) Finish: Exposed surfaces are hand polished to a Lustrous

Highlighted Satin finish.

Underside: Fully undercoated to dampen sound and reduce condensation. LR2521PD is fully protected by heavy duty

Sound Guard® undercoating.

Perfect Drain: Seamlessly welded stainless steel collar eliminates the gap between a traditional drain and the sink for a sanitary and gap free installation. Each sink shipped with one LKPD1 drain kit, or a garbage disposer can be installed on sink bowl for user convenience.

Patent Pending

OTHER

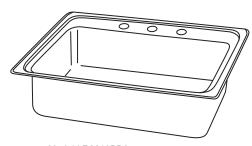
Drain opening: 3-3/8" (86mm)

Waste Fitting complies with ASME A112.18.2/CAN/CSA-B125.2

Sink complies with ASME A112.19.3/ CSA B45.4



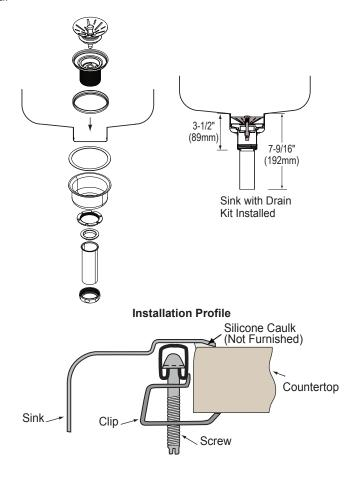
Sinks are listed by IAPMO® as meeting the applicable requirements of the Uniform Plumbing Code®, International Plumbing Code®, and National Plumbing Code of Canada.



Model LR2219PD3







In keeping with our policy of continuing product improvement, Elkay reserves the right to change product specifications without notice. Please visit elkay.com for the most current version of Elkay product specification sheets.

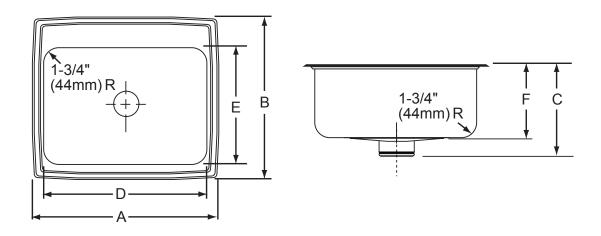
This specification describes an Elkay product with design, quality, and functional benefits to the user. When making a comparison of others producers offerings, be certain these featrues are not overlooked.



SINK DIMENSIONS*

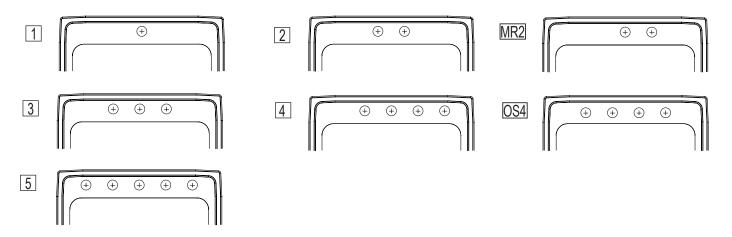
	Overall L W D			Inside Bowl			Cutout in Countertop [1 ¹ / ₂ " (38mm) Radius Corners]		No. of 1 ¹ / ₂ " (38mm) Dia. Faucet Holes	Minimum
Model Number	A	В	С	D	E	F	L	W	4" (102mm) Center	Cabinet Size
LR1722PD	17 (432mm)	22 (559mm)	9 ^{1/8} (232mm)	13 ¹ / ₂ (343mm)	16 (406mm)	7 ⁵ / ₈ (194mm)	16 ³ / ₈ (422mm)	21 ³ / ₈ (543mm)	1, 2, MR2, 3, or OS4	21 (533mm)
LR1919PD	19 ¹ / ₂ (495mm)	19 (483mm)	9 (229mm)	16 (406mm)	13 ¹ / ₂ (343mm)	7 ¹ / ₂ (190mm)	18 ⁷ / ₈ (479mm)	18 ³ / ₈ (467mm)	1, 2, MR2, 3, or OS4	24 (610mm)
LR2219PD	22 (559mm)	19 ¹ / ₂ (495mm)	9 ^{1/8} (232mm)	18 (457mm)	14 (356mm)	7 ⁵ / ₈ (194mm)	21 ³ / ₈ (543mm)	18 ⁷ / ₈ (479mm)	1, 2, MR2, 3, 4 or 5	27 (686mm)
LR2521PD	25 (635mm)	21 ¹ / ₄ (540mm)	9 ¹ / ₂ (241mm)	21 (533mm)	15 ³ / ₄ (400mm)	8 (203mm)	24 ³ / ₈ (619mm)	20 ⁵ / ₈ (524mm)	1, 2, MR2, 3, 4 or 5	30 (762mm)
LR3122PD	31 (787mm)	22 (559mm)	9 ^{1/8} (232mm)	28 (711mm)	16 (406mm)	7 ⁵ / ₈ (194mm)	30 ³ / ₈ (772mm)	21 ³ / ₈ (543mm)	1, 2, MR2, 3, 4 or 5	36 (914mm)
LRS3322PD	33 (838mm)	22 (559mm)	9 ^{1/8} (232mm)	28 (711mm)	16 (406mm)	7 ⁵ / ₈ (194mm)	32 ³ / ₈ (822mm)	21 ³ / ₈ (543mm)	1, 2, MR2, 3, 4 or 5	36 (914mm)

^{*}Length is left to right. Width is front to back.



Hole Drilling Configurations

1-1/2" (38mm) Diameter Faucet Holes on 4" (102mm) Centers



In keeping with our policy of continuing product improvement, Elkay reserves the right to change product specifications without notice. Please visit elkay.com for the most current version of Elkay product specification sheets.

This specification describes an Elkay product with design, quality, and functional benefits to the user. When making a comparison of others producers offerings, be certain these featrues are not overlooked.