

MARATEA_®

Features

- · Self-rimming
- KOHLER cast iron
- Without overflow
- 8" (20.3 cm) centers (-8), 4" (10.2 cm) centers (-4), or single-hole (-1)
- 22-5/8" (57.5 cm) x 17-1/4" (43.8 cm)

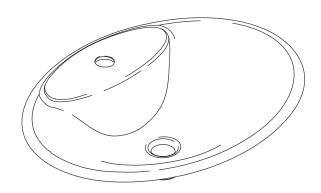
Codes/Standards Applicable

Specified model meets or exceeds the following:

- ADA
- ICC/ANSI A117.1
- CSA B651
- OBC
- ASME A112.19.1/CSA B45.2

SELF-RIMMING LAVATORY K-2831

ADA CSA B651 OBC



Colors/Finishes

- 0: White
- Other: Refer to Price Book for additional colors/finishes

Accessories

- CP: Polished Chrome
- Other: Refer to Price Book for additional colors/finishes

Specified Model

Model	Description	Colors/Fini	ishes
K-2831-1	Single-hole self-rimming lavatory	□ 0	☐ Other
K-2831-4	4" (10.2 cm) centers self-rimming lavatory	□ 0	☐ Other
K-2831-8	8" (20.3 cm) centers self-rimming lavatory	□ 0	□ Other

Recommended Accessories				
K-8998	P-Trap	□ CP		

Product Specification

The self-rimming lavatory shall be made of cast iron. Lavatory shall be 22-5/8" (57.5 cm) in length and 17-1/4" (43.8 cm) in width. Lavatory shall have 8" (20.3 cm) centers (-8), 4" (10.2 cm) centers (-4), or single-hole drilling (-1). Lavatory shall not include overflow. Lavatory shall be Kohler Model K-2831-______-____.

www.kohler.com

MARATEA_®

Technical Information

Fixture*:	
Basin area	21-3/16" (53.8 cm) x 11-5/16" (28.7 cm)
Water depth	4-1/2" (11.4 cm)
Drain hole	1-3/4" (4.4 cm) D.
* Approximate measurements for comparison only	

Approximate measurements for companson only.				i Oiliy.		
						ī

Holes	K-2831-8	K-2831-4	K-2831-1
Spout	1-3/16" (3 cm) D.	1-3/16" (3 cm) D.	1-3/8" (3.5 cm) D.
Faucet	1-3/8" (3.5 cm) D.	1-3/16" (3 cm) D.	

Included components:	
Cut-out template	1046628-7

Installation Notes

Install this product according to the installation guide.

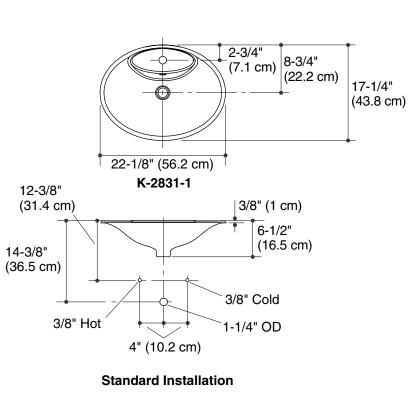
Product does not have an overflow.

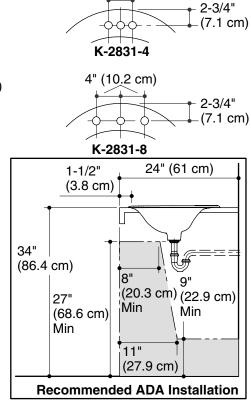
NOTICE: Countertop manufacturer or cutter **must** use the cut-out template provided with the product, or a current one provided by Kohler Co. (call 1-800-4-KOHLER). Kohler Co. is not responsible for cutout errors when the incorrect cut-out template is used.

Will comply with **ADA** when installed per Section 606 Lavatories of the Act.

Will comply with **CSA B651** when installed per Clause 4.3.3 of the standard.

Will comply with **OBC** when installed per Clause 3.8.3.11.





4" (10.2 cm)

Product Diagram

