

# **MARATEA**<sub>®</sub>

#### **Features**

- Drop-in
- KOHLER cast iron
- Without overflow
- 8" (203 mm) centers (-8), 4" (102 mm) centers (-4), or single-hole (-1)
- 22-5/8" (575 mm) x 17-1/4" (438 mm)

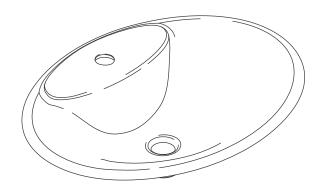
### **Codes/Standards Applicable**

Specified model meets or exceeds the following:

- ADA
- ICC/ANSI A117.1
- CSA B651
- OBC
- ASME A112.19.1/CSA B45.2

# DROP-IN BATHROOM SINK K-2831

ADA CSA B651 OBC



#### Colors/Finishes

- 0: White
- Other: Refer to Price Book for additional colors/finishes

#### **Accessories**

- CP: Polished Chrome
- Other: Refer to Price Book for additional colors/finishes

## **Specified Model**

Model	Description	Colors/Fini	shes	
K-2831-1	Single-hole drop-in bathroom sink	□ 0	☐ Other	
K-2831-4	4" (102 mm) centers drop-in bathroom sink	□ 0	☐ Other	
K-2831-8 8" (203 mm) centers drop-in bathroom sink		<b>0</b>	☐ Other	

Recommended Accessories		
K-8998	P-Trap	□ CP

# **Product Specification**

The drop-in bathroom sink shall be made of cast iron. Bathroom sink shall be 22-5/8" (575 mm) in length and 17-1/4" (438 mm) in width. Bathroom sink shall have 8" (203 mm) centers (-8), 4" (102 mm) centers (-4), or single-hole drilling (-1). Bathroom sink shall not include overflow. Bathroom sink shall be Kohler Model K-2831-\_\_\_\_\_-.

# **MARATEA**<sub>®</sub>

#### **Technical Information**

Fixture*:		
Basin area	21-3/16" (538 mm) x	
	11-5/16" (287 mm)	
Water depth	4-1/2" (114 mm)	
Drain hole	Ø 1-3/4" (44 mm)	
* Approximate measurements for comparison only.		

Holes	K-2831-8	K-2831-4	K-2831-1
Spout	Ø 1-3/8" (35 mm)	Ø 1-3/8" (35 mm)	Ø 1-3/8" (35 mm)
Faucet	Ø 1-3/8" (35 mm)	Ø 1-3/8" (35 mm)	

Included components:		
Cut-out template	1046628-7	

#### **Installation Notes**

Install this product according to the installation guide.

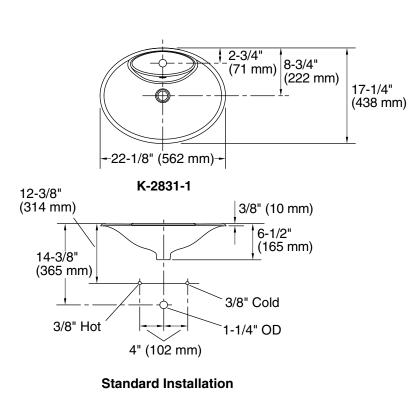
Product does not have an overflow.

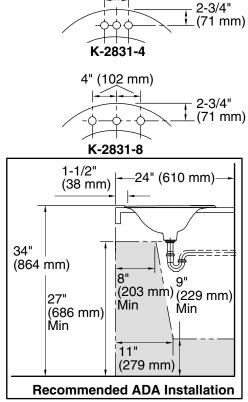
**NOTICE:** Countertop manufacturer or cutter **must** use the cut-out template provided with the product, or a current one provided by Kohler Co. (call 1-800-4KOHLER). Kohler Co. is not responsible for cutout errors when the incorrect cut-out template is used.

Will comply with **ADA** when installed per Section 606 Lavatories of the Act.

Will comply with **CSA B651** when installed per Clause 4.3.3 of the standard.

Will comply with OBC when installed per Clause 3.8.3.11.





4" (102 mm)

**Product Diagram** 

