

## SS-6060-1 Single Panel Bath Wall

# SWANSTONE SHOWER WALLS

WARRANTY

Limited Lifetime - Residential Limited 25-year - Commercial

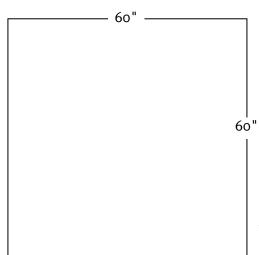
# Manufactured from Swanstone solid surface

(see page 2 for detailed information)

Recommended for high use traffic areas and commercial surfaces

## **FEATURES**

- Reinforced solid surface means color and texture run all the way through and cannot wear away
- Will not mold or mildew, no grout to clean
- · Ideal for remodeling, panels glue up over existing surface
- Coordinates with Swanstone Vanity Tops, Shower Floors and Decorative Panels
- Can be easily trimmed to fit any shower application
- · Widest range of sizes to fit most any project
- Heat resistant—walls can handle steamer units
- Compression molding means superior durability



SS-6060-1 60" deep x 60" wide (1524 mm x 1524 mm)

### **SPECIFICATIONS**

### SS-6060-1 Single Panel Bath Wall

Model	Part	Dimensions	Ship Wt. Lb.	Ship UPS	Carton Dims. In.	Cu. Ft.
SS-6060-1	SS0606001	60" W x 60" D	97	-	62 x 62 x 4	7.79
		(1524 mm x 1524 mm)				

Kit Includes: One flat wall panel and complete installation instructions. It may be necessary to combine cartons to accommodate desired installation area. No installation materials provided. Order two SS-72 installation kits per panel. Packaging: Each kit is packed in an individual carton.

### **ACCESSORIES**

See pages 81-82 for complete listing of all wall accessories.

## STANDARDS AND RATINGS

Class 1A fire rating National Sanitation Foundation-NSF Splash Zone, -NSF Food Zone American Society for Testing and Materials National Electrical Manufacturers Association

For a complete list of tests and results see the Technical Data Sheet - page 129.

## SUPPORT DOCUMENTS

Installation instructions available on line at www.swanstone.com

## **COLORS** (See pg. 139 for color sample.)

- White (010)
- Bone (037)
- Bisque (018)
- Almond Galaxy (046)
- Arctic Granite (035)
- Barley (091)
- Bermuda Sand (040)
- Gray Granite (042)
- Green Pasture (095)
- Sierra (094)
- Tahiti Blue (056)
- Tahiti Desert (050)
- Tahiti Evergreen (057)
- Tahiti Gray (053)
- Tahiti Ivory (059)

- Tahiti Matrix (058)

  - Tahiti Rose (052)
  - Tahiti Sand (051)
  - Tahiti Terra (055)
  - Tahiti White (011)
  - Cornflower (063)
  - Ironweed (061)
  - Night Sky (012)
  - Purple Sage (064)
  - Wild Indigo (022)
  - Winter Wheat (060) • Indian Grass (071)

  - Pebble (072)
  - Seafoam (074)

# MAINTENANCE AND **CLEANING INFORMATION**



## Single Panel Shower Walls

# SWANSTONE SHOWER WALLS

WARRANTY

Limited Lifetime – Residential Limited 25-year - Commercial

# Manufactured from Swanstone solid surface

(see page 2 for detailed information)

Recommended for high use traffic areas and commercial surfaces

### **FEATURES**

- · Reinforced solid surface means color and texture run all the way through and cannot
- Will not mold or mildew, no grout to clean
- · Ideal for remodeling, panels glue up over existing surface
- Coordinates with Swanstone Vanity Tops, Shower Floors and Decorative Panels
- Can be easily trimmed to fit any shower application
- · Widest range of sizes to fit most any project
- · Heat resistant-walls can handle steamer
- Compression molding means superior durability

## Single Panel Shower Walls

36" wide x 72" high (914 mm x 1829 mm) 60" wide x 72" high (1524 mm x 1829 mm) 36" wide x 96" high (914 mm x 2438 mm) 48" wide x 96" high (1219 mm x 2438 mm)

### **SPECIFICATIONS**

#### Single Panel Shower Walls

Model	Part	Dimensions	Ship Wt. Lb.	Ship UPS	Carton Dims. In.	Cu. Ft.
SS-3672-1	SS0367201	36" W x 72" H	53	-	74 X 45 X 4	7.71
SS-6072-1	SS0607201	60" W x 72" H	105	-	74 x 62 x 4	9.29
SS-3696-1	SS0369601	36" W x 96" H	84	-	98 x 38 x 4	8.62
SS-4896-1	SS0489601	48" W x 96" H	133	-	98 x 56 x 4	12.70

Kit Includes: One flat wall panel and complete installation instructions. It may be necessary to combine cartons to accommodate desired installation area. No installation materials provided. Order one SS-72 installation kit per panel, except for 48" panel, which needs two kits per panel.

Packaging: Each kit is packed in an individual carton.

### **ACCESSORIES**

See pages 81-82 for complete listing of all wall accessories.

#### STANDARDS AND RATINGS

Class 1A fire rating

National Sanitation Foundation-NSF Splash Zone, -NSF Food Zone American Society for Testing and Materials

National Electrical Manufacturers Association

For a complete list of tests and results see the Technical Data Sheet – page 129.

## SUPPORT DOCUMENTS

Installation instructions available on line at www.swanstone.com

## **COLORS** (See pg. 139 for color sample.)

- White (010)
- Bone (037)
- Bisque (018)
- Almond Galaxy (046)
- Arctic Granite (035)
- Barley (091)
- Bermuda Sand (040)
- Gray Granite (042)
- Green Pasture (095)
- Sierra (094)
- Tahiti Blue (056)
- Tahiti Desert (050)
- Tahiti Evergreen (057)
- Tahiti Gray (053) • Tahiti Ivory (059)

- Tahiti Matrix (058)
- Tahiti Rose (052)
- Tahiti Sand (051)
- Tahiti Terra (055)
- Tahiti White (011)
- Cornflower (063)
- Ironweed (061)
- Night Sky (012)
- Purple Sage (064)
- Wild Indigo (022)
- Winter Wheat (060)
- Indian Grass (071)
- Pebble (072)
- Seafoam (074)

# MAINTENANCE AND CLEANING INFORMATION



### **Double Panel Shower Walls**

## SWANSTONE SHOWER WALLS

WARRANTY

Limited Lifetime - Residential Limited 25-year - Commercial

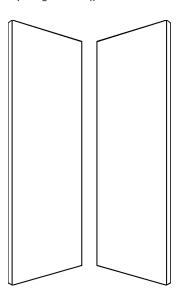
# Manufactured from Swanstone solid surface

(see page 2 for detailed information)

Recommended for high use traffic areas and commercial surfaces

## **FEATURES**

- Reinforced solid surface means color and texture run all the way through and cannot wear away
- · Will not mold or mildew, no grout to clean
- Ideal for remodeling, panels glue up over existing surface
- Coordinates with Swanstone Vanity Tops, Shower Floors and Decorative Panels
- Can be easily trimmed to fit any shower application
- · Widest range of sizes to fit most any project
- Heat resistant—walls can handle steamer units
- Compression molding means superior durability



#### **Double Panel Shower Walls**

36" wide x 72" high (914 mm x 1829 mm) 36" wide x 96" high (914 mm x 2438 mm) 48" wide x 96" high (1219 mm x 2438 mm)

### **SPECIFICATIONS**

#### **Double Panel Shower Walls**

Model	Part	Dimensions	Ship Wt. Lb.	Ship UPS	Carton Dims. In.	Cu. Ft.
SS-3672-2	SS0367202	36" W x 72" H	91	_	74 X 45 X 4	7.71
SS-3696-2	SS0369602	36" W x 96" H	131	_	98 x 45 x 4	10.21
SS-4896-2	SS0489602	48" W x 96" H	175	-	98 x 56 x 4	12.70

Kit Includes: Two flat wall panels and complete installation instructions. It may be necessary to combine cartons to accommodate desired installation area. No installation materials provided. Order one SS-72 installation kit per panel, except for 48" panel, which needs two kits per panel.

Packaging: Each kit is packed in an individual carton.

#### ACCESSORIES

See pages 81-82 for complete listing of all wall accessories.

# STANDARDS AND RATINGS

Class 1A fire rating

National Sanitation Foundation-NSF Splash Zone, -NSF Food Zone American Society for Testing and Materials

National Electrical Manufacturers Association

For a complete list of tests and results see the Technical Data Sheet - page 129.

# SUPPORT DOCUMENTS

Installation instructions available on line at www.swanstone.com

## **COLORS** (See pg. 139 for color sample.)

- White (010)
- Bone (037)
- Bisque (018)
- Almond Galaxy (046)
- Arctic Granite (035)
- Barley (091)
- Bermuda Sand (040)
- Gray Granite (042)
- Green Pasture (095)
- Sierra (094)
- Tahiti Blue (056)
- Tahiti Desert (050)
- Tahiti Evergreen (057)
- Tahiti Gray (053)
- Tahiti Ivory (059)

- - Tahiti Matrix (058) • Tahiti Rose (052)

  - Tahiti Sand (051) • Tahiti Terra (055)
  - Tahiti White (011)
  - Cornflower (063)
  - Ironweed (061)
  - Night Sky (012)
  - Purple Sage (064)
  - Wild Indigo (022)
  - Winter Wheat (060) • Indian Grass (071)
  - Pebble (072)
  - Seafoam (074)

# MAINTENANCE AND **CLEANING INFORMATION**



## SS-3672-3 Triple Panel Shower Walls

# SWANSTONE SHOWER WALLS

WARRANTY

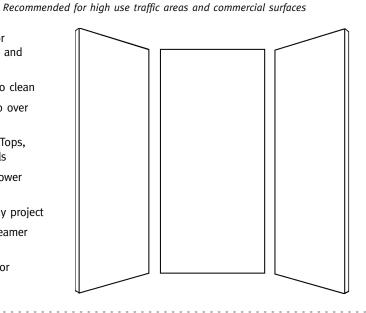
Limited Lifetime - Residential Limited 25-year - Commercial

# Manufactured from Swanstone solid surface

(see page 2 for detailed information)

## **FEATURES**

- · Reinforced solid surface means color and texture run all the way through and cannot wear away
- Will not mold or mildew, no grout to clean
- · Ideal for remodeling, panels glue up over existing surface
- Coordinates with Swanstone Vanity Tops, Shower Floors and Decorative Panels
- Can be easily trimmed to fit any shower application
- · Widest range of sizes to fit most any project
- · Heat resistant-walls can handle steamer
- Compression molding means superior durability



SS-3672-3 36" wide x 72" high (914 mm x 1829 mm)

• Tahiti Matrix (058)

• Tahiti Rose (052)

• Tahiti Sand (051)

Tahiti Terra (055)

• Tahiti White (011)

• Cornflower (063)

• Ironweed (061)

• Night Sky (012)

• Purple Sage (064)

• Wild Indigo (022)

• Winter Wheat (060)

• Indian Grass (071)

### **SPECIFICATIONS**

## SS-3672-3 Triple Panel Shower Walls

Model	Part	Dimensions	Ship Wt. Lb.	Ship UPS	Carton Dims. In.	Cu. Ft.
SS-3672-3	SS0367203	36" W x 72" H	132	-	74 X 45 X 4	7.71

Kit Includes: Three flat wall panels and complete installation instructions. It may be necessary to combine cartons to accommodate desired installation area. No installation materials provided. Order one SS-72 installation kit per panel. Packaging: Each kit is packed in an individual carton.

### ACCESSORIES

See pages 81-82 for complete listing of all wall accessories.

### STANDARDS AND RATINGS

Class 1A fire rating National Sanitation Foundation-NSF Splash Zone, -NSF Food Zone American Society for Testing and Materials National Electrical Manufacturers Association

For a complete list of tests and results see the Technical Data Sheet – page 129.

## SUPPORT DOCUMENTS

Installation instructions available on line at www.swanstone.com

# COLORS (See pg. 139 for color sample.)

- White (010)
- Bone (037)
- Bisque (018)
- Almond Galaxy (046)
- Arctic Granite (035)
- Barley (091)
- Bermuda Sand (040)
- Gray Granite (042)

- Sierra (094)
- Tahiti Blue (056)

- - Pebble (072)
- Tahiti Ivory (059)

- Green Pasture (095)

- Tahiti Desert (050)
- Tahiti Evergreen (057)
- Tahiti Gray (053)
- Seafoam (074)

# MAINTENANCE AND **CLEANING INFORMATION**