30" Induction Slide-in Range

800 Series - Stainless Steel HII8055U





HII8055U Stainless Steel

The full-depth induction slide-in range allows fast & efficient cooking and has an oven that provides even baking on three racks.

Features & Benefits

Innovative induction technology offers fast, precise & efficient cooking.

Induction cooktop offers faster cooking results than gas or electric.

The warming drawer keeps your meals warm and ready to serve.

SpeedBoost® boils water 2x as fast as conventional electric ranges.

Genuine European convection for even baking results on multiple racks.

General Properties			
Cooking modes	Bake, Variable Broil (hi & low), Roast, Warm, Proof Dough, Convection Bake, Convection Broil, Convection Roast, Multi-Rack Genuine European Convection, Convection Conversion, Pizza, Temperature Probe, Fast Preheat, Sabbath		
Cleaning type		Self clean	
Interior light		1	
Kitchen timer		Yes	
Drawer type		Warming drawer	
Oven Performance			
Bake / broil element watts (W)		2,400 / 3,800 W	
Convection element watts (W)		2,000 W	
Element Performance			
Total cooktop elements		4	
Power of front left element watts (W)		2,200 W (3,300 w/ boost)	
Power of back left element watts (W)		1,400 W (1,800 w/ boost)	
Power of back right element watts (W)		2,400 W (3,600 w/ boost)	
Power of front right element watts (W)		1,400 W (1,800 w/ boost)	
Element Siz	е		
Dimension of front left heating element		9"	
Dimension of back left heating element		6"	
Dimension of back right heating element		11"	
Dimension of front right heating element		6"	

Technical Details		
Watts (W)	11,700 / 14,000 W	
Circuit breaker (A)	40 A	
Volts (V); Frequency (Hz)	208 V / 240 V; 60 Hz	
Plug type	N/A	
Energy source	Electric	
Dimensions & Weight		
Overall appliance dimensions (HxWxD)(in.)	35 1/2"-37" x 31 1/2" x 28 7/8"	
Required cutout size (HxWxD)(in.)	35 1/2"-37" x 30" x 25"	
Adjustable range height (in.)	1 1/2"	
Oven cavity size (cu. ft.)	4.6	
Overall oven interior dimensions (HxWxD)(in.)	17 13/16" x 24 1/8" x 18"	
Usable oven interior dimensions (HxWxD)(in.)	12 5/16" x 23 1/4" x 15 1/4"	
Net weight (lbs)	248 lbs	
Accessories-Included		

Use and care manual, installation guide, temperature probe, 3 standard racks

Accessories—Optional





For help and assistance with Bosch accessories please visit: www.bosch-eshop.com/eshop/bosch/us or call 1-800-944-2904 Mon-Fri 5am to 6pm PST Sat 6am to 3pm PST

Notes: All height, width and depth dimensions are shown in inches. BSH reserves the absolute and unrestricted right to change product materials and specifications, at any time, without notice. Consult the product's installation instructions for final dimensional data and other details prior to making cutout. Applicable product warranty can be found in accompanying product literature or you may contact your account manager for further details.

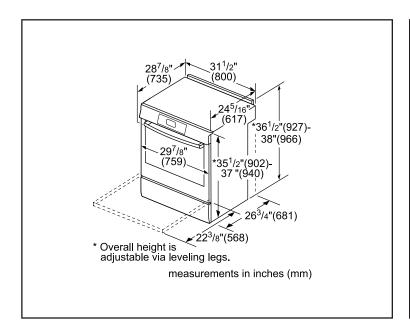
Warranties: Bosch warrants that the Product is free from defects in materials and workmanship for a period of three hundred and sixty-five (365) days from the date of purchase. The foregoing timeline begins to run upon the date of purchase, and shall not be stalled, tolled, extended, or suspended, for any reason whatsoever. This Product is also warranted to be free from cosmetic defects in material and workmanship (such as scratches of stainless steel, paint/porcelain blemishes, chip, dents, or other damage) to the finish of the Product, for a period of thirty (30) days from the date of purchase or closing date for new construction. This cosmetic warranty excludes slight color variations due to inherent differences in painted and porcelain parts, as well as differences caused by kitchen lighting, product location, or other similar factors. This cosmetic warranty specifically excludes any display, floor, "As Is", or "B" stock appliances.

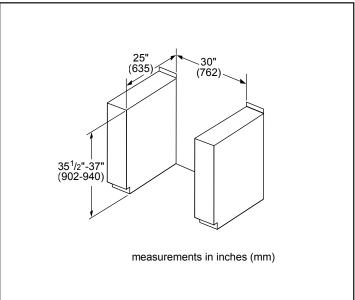
30" Induction Slide-in Range

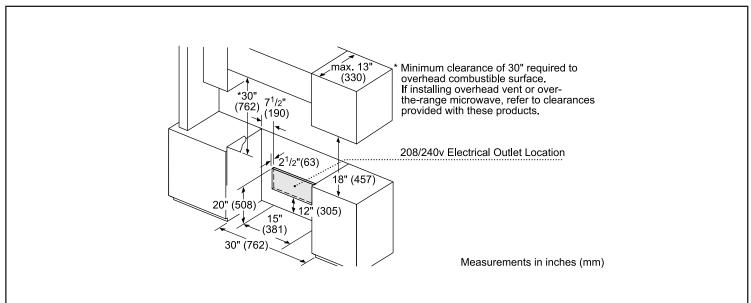
800 Series - Stainless Steel HII8055U



Installation Details







For help and assistance with Bosch accessories please visit: www.bosch-eshop.com/eshop/bosch/us or call 1-800-944-2904 Mon-Fri 5am to 6pm PST Sat 6am to 3pm PST

Notes: All height, width and depth dimensions are shown in inches. BSH reserves the absolute and unrestricted right to change product materials and specifications, at any time, without notice. Consult the product's installation instructions for final dimensional data and other details prior to making cutout. Applicable product warranty can be found in accompanying product literature or you may contact your account manager for further details.

Warranties: Bosch warrants that the Product is free from defects in materials and workmanship for a period of three hundred and sixty-five (365) days from the date of purchase. The foregoing timeline begins to run upon the date of purchase, and shall not be stalled, tolled, extended, or suspended, for any reason whatsoever. This Product is also warranted to be free from cosmetic defects in material and workmanship (such as scratches of stainless steel, paint/porcelain blemishes, chip, dents, or other damage) to the finish of the Product, for a period of thirty (30) days from the date of purchase or closing date for new construction. This cosmetic warranty excludes slight color variations due to inherent differences in painted and porcelain parts, as well as differences caused by kitchen lighting, product location, or other similar factors. This cosmetic warranty specifically excludes any display, floor, "As Is", or "B" stock appliances.