

MERCER III

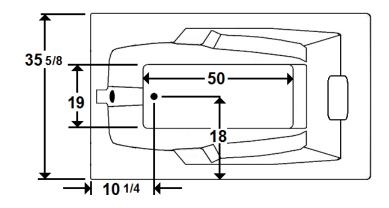
72" x 36" Drop-In Acrylic Whirlpool Model Number
3672MW064
Drop-In Whirlpool in White

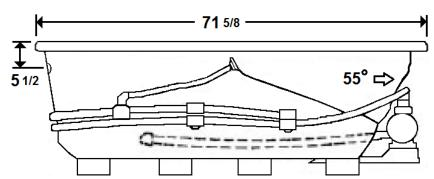
Features

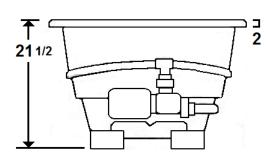
- Color-matched jet trim & Pillow included
- 10 Self draining, adjustable hydrotherapy jets
- 3-Speed control for the 13 Amp pump
- · Constructed of high-gloss durable acrylic
- Pre-leveled base for easy installation
- Radiant Heat & Inline Heater available
- Mood lights & Music system available
- Silent Pump upgrade available
- Can be installed as an undermount
- Made in the USA



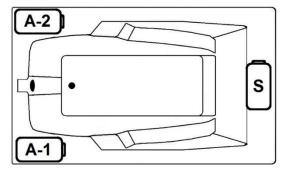
All dimensions are +/- 1/2" and subject to change without notice Confirm specifications before installation







Standard (S) Pump Location and Alternate (A-1 & A-2) Pump locations.



Technical Information

• Cut-Out Dimensions: 69 5/8" x 33 5/8"

• Weight: 145 lbs.

• Water Depth to Overflow: 15"

• Water Operating Level: 51 gal.

• Water Capacity: 71 gal.

• Sump Dimension: 50" x 19"

Electrical Requirements.

Standard Pump: 13 Amps

• (Optional) LM300 Heater: 12 Amps

(Optional) LM320 Silent Pump: 11 Amps

(Optional) LM509 Back Massage: 5 Amps

Dedicated GFCI's required for each option



MERCER III

3672MW064 Drop-In Whirlpool in White

AVAILABLE OPTIONS & UPGRADES

For current pricing, pictures, and descriptions of the Laurel Mountain options listed below, go to www.lowes.com. Enter the model number of the option into the search bar at the top right of the page next to the magnifying glass. For additional information, visit www.laurelmountainbath.com or call Laurel Mountain customer service at 800-930-0050.

Therapeutic

HEATERS (select one)

LM300 Inline Heater

LM320 Whisper Flow Silent Pump & Heater

LM302 Warm Comfort Radiant Heat *can be ordered w/ the Inline Heater or Silent Pump

BACK MASSAGE SYSTEMS *not compatible with the Radiant Heat

LM505 Chrome LM506 Brushed Nickel LM507 Bronze LM509 White LM510 Biscuit

OTHER THERAPIES (select one)

LM522 Chromatherapy Mood Light

LM525 Wav Music. Vibe. Lights

<u>Accessories</u>

| WHIRLPOOL TRIM KITS | CABLE OPERATED DRAINS | 8" GRAB BARS |
|----------------------|------------------------------|---------------------|
| LM101 Chrome | LM200 Chrome | LM230 White |
| LM102 Brushed Nickel | LM201 Brushed Nickel | LM231 Biscuit |
| LM103 Bronze | LM202 Bronze | |
| | LM210 White | LM335 Ozonator |
| | LM211 Biscuit | (Sanitizing System) |

Design / Construction

| LM540 Tile Flange (RH) | LM542 Plastic Flange | LM555 Skirt (RH drain) |
|------------------------|----------------------|------------------------|
| LM541 Tile Flange (LH) | LM545 A-1 Pump Loc | LM556 Skirt (LH drain) |
| | LM546 A-2 Pump Loc | |

INSTALLATION

Install this unit according to the Owner's Manual. The Owner's manual can be found at www.laurelmountainbath.com. Select "Resources" at the top of the homepage, then click on "Literature and Manuals". Scroll down the page to the Owner's Manual section then click on the "Whirlpool, Air Bath, Combo Bath" document.

Laurel Mountain Customer Service: 1-800-930-0050 Email: sales@lmbath.com