

# **LEAH** 70" x 42" Drop-In Acrylic Whirlpool

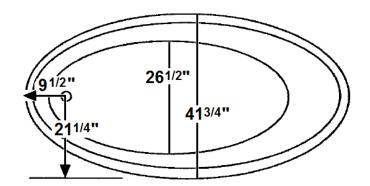



### Features

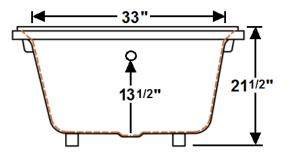
- Color-matched jet trim & Pillow included
- 10 Self draining, adjustable hydrotherapy jets
- 3-Speed control for the 13 Amp pump
- Constructed of high-gloss durable acrylic
- Pre-leveled base for easy installation
- Radiant Heat & Inline Heater available
- Mood lights & Music system available
- Silent Pump upgrade available
- Made in the USA

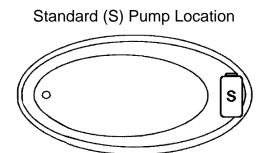


#### \*All dimensions are +/- 1/2" and subject to change without notice\* Confirm specifications before installation









## **Technical Information**

- Weight: 115 lbs.
- Water Depth to Overflow: 13 1/2"
- Operating Capacity: 47 gal.
- Water Capacity: 65 gal.
- Sump Dimension: 48" x 29"

# **Electrical Requirements.**

- Standard Pump: 13 Amps
- (Optional) LM300 Heater: 12 Amps
- (Optional) LM320 Silent Pump: 11 Amps
- (Optional) LM509 Back Massage: 5 Amps
- Dedicated GFCI's required for each option

Laurel Mountain Whirlpools Customer Service: 1-800-930-0050



# **AVAILABLE OPTIONS & UPGRADES**

For current pricing, pictures, and descriptions of the Laurel Mountain options listed below, go to <u>www.lowes.com</u>. Enter the model number of the option into the search bar at the top right of the page next to the magnifying glass. For additional information, visit <u>www.laurelmountainbath.com</u> or call Laurel Mountain customer service at 800-930-0050.

## **Therapeutic**

HEATERS (select one)

LM300 Inline Heater

LM320 Whisper Flow Silent Pump & Heater

LM302 Warm Comfort Radiant Heat \*can be ordered w/ the Inline Heater or Silent Pump

**BACK MASSAGE SYSTEMS** \*not compatible with the Radiant Heat LM505 Chrome LM506 Brushed Nickel LM507 Bronze LM509 White LM510 Biscuit

OTHER THERAPIES (select one)

LM522 Chromatherapy Mood Light

LM525 Wāv Music. Vibe. Lights

### **Accessories**

WHIRLPOOL TRIM KITS	CABLE OPERATED DRAINS	LM335 Ozonator
LM101 Chrome	LM200 Chrome	(Sanitizing System)
LM102 Brushed Nickel	LM201 Brushed Nickel	
LM103 Bronze	LM202 Bronze	
	LM210 White	
	LM211 Biscuit	

# INSTALLATION

Install this unit according to the Owner's Manual. The Owner's manual can be found at <u>www.laurelmountainbath.com</u>. Select "Resources" at the top of the homepage, then click on "Literature and Manuals". Scroll down the page to the Owner's Manual section then click on the "Whirlpool, Air Bath, Combo Bath" document.