DV36J4000GW

Samsung Front-Load Gas Dryer

7.3 cu. ft. Capacity DOE

Features

- 9 Preset Drying Cycles
- 4 Options
- 4 Temperature Settings
- 3-Way Venting
- Reversible See-Through Door

Convenience

- Child Lock
- Lint Filter Indicator





9 Drying Cycles



4 Options

Available Color:



Signature Features

9 DRYING CYCLES

Multiple cycles for better drying include:
 Normal Heavy Duty Permanent Press
 Delicates Sanitize Time Dry
 Air Fluff Quick Dry Wrinkle Release

7.3 CU. FT. CAPACITY

• With 7.3 cu. ft. capacity, you can dry more laundry in less time.

SANITIZE CYCLE

- Sanitize your clothes.
- Eliminate germs and bacteria while you dry.



DV36J4000GW

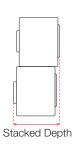
Samsung Front-Load Gas Dryer

Installing Options









Installing Your Dryer

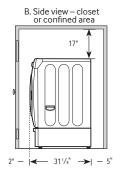
1. Alcove or closet installation

MINIMUM CLEARANCES FOR CLOSET AND ALCOVE INSTALLATIONS:

Sides -1" Rear $-5^7/8$ " Top -17" Closet Front -2"

If the washer and dryer are installed together, the closet front must have at least a 72" unobstructed air opening. Your washer alone does not require a specific air opening.





Required Dimensions for Installation with Stacking Kit

7.3 cu. ft. Capacity DOE

3-Way Venting

9 Preset Dry Cycles:

Normal, Heavy Duty, Permanent Press, Delicates, Sanitize, Time Dry, Air Fluff, Quick Dry, Wrinkle Release

4 Options:

Wrinkle Prevent, Adjust Time, Sound, Child Lock

4 Temperature Settings:

High, Medium, Low, Extra Low

4 Dry Levels:

Very Dry, More Dry, Normal Dry, Damp Dry

2 Signal Level Settings:

On/Off

Warranty

One (1) Year All Parts and Labor Two (2) Years Control Board

Product Dimensions & Weight (WxHxD)

Dimensions: 27" x 383/8" x 311/8"

Weight: 119 lbs

Shipping Dimensions & Weight (WxHxD)

Dimensions: $29^{3}/_{8}$ " x $40^{7}/_{8}$ " x $32^{7}/_{8}$ "

Weight: 126 lbs

Gas	Model#	UPC Code
White	DV36J4000GW	887276069081

Electric

White

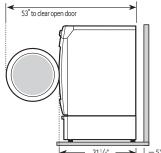
White DV36J4000EW 887276069074

Matching Washer

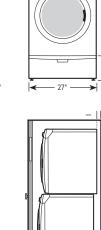
WF36J4000AW 887276068848

Dimensions

2. With optional pedestal base or stacking kit



Required Dimensions for Installation with Pedestal

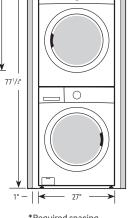


383/8"

531/4"

- 5

— 31¹/8" → | - 8"**



*Required spacing.

**External exhaust elbow requires additional space.

