Samsung 28 cu. ft. Capacity 4-Door Flex™ Refrigerator with FlexZone™



Available Colors



Fingerprint Resistant Stainless Steel (shown)



Fingerprint Resistant Black Stainless Steel

Signature Features

FlexZone™

- Flexible, bottom-right door changes to a fridge or freezer, maximizing fresh food storage space.
- Four customizable fridge temperature settings: Cool at 41°F, Chilled at 30°F, Soft Freeze at 23°F, and Frozen at -8°F 5°F.

Large Capacity

• Our 28 cu. ft. large-capacity Flex™ Refrigerator has enough room to fit up to 28 bags of groceries.¹

Triple Cooling

 Premium cooling system provides precise temperature control in all three zones using three evaporators.²



FlexZone™



Triple Cooling System

Features

- FlexZone™
- Large Capacity 28 cu. ft.
- Triple Cooling System
- Ice Master Ice Maker in the Refrigerator
- Surface LED Lighting
- Fingerprint-Proof Coating
- ENERGY STAR®-Compliant
- Stainless-Look Display
- Stainless Steel Accents on Interior Shelving and Door Bins
- Tempered Glass Spill-Proof Shelves

• EZ Slide-Out Shelves in Freezer and FlexZone™

- Flip-Up Shelf
- Gallon Door Bins

Convenience

- Door Alarm
- Water Filter Indicator

Rating



ENERGY STAR®-rated: 780 kWh/yr

¹ Grocery comparison based on each cubic foot of usable space equaling one paper bag.

² Among consumer-grade freestanding refrigerators.

RF28K9070SR

SAMSUNG

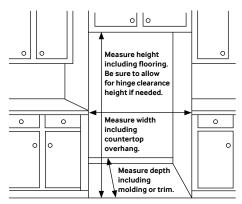
Samsung 28 cu. ft. Capacity 4-Door Flex™ Refrigerator with FlexZone™

Installation Specifications

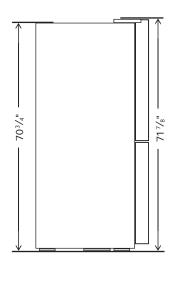
- 1. Measure the height, width and depth of the opening, making sure to include baseboards, molding tile, countertop overhang, etc. Check to be sure there is enough room to open the door (consider walls, islands or other obstacles when measuring).
- 2. Refer to illustration below to determine dimensions.
- 3. Allow 2.5" of clearance on hinge side of refrigerator when installing next to a wall where handle may make contact.
- 4. Allow 1" minimum clearance at rear for proper air circulation and water/electrical connections. Allow a 3/8" minimum clearance at sides and top for ease of installation.
- 5. Ensure each door and entryway in the home is wide enough for the refrigerator to be moved through easily.

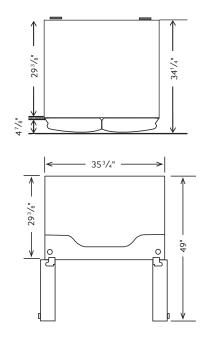
For optimal usage and to be able to open refrigerator doors completely, do not install next to a wall.

Please note: The following dimension and cutout information is for planning purposes only. For complete installation details, consult manual packed with product, or download manual online at samsung.com.



Dimensions





Total Capacity: 28.1 cu. ft.

Refrigerator: 16.6 cu. ft.

- Premium External Filtered Water and Ice Dispenser (Crushed or Cubed Ice)
- Ice Master Ice Maker
- 2 Clear Crispers
- Gallon Door Bins
- 5 Tempered Glass Spill-Proof Shelves
 - 1 Slide-In
 - -1 Flip-Up
 - 3 Fixed
- Surface LED Lighting

FlexZone™: 5.75 cu. ft.

- 1 EZ Slide-Out Shelf
- 2 Drawers
- 4 Temperature Zones:
 - 41°F
 - 30°F
 - 23°F
 - $--8^{\circ}F-5^{\circ}F$
- Surface LED Lighting

Freezer: 5.75 cu. ft.

- 1 EZ Slide-Out Shelf
- 2 Freezer Drawers
- High-Efficiency LED Lighting

Warranty

One (1) Year Parts and Labor on Refrigerator

Five (5) Years Parts and Labor on

Sealed Refrigeration System Only*

Ten (10) Years Parts and Five (5) Years

Labor on Digital Inverter Compressor

*Compressor, evaporator, condenser, drier and connecting tubing.

Product Dimensions & Weight

Dimensions (WxHxD with hinges, handles and doors): $35^{3}/_{4}$ " x $71^{7}/_{8}$ " x $34^{1}/_{4}$ "

Dimensions (WxHxD without hinges and door):

 $35^{3}/_{4}$ " x $70^{3}/_{4}$ " x $29^{3}/_{8}$ "

Dimensions (WxHxD with hinge and door, no handle):

 $35^{3}/_{4}$ " x $71^{7}/_{8}$ " x $34^{1}/_{4}$ "

Weight: 337.38 lbs.

Shipping Dimensions & Weight (WxHxD)

Dimensions: $38^{5}/_{16}$ " x 78" x $36^{1}/_{4}$ "

Weight: 361.5 lbs.

Color	Model #	UPC Code
Fingerprint Resistant Stainless Steel	RF28K9070SR	887276134758
Fingerprint Resistant		
Black Stainless Steel	RF28K9070SG	887276127385