SAMSUNG

Samsung 22 cu. ft. Capacity Counter-Depth, 4-Door Flex™ Refrigerator with Family Hub™



Available Colors



Fingerprint Resistant Stainless Steel (shown)



Fingerprint Resistant Black Stainless Steel

Signature Features

Food

- Use your voice to add items to your shopping lists.
- See inside from anywhere with 3 built-in cameras.

Family

- Sync calendars for all family activities and events.
- Remotely share photos, notes and memos.

Fun

• Stream music, mirror your Samsung TV or Samsung phone directly on your Family Hub™ screen.

Connect

• Simplify your life through the SmartThings app by controlling smart devices and appliances: set lights, adjust the thermostat or monitor your baby's room.



Family Hub™



FlexZone™

Features

- Profile Base Communication Apps
- S-Voice Integrated Voice-Activated Features
- One Family Hub™ Experience Integrated Mobile App
- FlexZone[™]
- Triple and Metal Cooling
- Large Capacity 22 cu. ft.
- External Filtered Water and Ice Dispenser
- Ice Master Ice Maker in the Refrigerator
- High-Efficiency LED Lighting
- Wine Rack
- Fingerprint-Proof Coating
- ENERGY STAR® Compliant
- EZ Slide-Out Shelves in Freezer and FlexZone™
- Counter-Depth

Convenience

- Tempered Glass Spill-Proof Shelves
- Gallon Door Bins
- Flip-Up Shelf
- Door Alarm
- Water Filter Indicator

Rating



ENERGY STAR®-rated: 709 kWh/yr

RF22M9581SR

SAMSUNG

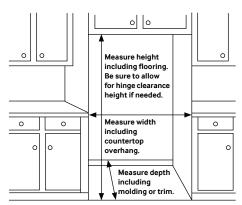
Samsung 22 cu. ft. Capacity Counter-Depth, 4-Door Flex™ Refrigerator with Family Hub™

Installation Specifications

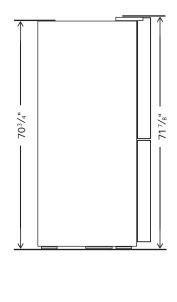
- 1. Measure the height, width and depth of the opening, making sure to include baseboards, molding tile, countertop overhang, etc. Check to be sure there is enough room to open the door (consider walls, islands or other obstacles when measuring).
- 2. Refer to illustration below to determine dimensions.
- 3. Allow 2.5" of clearance on hinge side of refrigerator when installing next to a wall where handle may make contact.
- 4. Allow 1" minimum clearance at rear for proper air circulation and water/electrical connections. Allow a 3/8" minimum clearance at sides and top for ease of installation.
- 5. Ensure each door and entryway in the home is wide enough for the refrigerator to be moved through easily.

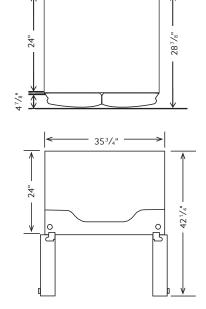
For optimal usage and to be able to open refrigerator doors completely, do not install next to a wall.

Please note: The following dimension and cutout information is for planning purposes only. For complete installation details, consult manual packed with product, or download manual online at samsung.com.



Dimensions





Total Capacity: 22 cu. ft. Refrigerator: 13.2 cu. ft.

- Premium External Filtered Water and Ice Dispenser (Crushed or Cubed Ice)
- Ice Master Ice Maker
- 2 Humidity-Controlled Crispers
- Gallon Door Bins
- 5 Tempered Glass Spill-Proof Shelves
 - 1 Slide-In
 - -1Flip-Up
 - 3 Fixed
- Wine Rack
- High-Efficiency LED Lighting

FlexZone™: 4.4 cu. ft.

- 1 EZ Slide-Out Shelf
- 2 Drawers
- 5 Temperature Zones:
 - 41°F
 - 35°F
 - 30°F
 - 23°F
 - -8°F 5°F
- High-Efficiency LED Lighting

Freezer: 4.4 cu. ft.

- 1 EZ Slide-Out Shelf
- 2 Freezer Drawers
- High-Efficiency LED Lighting

Warranty

One (1) Year Parts and Labor on Refrigerator

Five (5) Years Parts and Labor on

Sealed Refrigeration System Only*

Ten (10) Years Parts and Five (5) Years

Labor on Digital Inverter Compressor

*Compressor, evaporator, condenser, drier and connecting tubing.

Product Dimensions & Weight

Dimensions (WxHxD with hinges, handles and doors): $35^{3}/_{4}$ " x $71^{7}/_{8}$ " x $28^{7}/_{8}$ "

Dimensions (WxHxD without hinges and door):

35³/₄" x 70³/₄" x 24"

Dimensions (WxHxD with hinge and door, no handle):

 $35^{3}/_{4}$ " x $71^{7}/_{8}$ " x $28^{7}/_{8}$ "

Weight: 350.5 lbs.

Shipping Dimensions & Weight (WxHxD)

Dimensions: $38^{5}/_{16}$ " x 78" x $31^{5}/_{16}$ "

Weight: 374.7 lbs.

Color	Model #	UPC Code
Fingerprint Resistant		
Stainless Steel	RF22M9581SR	887276197999
Fingerprint Resistant		
Black Stainless Steel	RF22M9581SG	887276197982