# **WF45N5300AF**

## SAMSUNG

# Samsung Front-Load Washer

## 4.5 cu. ft. Capacity DOE



## **Signature Features**

#### VRT Plus™ Technology

• Reduces vibration 40% more than standard VRT™ for quiet washing.¹¹Based on Owens Corning sounds power testing.

#### **Smart Care**

• Smart Care interacts with your washer and dryer to perform an immediate diagnosis and offer quick solutions.

#### 4.5 cu. ft. Capacity

• Fewer washes, less time in the laundry room, and more time for you.

## **Available Colors**



Merlot (shown)



Black Stainless Steel



White



VRT Plus™ Technology



Smart Care

#### **Features**

- VRT Plus™ Technology
- Smart Care
- 4.5 cu. ft. Capacity
- Self Clean+
- Diamond Drum Design
- 1300 RPM Maximum Spin Speed
- Direct Drive Motor
- 8 Preset Wash Cycles
- 9 Wash Options
- Ice Blue LED Display
- Chrome Door
- 24-Hour Delay Start

#### Convenience

- Child Lock
- Door Lock
- Dispenser Trays: Main Wash, Softener, Bleach

## **Rating**



ENERGY STAR®-rated CEE Tier 2

IMEF = 3.00 IWF = 2.90 80 kWh/yr

# **WF45N5300AF**

# **SAMSUNG**

# Samsung Front-Load Washer

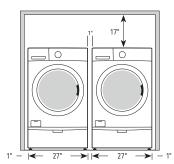
## 4.5 cu. ft. Capacity DOE

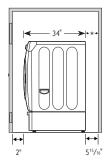
# **Installation Specifications**

If the washer and dryer are installed together or the dryer alone, the closet front must have two unobstructed air openings for a combined minimum total area of 72-inch<sup>2</sup> (see stacked build below). Your washer alone does not require a specific air opening.

#### 1. Alcove or closet installation

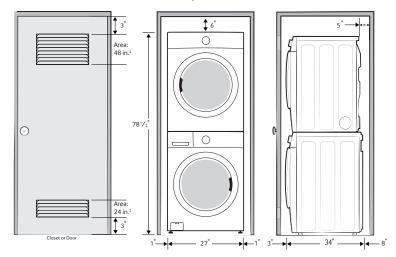
Minimum Clearance for Closet and Alcove Installations:





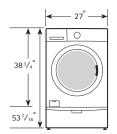
\*Required spacing (External exhaust elbow may require additional space.)

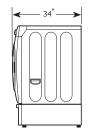
### 2. With stacked washer and dryer

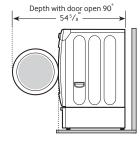


### **Dimensions**

Required Dimensions for Installation with Pedestal:







#### 8 Preset Wash Cycles:

Normal, Heavy Duty, Permanent Press, Bedding, Delicates, Quick Wash, Active Wear, Rinse and Spin

#### 9 Options:

Self Clean+, Delay End, My Cycle, Extra Rinse, Extra Spin, Sound Off, Spin Only, Child Lock, Smart Care

#### 4 Temperature Settings:

Hot, Warm, Cool, Cold

#### 4 Spin Settings:

High, Medium, Low, No Spin

#### 3 Soil Settings:

Heavy, Normal, Light

#### **Dispenser Trays:**

Main Wash, Softener, Bleach

#### Warranty

One (1) Year Parts and Labor Three (3) Years Stainless Steel Drum (Part Only) Ten (10) Years Direct Drive Motor (Part Only)

#### Product Dimensions & Weight (WxHxD)

Dimensions:  $27'' \times 38^{3}/_{4}'' \times 34''$ 

Weight: 218 lbs

#### Shipping Dimensions & Weight (WxHxD)

Dimensions:  $29^{7}/_{16}$ " x  $41^{5}/_{8}$ " x  $35^{1}/_{4}$ "

Weight: 225 lbs

Color	Model #	UPC Code
Merlot	WF45N5300AF	887276250946
Black Stainless Steel	WF45N5300AV	887276252421
White	WF45N5300AW	887276250953

#### Matching Electric Dryer

Merlot	DVE45N5300F	887276256153
Black Stainless Steel	DVE45N5300V	887276256160
White	DVE45N5300W	887276256177

#### **Matching Gas Dryer**

Merlot	DVG45N5300F	887276256184
Black Stainless Steel	DVG45N5300V	887276256191
White	DVG45N5300W	887276256207