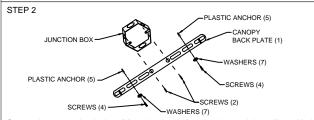
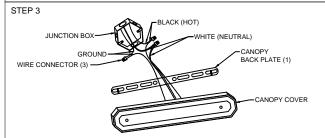


STEP 1

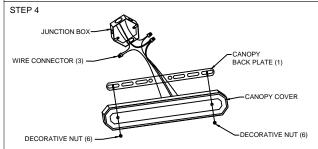
Please turn off the power at the breaker box. Test that the power is off at the ceiling junction box with a circuit tester and read these instructions before electrical installation, changing the bulb or cleaning the lamp. The electric installation must be performed by a licensed electrician. It is highly recommended to have 2 people aid in the installation.



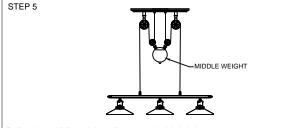
Secure the canopy back plate (1) to the electric junction box and the ceiling with the screws (2 and 4), washers (7) and plastic anchors (5) provided.



Connect the hot wire from main wire to the hot wire from power supply. Connect the neutral wire from the main wire to the neutral wire from power supply. Fix the ground wire from fitting to ground wire(grounding) from power supply.



Install the recommended bulbs in the sockets and then install the canopy (shade/cover) of the decorative fixture to the mounting hanger, using the supplied screws or decorative nuts (6).



Pull on the middle weight until your desired height is met.

STEP 6

Turn your power back on at the breaker box. Then check if the product turns on.

IMPORTANT SAFETY INSTRUCTIONS

When installing or using the lighting system, basic safety precautions should always be followed including the following:

It is highly recommended this installation should only be performed by a licensed electrician.
Read all instructions.

3. Before turning the power back on, make sure that the light system is clear of all material which could cause a direct short and check all electrical connections to make sure they are right.

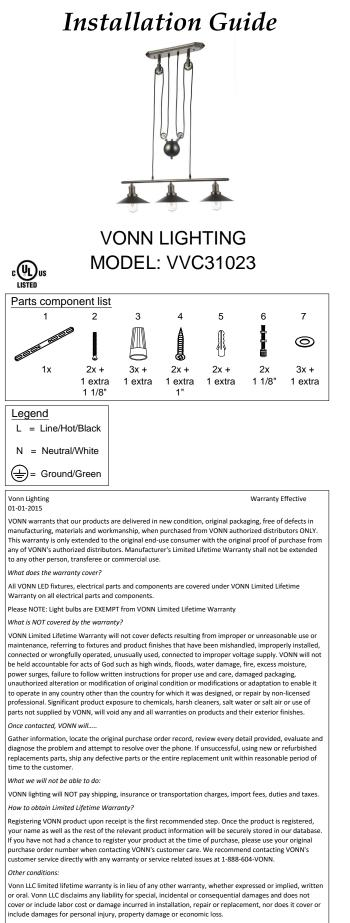
4. Caution - hot surface. Keep away from curtains and other combustible materials.

5. Lighted lamp is hot!

6. Turn off power and allow to cool before replacing bulb.7. Lamp gets hot quickly! Only use a switch or plug when turning on.

8. Do not touch hot lamp lens.

9. Do not touch lamp at any time. Use a soft cloth. Oil from skin may damage lamp.



State to state laws vary and may not allow the exclusion or limitation of incidental or consequential damages, where some limitations or exclusions may not apply to you. This warranty gives you specific legal rights, and you may also offer rights that vary state to state.