

Quoizel, Inc. 6 Corporate Parkway Goose Creek, SC 29445

Customer Service Phone 631.273.2700 Fax 631.231.7102 www.quoizel.com

## Assembly Instruction Sheet #IS-REM5004C For Style REM5004C

**Tools Required:** Flathead screwdriver, Phillips screwdriver, pliers, wire cutters, wire strippers, electrical tape, safety glasses.

Bulb Recommended: (4) Medium Base 75W Maximum Estimated Assembly Time: 20-30 minutes

**Preparation:** Identify and inspect all parts before beginning installation. Check package content list and diagrams below to be sure all parts are present. If any parts are missing or damaged, do not attempt to assemble, install, or operate the fixture. Contact customer service for replacement parts.



## Warnings and Cautions

Turn off electricity at circuit breaker or main fuse box before installation. Consult a licensed electrician if in doubt.

These instructions are provided for your safety. It is very important you read them completely before installing the fixture. We strongly recommend that a licensed, professional electrician perform the installation.

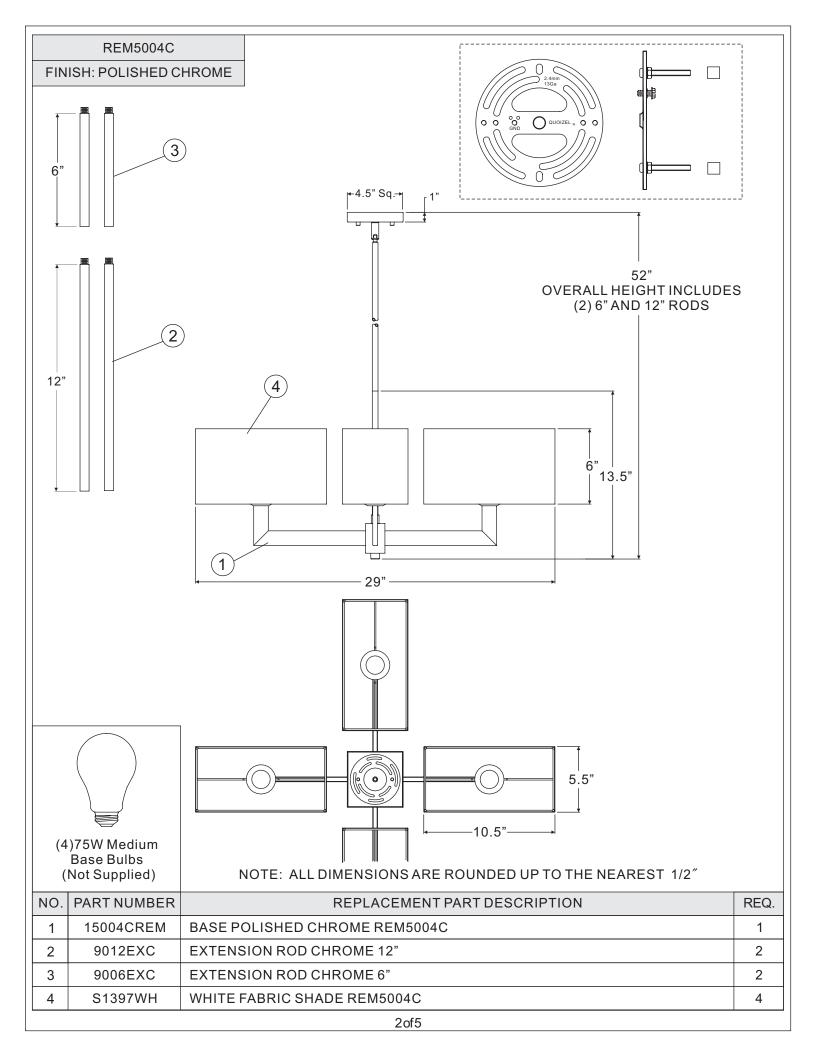
Disconnect fixture from power source before replacing bulbs. Make sure bulbs are given sufficient time to cool before removal. Do not subject glass parts to any shock while in operation or shattering may result.

	Package Contents		
Part	Description	Quantity	
А	Crossbar	1 pc.	
В	Mounting Screw	2 pcs.	в
С	Lock Washer	2 pcs.	
D	Hex Nut	2 pcs.	
Е	Mounting Ball	2 pcs.	C C
F	Ceiling Canopy	1 pc.	D 🖓
G	6" Rod	2 pcs.	К
Н	12" Rod	2 pcs.	E
I	Socket Assembly	1 pc.	
J	Socket Collar	4 pcs.	F
К	Shade	4 pcs.	
L	10" Rod	1 pc.	
G			
Thank you for purchasing a Quoizel product. Need assistance with parts or assembly? Call Quoizel customer service at 1-631-273-2700 or visit us on-line at www.quoizel.com			

© 2012 Quoizel Inc.

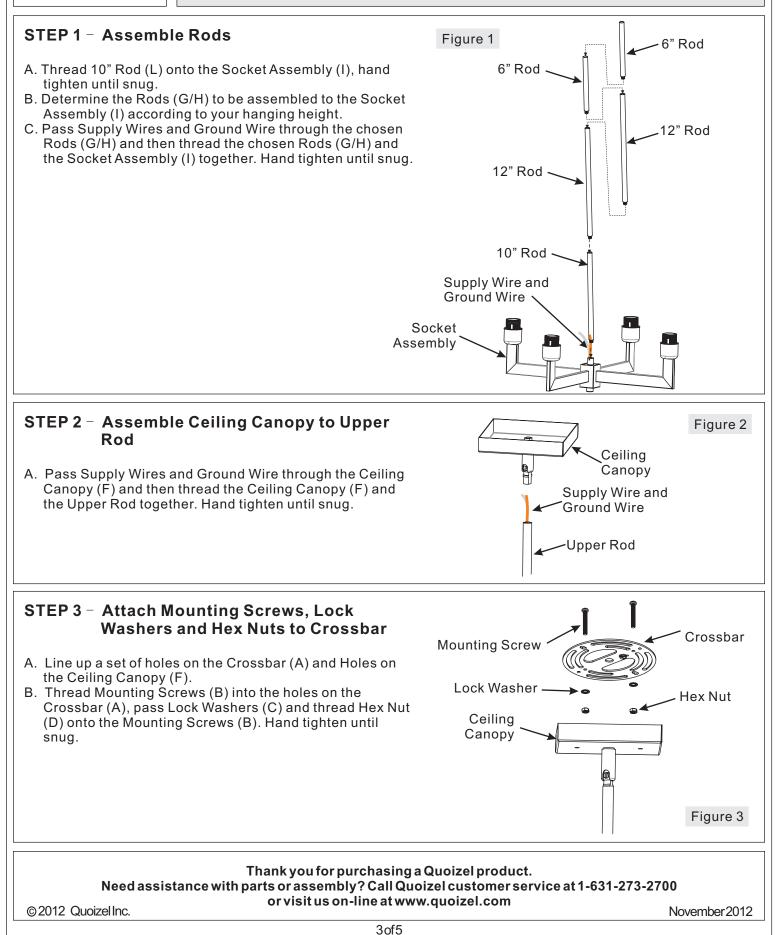
1 of 5

November 2012



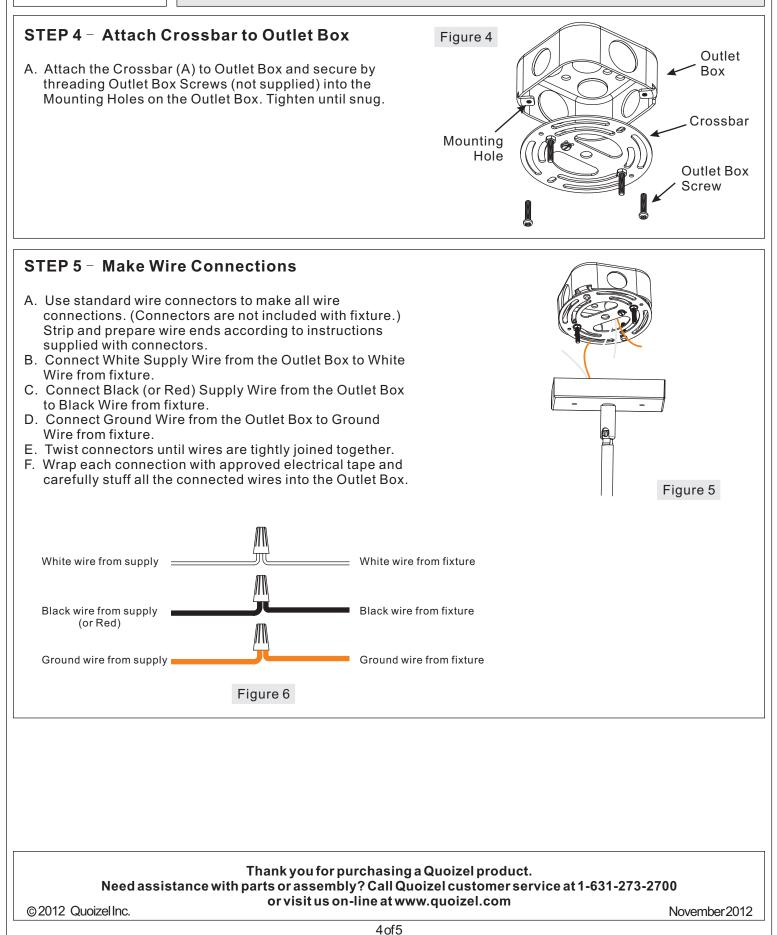


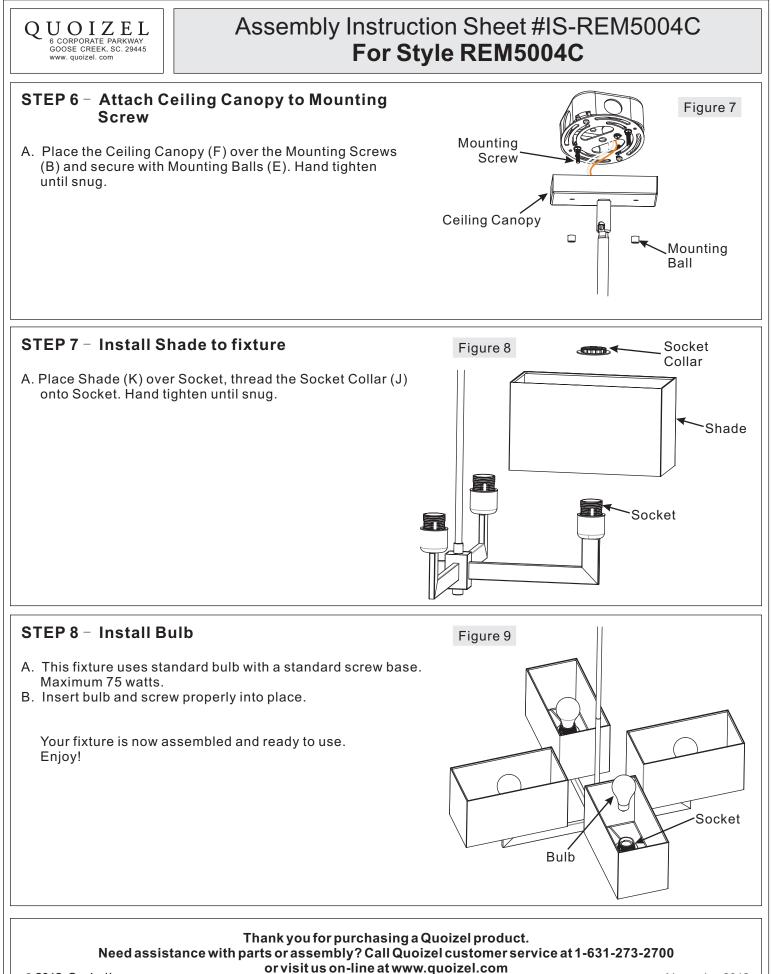
## Assembly Instruction Sheet #IS-REM5004C For Style REM5004C





## Assembly Instruction Sheet #IS-REM5004C For Style REM5004C





© 2012 Quoizel Inc.

5of5

November 2012