

SPECIFICATIONS

Available Colors & Finish

• Antique Copper (AC)

Brushed Nickel (BN)

• Oil Rub Bronze (RB)

 Satin Black (BS) • Polished Brass (PBV) Polished Nickel (PNV)

Trim Kits:

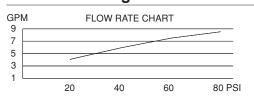
Chrome

SINGLE HANDLE PRESSURE BALANCE TUB & SHOWER FAUCET

Description

- Single handle w/8" sunflower showerhead
- · Cast slip-fit spout
- Diverter on valve (Tub & Shower only)
- · Back to back installation capabilities

Flow & Valving



Standards

- ASME A112.18.1
- CSA B125
- ASSE 1016
- Energy policy act of 1992
- Listed IAPMO/UPC
- ADA Accessibility Guidelines for Buildings and Facilities - 4.27.4 Controls and Mechanisms &

الح

D502057 (shown) **OPULENCE™**

With Diverter & Stops: D502057 (Tub/Shower)

With Stops: D502657 (Shower only)

D500657T (Tub trim w/valve escutcheon)

(for use w/pressure balance valves)

D502057T (Tub/Shower trim)

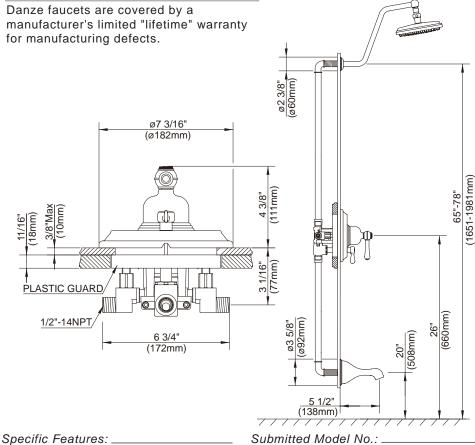
D502657T (Shower only trim)

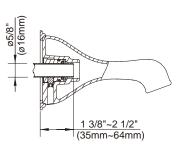
D500457T (Valve only escutcheon trim w/diverter) D510457T (Valve only escutcheon trim w/o diverter)

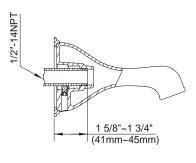
Special Packaging

- · This product also available with valve packaged separate from trim.
- Tub & Shower and Valve Only Escutcheon w/Diverter Trim Kit - use w/valve: D113000BT (w/diverter & stops)
- Shower Only & Tub & Valve Only Escutcheon w/o Diverter Trim Kit - use w/valve: D112000BT (w/stops) or D115000BT (w/o stops)
- Pressure Balance Valves are combination 1/2" copper sweat, 1/2" NPT threaded connectors for all ports.

Warranty







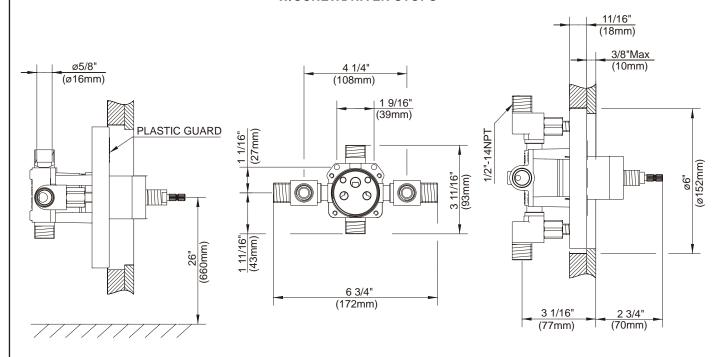


SPECIFICATIONS

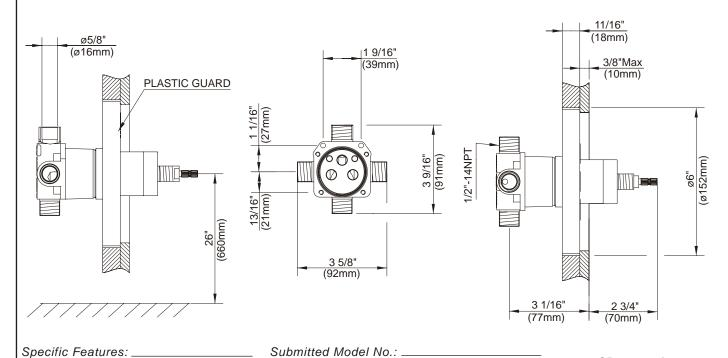
SINGLE HANDLE PRESSURE BALANCE TUB & SHOWER VALVES

Critical Dimensions: Rough-in valve D112000BT (w/stops) & D115000BT (w/o stops)

W/SCREWDRIVER STOPS



W/DIVERTER & STOPS



Danze, Inc., 2500 Internationale Parkway, Woodridge, IL 60517, USA WWW.DANZE.COM

SD502057/09-07.02