PROFESSIONAL.

# Freestanding Range



#### **Signature Features**



**Pro-Select® Controls** Precise control at your fingertips.



**Continuous Grates** Continuous Grates make it easy to move heavy pots and pans between burners without lifting.



Heavy-Duty Grates and Professional-Style Knobs



**Even Baking Technology** Our latest technology ensures even baking every time.



#### 36" Gas

#### **Product Dimensions**

Height (Max.)	47-3/4"
Width	36″
Depth (Including Handle)	28-1/2"

#### More Easy-To-Use Features

Auto Oven Shut-Off As an extra safety measure, the oven will automatically shut off after 12 hours.

Low Simmer Burner Perfect for delicate foods and sauces.

Rapid Clean For a quick, light oven cleaning.

**One-Touch Self Clean** Start the self-cleaning cycle with just the touch of a button.

#### Fits-More<sup>™</sup> Cooktop

The Fits-More™ cooktop features five burners so you can cook more at once.

Sabbath Mode (Star-K<sup>®</sup> Certified)

Available in:

Stainless (S)

Burners	BTU
Right Front	12,000
Right Rear	5,000
Left Front	14,500
Left Rear	9,500
Center Extra Zone	16,000

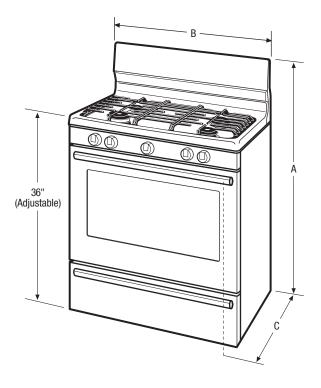
#### PROFESSIONAL.

## Freestanding Range

FPGF3685L S 36" Gas

Features	
Oven Control/Timing System	Pro-Select* Controls
Surface Type	Black Ceramic Glass
Sealed Gas Burners	Yes
Grates	Continuous Cast Iron w/Black Matte Finish
Window	Large
Exterior Door Finish	Real Stainless Steel
Handle Design	Stainless Steel
Exterior Finish (Side Panels)	Black
Convection System	
Oven Cleaning System	Self Clean
Drawer Functionality	Storage
Oven Controls	
Bake/Broil	Yes/Low and High
Effortless™ Convection Conversion	
Convection Bake/Broil/Roast	
Quick Bake Convection	
PowerPlus* Preheat	
My Favorite	
Chicken Nugget Button	
Pizza Button	
Keep Warm	
Add-a-Minute	
Delay Bake	
Self Clean	2, 3 Hours
Rapid Clean Option	Yes
Delay Clean	Yes
Kitchen Timer/Timed Cook Option	Yes
Auto Oven Shutoff	12 Hours
Lower Drawer Control	
Cooktop Features	
Right Front Burner (BTU)	12,000
Right Rear Burner (BTU)	5,000
Left Front Burner (BTU)	14,500
Left Rear Burner (BTU)	9,500
Center Extra Zone Burner (BTU)	16,000
Oven Features	
Capacity (Cu. Ft.)	3.7
Oven Light	1
Rack Configuration	2 Heavy Duty
Baking System	Even Baking Technology
Broiling System	Vari-Broil™ Hi/Lo
Bake Burner/Broil Burner (BTU)	16,000/12,500
Drawer Racks	
Certifications	
Sabbath Mode (Star-K* Cert.)	Yes
Specifications	
Oven Interior (H x W x D)	15" x 23" x 18-1/2"
Power Supply Connection Location	Middle Bottom Rear
Gas Supply Connection Location	Right Bottom Rear
LP Gas Conversion Kit	Included
Voltage Rating	120V/60Hz/15A
Conn. Load (kW Rating) @ 120 Volts <sup>1</sup>	4.2
Amps @ 120 Volts	5
Amps @ 120 Volts	

<sup>1</sup>For use on adequately wired 120V, dedicated circuit having 2-wire service with a separate ground wire. Appliance must be grounded for safe operation.



NOTE: For planning purposes only. Always consult local and national electric and gas codes. Refer to Product Installation Guide for detailed installation instructions on the web at frigidaire.com.



Product Dimensions Cutout Dimension

Product Dimensions		Cutout Dimensions	
A-Height (Max.)	47-3/4"	Height (Standard)	36″
B-Width	36″	Width (Min.)	36-1/4
C-Depth (Including Handle)	28-1/2″	Depth (Min.)	24″
Depth with Door Open 90 $^\circ$	44-1/2"		

Accessories information available on the web at **frigidaire.com** 

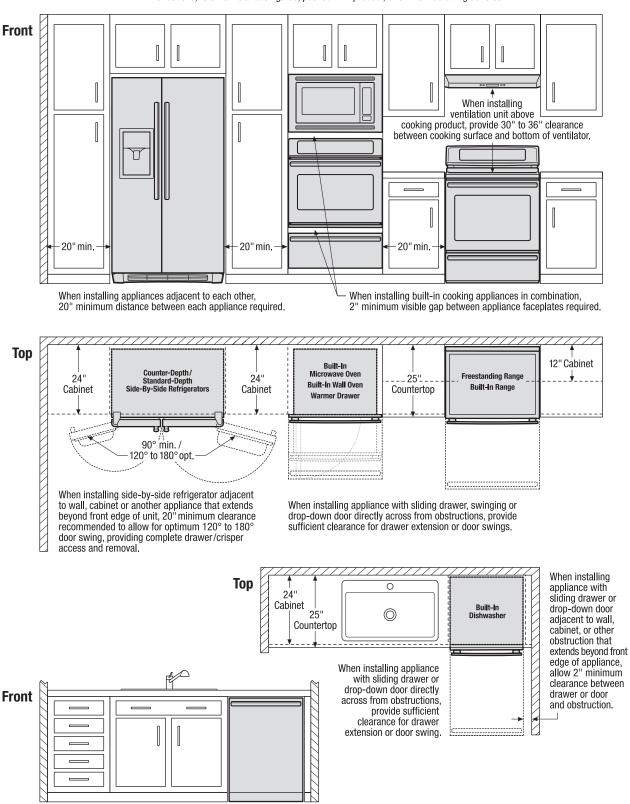
FRIGID∆IRE

USA • 10200 David Taylor Drive • Charlotte, NC 28262 • 1-800-FRIGIDAIRE • frigidaire.com CANADA • 5855 Terry Fox Way • Mississauga, ON L5V 3E4 • 1-800-265-8352 • frigidaire.ca FPGF3685L 12/10

© 2010 Electrolux Home Products, Inc.

## General Installation Guidelines

with Side-by-Side Refrigerator

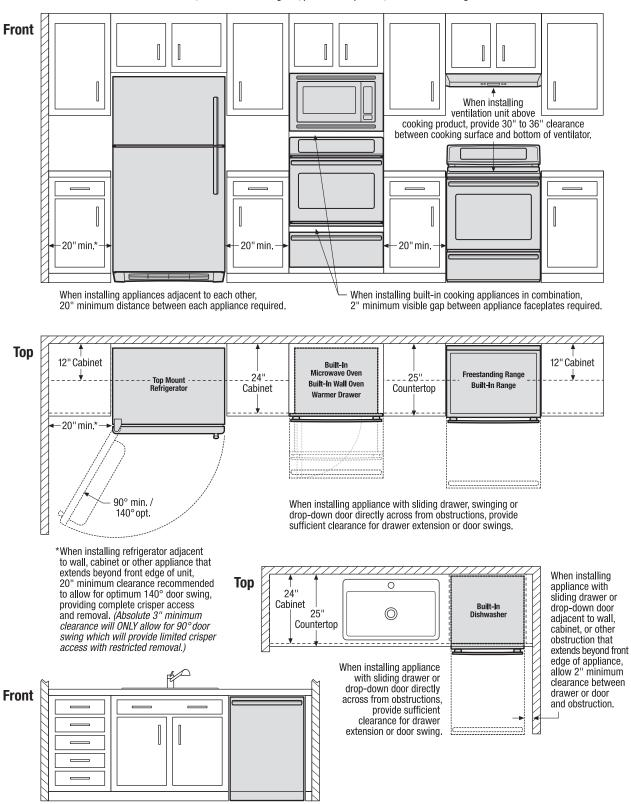


Use these dimensions and clearance instructions for planning purposes only. For detailed installation instructions, refer to installation guide, packed with product, or on the web at frigidaire.com.

#### **FRIGIDAIRE**

USA • 10200 David Taylor Drive • Charlotte, NC 28262 • 1-800-FRIGIDAIRE • frigidaire.com CANADA • 5855 Terry Fox Way • Mississauga, ON L5V 3E4 • 1-800-265-8352 • frigidaire.ca

## General Installation Guidelines



Use these dimensions and clearance instructions for planning purposes only. For detailed installation instructions, refer to installation guide, packed with product, or on the web at frigidaire.com.

#### FRIGIDAIRE

USA • 10200 David Taylor Drive • Charlotte, NC 28262 • 1-800-FRIGIDAIRE • frigidaire.com CANADA • 5855 Terry Fox Way • Mississauga, ON L5V 3E4 • 1-800-265-8352 • frigidaire.ca