

## **BASE CABINET DIMENSIONS**


42" W x 21.5" D x 34.5" H



## **FEATURES**

- · Solid wood frame & plywood panels
- · Dovetail drawers and joints
- Soft closing doors & drawers

## **HARDWARE FINISHES\***



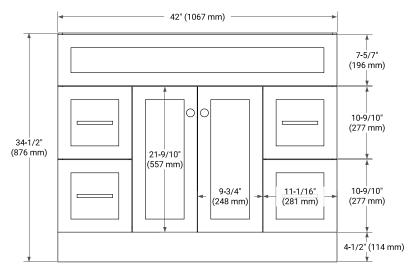
Hardware comes preinstalled with the illustrated option.

Other finishes are available on our online store if you prefer a different one.

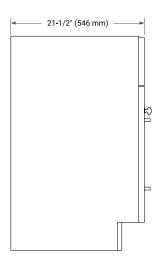
# **AVAILABLE COLORS**



### **FRONT VIEW**



### SIDE VIEW



### **PLAN VIEW**

