Anthem™



Three-outlet thermostatic valve control panel K-26347-9

Features

- Trim plate includes temperature control knob with integrated adjustable high-temperature limit stop and shower outlet on/ off buttons
- When pressed once, shower outlet turns on and button pops out, becoming a knob for water flow adjustment.
- When pressed back in, water turns off and outlet button aligns with control plate surface; flow setting remains intact.
- High-temperature limit setting for added safety.
- Low-profile design with easy-to-clean water-resistant casing.
- Requires three-port thermostatic valve with integral volume control (sold separately).
- Handles up to 8 gpm (30.3 lpm) flow capacity (rate may vary by installation).



Mounts on finished wall surface.



Codes/Standards

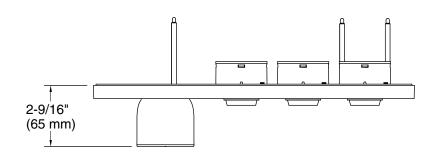
ASME A112.18.1/CSA B125.1

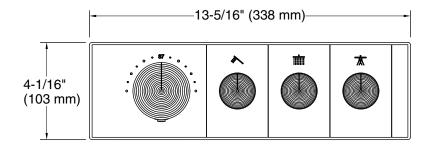
KOHLER® One-Year Limited Warranty

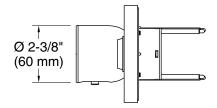
See website for detailed warranty information.











Technical Information

All product dimensions are nominal.