FRIGIDAIRE

Freestanding Ranges

LFEF3054T D/F





Signature Features

Quick Boil

Get meals on the table faster with our 3,000W element — water boils faster than the traditional setting.

Keep Warm Zone

Keep food warm until everything — and everyone — is ready.

Steam Clean

A 20-minute light oven cleaning that's chemical-free, odor-free, and fast.

Extra-Large Element

With our extra-large 12" element, you have more flexibility to fit larger pots and pans.

30" Electric

Product Dimensions

 Height (Max.)
 46-5/8"

 Width
 29-7/8"

 Depth (Including Handle)
 28-13/32"

More Easy-To-Use Features

SpaceWise® Expandable Element Flexible elements expand to meet your cooking needs — big or small.

Extra-Large Window

Check on the status of your dish without having to open the oven door.

Ready-Select® Controls

Easily control your cooking temperature with our easy-to-use controls.

Store-More™ Storage Drawer

With the Store-More™ Storage Drawer, you will have extra space to store your cookware.

Large Capacity

Our large capacity oven gives you room to cook more dishes at once.

Auto Shut-Off

As an extra safety measure, the oven will automatically shut off after 12 hours.

Available in:



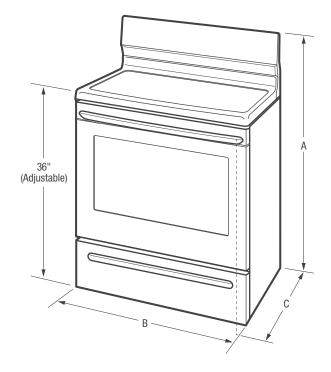


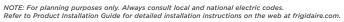


Elements	Size	Watts
Right Front	12"	2,700
Right Rear	6"	1,200
Left Front	6"/9" Expandable	1,400/ 3,000
Left Rear	6"	1,200
Center	Keep Warm Zone	100

LFEF3054T D/F **30" Electric**

Features		
Oven Control/Timing System	Ready-Select® Controls	
Surface Type	Black Ceramic Glass	
Window	Extra-Large	
Exterior Door Finish	EasyCare™ Stainless Steel (D/S)	
Handle Design	EasyCare™ Stainless Steel (D/S)	
Exterior Finish (Side Panels)	Black	
Convection System		
Oven Cleaning System	Steam Clean	
Drawer Functionality	Storage	
Oven Controls		
Bake	Yes	
Broil	Variable	
Add-a-Minute		
Delay Bake	Yes	
Self-Clean	Steam Clean	
Quick Clean Option		
Delay Clean		
Kitchen Timer	Yes	
Timed Cook Option	Yes	
Auto Oven Shut-Off	12 Hours	
Cooktop Features		
Right Front Element (Watts)	12" - 2,700	
Right Rear Element (Watts)	6" - 1,200	
Left Front Element (Watts)	SpaceWise* Expandable 6"/9" - 1,400/3,000	
Left Rear Element (Watts)	6" - 1,200	
Center Element (Watts)	100	
Hot Surface Indicator Light	Yes	
Element "On" Indicator Light	Yes	
Coil Cooktop/Drip Bowls		
Oven Features		
Capacity (Cu.Ft.)	5.4	
Oven Light	1	
Hidden Bake Element		
Rack Configuration	2 Standard	
Baking System	Even Baking Technology	
Broiling System	Vari-Broil™ Hi/Lo	
Bake Element/Broil Element (Watts)	3,500/3,900	
Specifications		
Oven Interior (H x W x D)	19-3/4" x 24-3/8" x 19-1/8"	
Power Supply Connection Location	Middle Bottom Rear	
Voltage Rating	240V/208V/60Hz	
Connected Load (kW Rating) @ 240/208 Volts	11.5/8.5	
Minimum Circuit Required (Amps)	40	







Product Dimensions		
A - Height (Max.)		46-5/8"
B-Width		29-7/8"
C-Depth (Including	Handle)	28-13/32"
Depth with Door Op	en 90°	48-5/8"

Cabinet Cutout Dimensions	
Height (Standard)	36"
Width (Min.)	30"
Depth (Min.)	24"

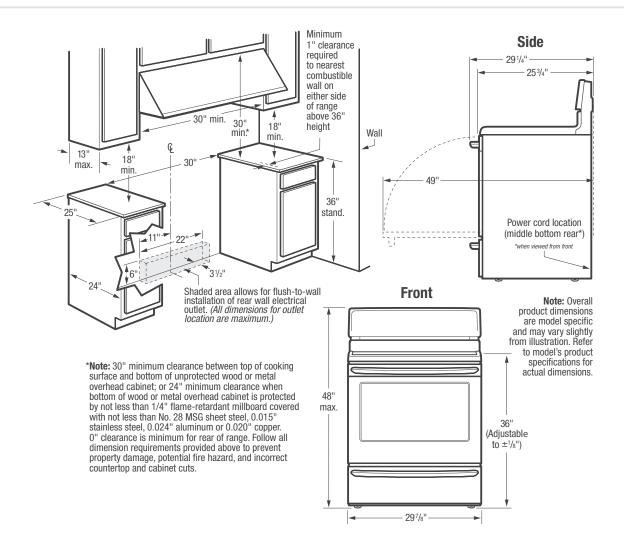
Accessories information available on the web at frigidaire.com

Shipping Weight (Approx.)

170 Lbs.

Freestanding Ranges

LFEF3054T D/F 30" Electric



Freestanding Range Specifications

- Product Shipping Weight (approx.) 170 Lbs.
- Single phase 3- or 4-wire cable, 120/240 or 120/208 Volt, 60 Hertz, fused on both sides of line with ground.
- · Connected Load (kW Rating) @ 240/208 Volts = 11.5/8.5 kW
- Recommended Circuit Breaker 40 Amps
- · Always consult local and national electric codes.
- Make sure wall coverings around range can withstand heat generated by range.
- · Floor beneath range MUST be solid and level.
- Overhead cabinetry should not exceed a 13" maximum depth.
- Absolute minimum horizontal distance between overhead cabinets installed to either side of appliance must be no less than maximum width of appliance.
- Range can be installed flush to wall with 0" minimum rear clearance.
- Minimum 1" clearance required from edge of rangetop to nearest combustible wall on either side of range above 36" height.

- Allow 30" minimum clearance between top of cooking surface and bottom of unprotected wood or metal overhead cabinet; or 24" minimum clearance when bottom of wood or metal overhead cabinet is protected by not less than 1/4" flame retardant millboard covered with not less than No. 28 MSG sheet steel, 0.015" stainless steel, 0.024" aluminum or 0.020" copper.
- To reduce risk of fire when using overhead cabinetry, install range hood that projects horizontally a recommended minimum of 5" beyond bottom of cabinets.
- Follow all dimension requirements provided to prevent property damage, potential fire hazard, and incorrect countertop and cabinet cuts.

Note: For planning purposes only. Refer to Product Installation Guide on the web at frigidaire.com for detailed instructions.

