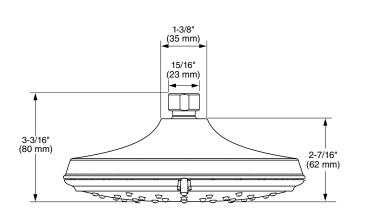


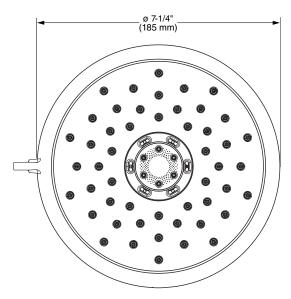
## Spectra+ Fixed<sup>™</sup> Traditional 4-Function Showerhead

# Certical by IPRIO REI

### **MODEL NUMBER:**

□ 9138074 Spectra+™ Traditional
4-Function Showerhead





### **GENERAL DESCRIPTION:**

Showerhead adjusts from Drench to Sensitive to jet to Massage. Permanent built-in compensating flow control device. 1.8 gpm/6.8 L/min. maximum flow rate.

### **PRODUCT FEATURES:**

Water Saving: WaterSense certified.

**Pressure Compensating Flow Control Device:** Provides consistent flow over a wide pressure range.

**Variety of Spray Functions:** Allows the user to select the spray functions best suited to their needs.

### SUGGESTED SPECIFICATION

Showerhead shall feature 4 spray functions with maximum 1.8 gpm/6.8 L/min flow rate. Fitting shall be American Standard Model # 9138074.

© 2018 AS America, Inc. 8/18

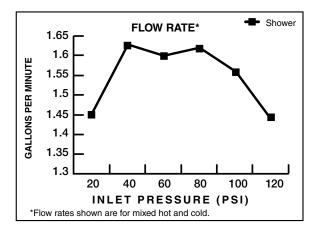


# Spectra+ Fixed<sup>™</sup> Traditional 4-Function Showerhead

### **CODES AND STANDARDS**

These products meet or exceed the following codes and standards:

ASME A112.18.1 CSA B125.1 EPA WaterSense



		Finish Options			
Due does		Polished Chrome	Brushed Nickel	Polished Nickel (PVD)	Legacy Bronze
Product Number	Description	002	295	013	278
9138074	Spectra+ Fixed™ Traditional 4-Function Showerhead. 1.8 gpm Max Flow.				

Showerhead Accessories					
Product Number	Description				
1660.240	Standard Shower Arm and Flange				
1660.241	Modern Shower Arm and Flange				

PART OF LIXIL

© 2018 AS America, Inc. 8/18