


Installation Guide

For Styles EMR8604BN and EMR8604MBK

Tools Required



Light Source



BULB BASE TYPE Medium (E26)



BULB SHAPE TYPE A

4 BULBS REQUIRED BULBS NOT INCLUDED

△ Warnings and Cautions

Turn off the electricity at the circuit breaker before installation. Consult a licensed electrician if in doubt about installation.

Turn off power to the fixture and allow the bulbs to cool before replacing.

Package Contents

Preparation: Identify and inspect all parts before beginning the installation.

Missing or damaged parts? Contat your original place of purchase.

PARTS BAG



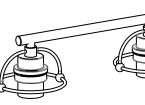
Alternate **Mounting Screw**

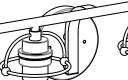


Outlet Box Screw



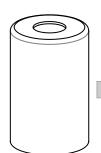
Wire Connector











F Glass Shade

Table of Contents

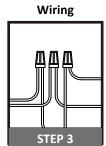
Crossbar Assembly

Alternate **Mounting Screw**



Crossbar **Assembly**





Fixture Body



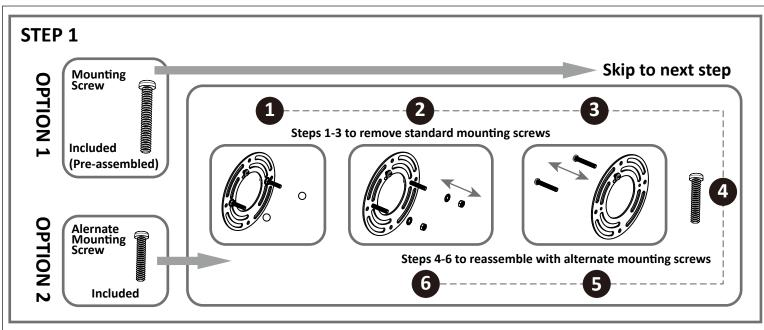
Glass Shade

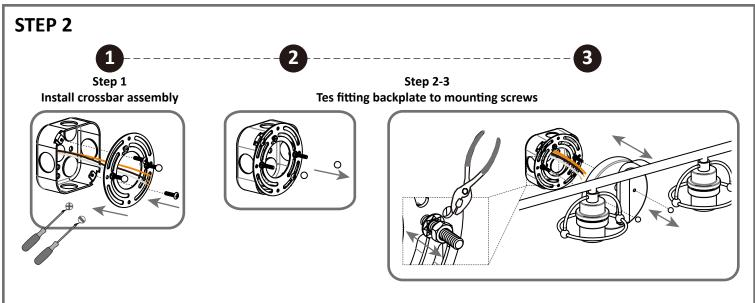


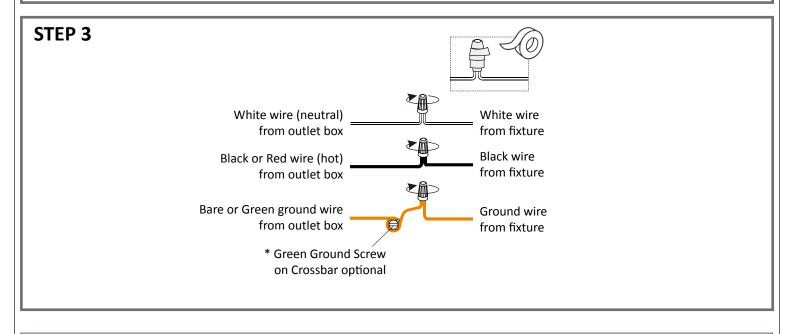
©2020 Quoizel Inc.

visit us on-line at www.quoizel.com

Released Date: 2020-08-17







STEP 4

