

BASE CABINET DIMENSIONS

60" W x 21.5" D x 18" H



FEATURES

- Solid wood frame & plywood panels
- Dovetail drawers and joints
- · Soft closing doors & drawers

HARDWARE FINISHES*

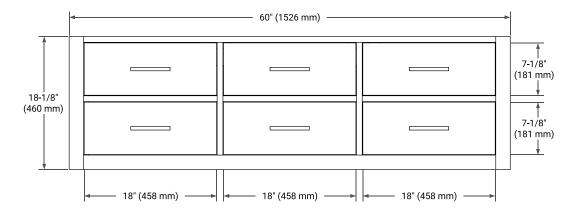


^{*} Hardware will come preinstalled. Other options are available in the store if you want a different finish.

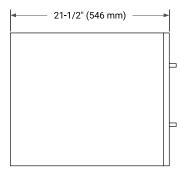
AVAILABLE COLORS



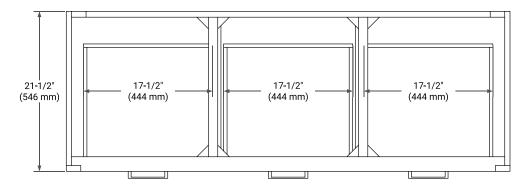
FRONT VIEW

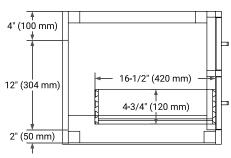


SIDE VIEW



PLAN VIEW







OVERALL DIMENSIONS

61" W x 22" D x 1.5" H

COUNTERTOP OPTIONS





Carrara Marble

White Quartz

FEATURES

- Solid countertop with mitered edges & seams
- Undermount white oval sink
- Pre-drilled for 8" widespread faucet

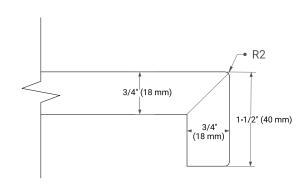
INCLUDED

- Countertop
- Matching Backsplash
- Oval Sink

COUNTERTOP PLAN VIEW

2-1/2" (63.5 mm) 8" (204 mm) 1-3/8" (35 mm) 22" (559 mm) 22-3/8" (568.5 mm) 16-1/4" (413 mm) 13" (330 mm) 4" (102 mm)

EDGE SIDE VIEW



THREE DIMENSIONAL COUNTERTOP VIEW

