SAMSUNG

Large Capacity 3-Door French Door 32 cu. ft. Refrigerator with Beverage Center™



Signature Features

Large 32 cu. ft. Capacity

Store more groceries with more room to stay organized. Large 32 cu. ft. capacity fits big and bulky items with easy access to everything you need.

Beverage Center™

Enjoy easy access to refreshingly cool, filtered water in two ways with Beverage Center. Choose from an internal dispenser or a built-in AutoFill Water Pitcher that automatically refills, with the option to infuse with a flavor.

Dual Auto Ice Maker

Enjoy your favorite beverage with your choice of ice. Choose from cubed ice or Ice Bites™ that chill your drink faster.*

*Compared to cubed ice.

Available Color



Fingerprint Resistant Stainless Steel



Large 32 cu. ft. Capacity



Beverage Center™

Design

- Large Capacity of 32 cu. ft.
- High-Efficiency LED Lighting
- Gallon Door Bin
- Fingerprint Resistant Finish

Technology

- Beverage Center[™]
- Wi-Fi Fnabled
- Power Cool & Power Freeze
- Door Alarm
- Water Filter Indicator

Performance

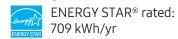
- Dual Auto Ice Maker with Ice Bites™ and Cubed Ice
- SmartThings Energy*
- All-Around Cooling

*Available on Android and iOS devices. A Wi-Fi connection and a Samsung account are required.









SAMSUNG

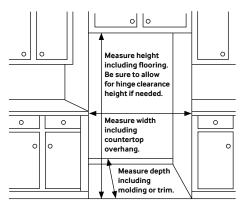
Large Capacity 3-Door French Door 32 cu. ft. Refrigerator with Beverage Center™

Installation Specifications

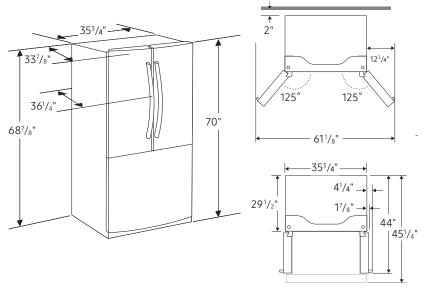
- 1. Measure the height, width and depth of the opening, making sure to include baseboards, molding tile, countertop overhang, etc. Check to be sure there is enough room to open the door (consider walls, islands or other obstacles when measuring).
- 2. Refer to illustration below to determine dimensions.
- 3. Allow 2.5" of clearance on hinge side of refrigerator when installing next to a wall where handle may make contact.
- 4. Allow 1" minimum clearance at rear for proper air circulation and water/electrical connections. Allow a 3/8" minimum clearance at sides and top for ease of installation.
- 5. Ensure each door and entryway in the home is wide enough for the refrigerator to be moved through easily.

For optimal usage and ability to open refrigerator doors completely, do not install next to a wall.

Please note: The following dimensions and cutout information is for planning purposes only. • 1 Large Opaque Bin with 1 Divider For complete installation details, consult manual packed with product or download manual online at samsung.com.



Dimensions



Total Capacity: 31.5 cu. ft.

Refrigerator: 22.3 cu. ft.

- 4 Tempered Glass Spill-Proof Shelves
- Full-Width Drawer
- 2 Clear Drawers
- 8 Door Bins

Right: 1 Gallon Bin, 3 Regular Bins Left: 1 Gallon Bin, 3 Regular Bins

• High-Efficiency LED Lighting

Freezer: 9.2 cu. ft.

- Dual Ice Maker in Freezer (Cubed Ice or Ice Bites™) 2 Removable Ice Buckets and 1 Scoop
- High-Efficiency LED Lighting

Accessories

Water Filter: HAF-QIN

Warranty

One (1) Year Parts and Labor on Refrigerator

Five (5) Years Parts and Labor on Sealed Refrigeration System Only*

Ten (10) Years Parts and Five (5) Years

Labor on Digital Inverter Compressor *Compressor, evaporator, condenser, drier and connecting tubing.

Product Dimensions & Weight

Dimensions (WxHxD with hinges, handles and doors): $35^{3}/_{4}$ " x 70" x $36^{1}/_{4}$ "

Dimensions (WxHxD without hinges and door):

 $35^{3}/_{4}$ " x $68^{7}/_{8}$ " x $29^{1}/_{2}$ "

Dimensions (WxHxD with hinge and door, no handle): 35³/₄" x 70" x 33⁷/₈"

Weight: 301 lbs

Shipping Dimensions & Weight (WxHxD)

Dimensions: 37³/₄" x 75⁷/₁₆" x 36"

Weight: 311 lbs

Color Model # **UPC Code** Fingerprint Resistant RF32CG5300SR 887276769318 Stainless Steel