TIP-TOE TWO-HOLE

BATH WASTE



Peace of Mind... For the Professional Plumber

TECHNICAL DATA

DESCRIPTION:

· Tip-Toe Two-Hole Style

CONSTRUCTION:

- · 1-1/2" Drain
- · Two-Hole Overflow Plate
- · Polpypropylene Tube
- · Adjusts To Fit Most Bathtubs
- · Chrome-Plated Trim

CODE APPROVALS:



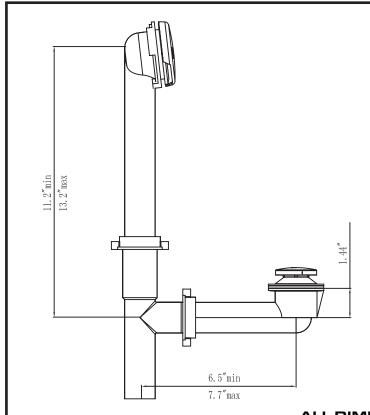
PACKAGING:

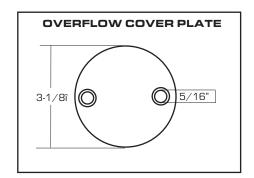
· Box

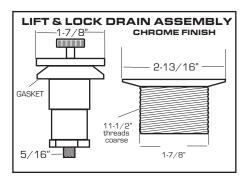
PART#	DESCRIPTION	INNER	MASTER
35217	Stainless Steel Drain	5	10
35340	Brushed Nickel	5	10



ROUGH-IN DRAWING







ALL DIMENSIONS SHOWN ARE NOMINAL

