WS602800TX

Decorative Mirror

Assembly Instruction



For assistance with assembly contact:
Southern Enterprises Inc.
Customer Service 1-800-633-5096
service@seidal.com
www.seidal.com




WS602800TX Decorative Mirror Assembly Instruction

Please review all parts and hardware before disposing of any packaging.

Call Customer Service if missing hardware. Do not return to store/retailer.

Using a screw that is too long will cause damage.

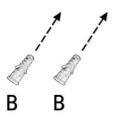
Before beginning assembly, separate each type of screw. Carefully study the screw diagrams below. You may receive extra hardware with your unit.



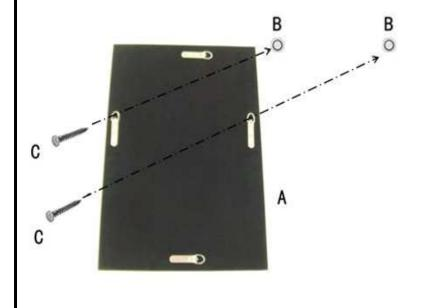
Tool List: Drill, 3/16" Drill Bit, Tape Measure and Pencil

WS602800TX Decorative Mirror Assembly Instruction

STEP:1



STEP: 2



STEP:

- Measure the distance between the 2 hinges located on the back of unit, be aware you have two options of hanging your mirror.
- 2. Locate a desired location on the wall, measure and mark the same distance as the back of unit.
- 3. Drill two 3/16" diameter holes on wall. Insert Plastic Anchors (B) into the holes on wall.
- 4. Insert Screws **(C)**into Plastic Anchors
 on the wall using
 Phillips screwdriver.
- 5. Hang the mirror using the hinges on the back of the unit onto the screws located on the wall and make sure it is secure.



Customer Service 1-800-633-5096 service@seidal.com Southern Enterprises, Inc. 600 Freeport Pkwy Ste: 200 Coppell, Texas 75019

Parts Replacement Form			
Customer Information			
Name			
Address			
City/State/Zip Code			
Phone Number			
Please indicate where you purchased this item: Store/Website/Catalog			
Please indicate color/size/style number:			
Style No P	arts Letter	Parts Description	Quantity Needed

Please immediately examine this product carefully. Any request for missing parts or damage replacement must be received within 90 days of your receipt of the product. Replacement, if available, will be honored within this time frame. Parts will not be available for items arriving fully assembled. We do not recommend modifying product(s) and we are not responsible for any damages due to product modification(s). If damages or missing parts are not reported within 90 days of your receipt, we are under no obligation to provide parts or replacement merchandise.

Please contact Southern Enterprises at 800-633-5096 or in Dallas 972-869-0111/ 9am – 4pm Mon-Fri Central time if you have product issues or email us at service@seidal.com. Please ask for customer service representative for issues involving damages or replacement parts. Please ask for technical assistance

representative for any issues with product and assembly/construction.

Please contact the retailer that you purchased from for returns.



Customer Service
1-800-633-5096
service@seidal.com
Southern Enterprises, Inc.
600 Freeport Parkway, Suite 200
Coppell, Texas 75019