

CHAIR & TABLE COMBO CART ASSEMBLY INSTRUCTIONS

www.adiroffice.com | cs@adiroffice.com | © 2020



GETTING STARTED

Thank you for selecting the Chair & Table Combo Cart! We are confident the quality and construction of this product will provide years of secure, maintenance-free service for your organization. This product is made of strong, powder-coated, steel tubing. The cart can safely-carry up 42 folding chairs and 12 folding tables and comes with swivel caster wheels.

Notes:

- 1. Do not use or store the cart outside as it is not weather proof.
- Never stand or ride on the cart as it is not designed to hold your weight and can be dangerous.
- 3. Do not use the cart for things other than folding tables and chairs as it may tip over.
- 4. When stowing a full cart, always lock the caster wheels.
- 5. Never store more than the recommended number of chairs and tables on the cart.
- 6. Always secure the tables with the bungee cords provided.
- 7. Use two people to load and unload the cart.

SPECIFICATIONS

Table Capacity: 12

Folding Chair Capacity: 42 Total Weight Capacity: 600lbs.

Color: Black

Length: 65 inches (165 cm) Width: 33.7 inches (86 cm) Height: 67 inches (170 cm)

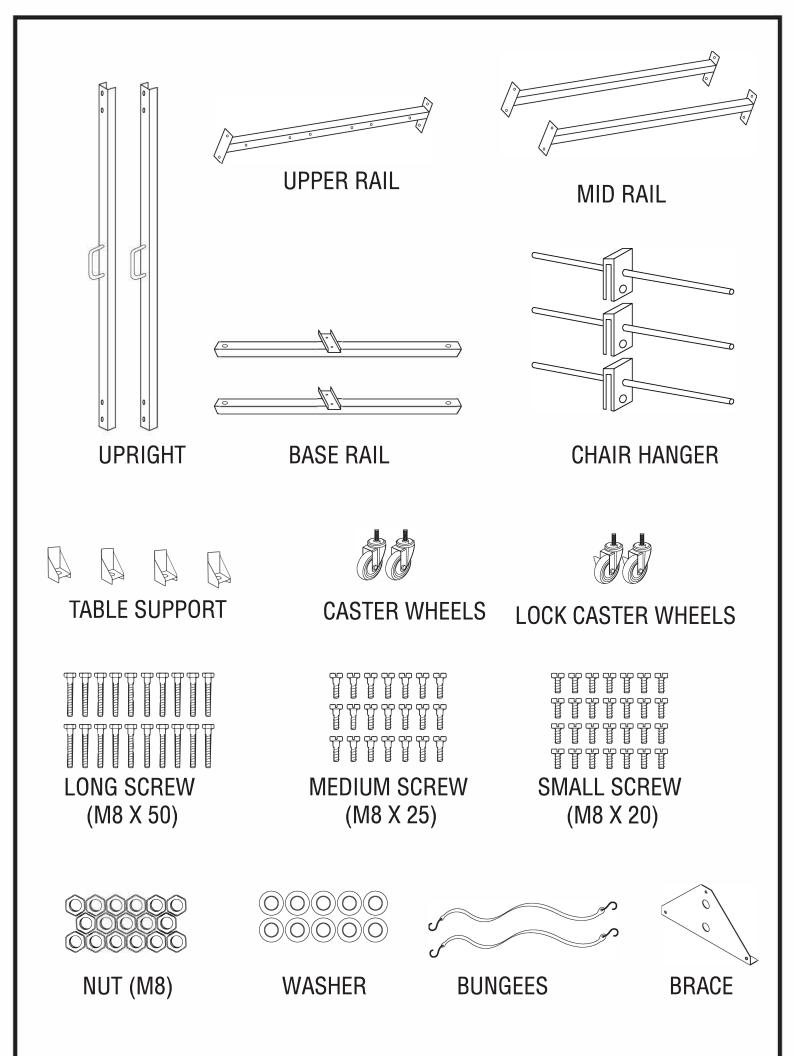
Color: Black

Finish: Powder Coated

PARTS

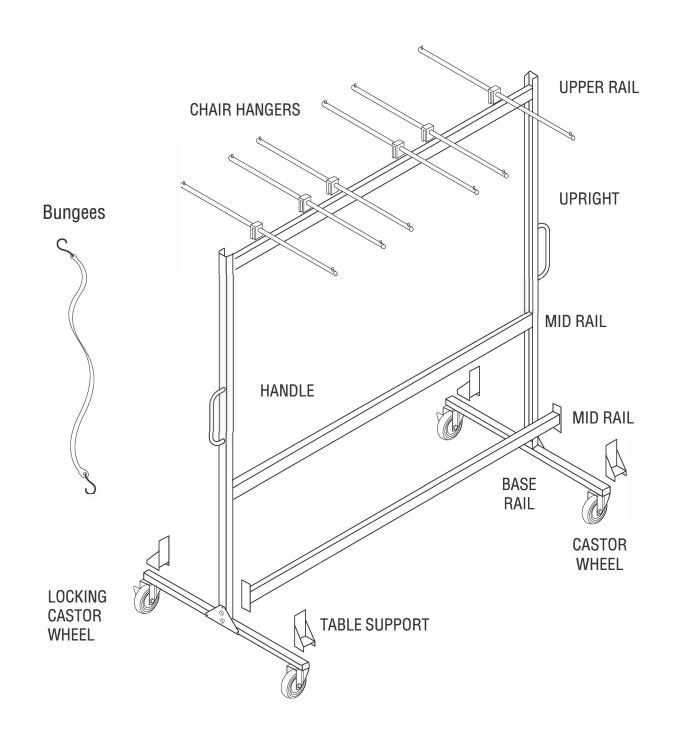
Check your package and your carton should contain all items shown in the parts list below - if not, consult the retailer who sold you the product.

- 2 Upright
- 1 Upper Rail
- 2 Mid Rail
- 2 Base Rail
- 6 Chair Hanger
- 4 Table Support
- 2 Caster Wheel
- 2 Locking Caster Wheel
- 6 Long Screw (M8 x 50)
- 4 Medium Screw (M8 x 25)
- 8 Small Screw (M8 x 20)
- 18 Nut (M8)
- 18 Washer
- 2 Bungee
- 2- Brace



COMPONENTS

- 1. Upright
- 2. Chair Hanger
- 3. Handle
- 4. Upper Rail
- 5. Mid Rail
- 6. Base Rail
- 7. Handle
- 8. Table Support
- 9 .Caster Wheel
- 10. Locking Caster Wheel
- 11. Bungees



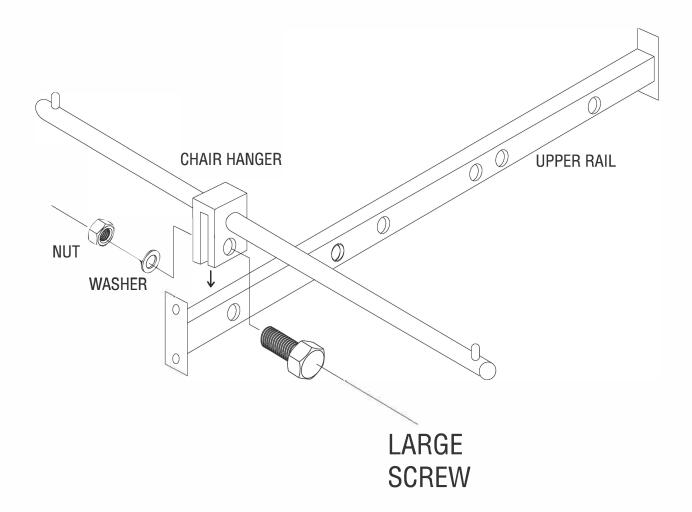
ASSEMBLING THE CART

Tools Needed:

Screw driver Wrench

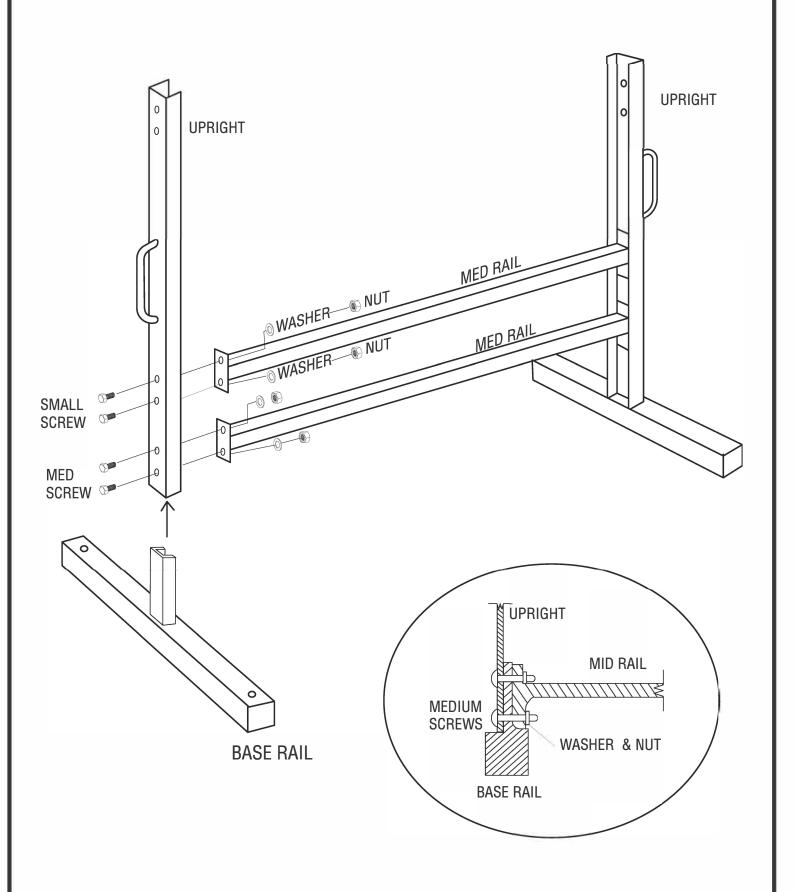
STEP ONE

- 1. Insert each chair hanger onto the upper rail by aligning the holes.
- 2. Insert large screws with nuts and washers into the holes to lock down the chair hangers.



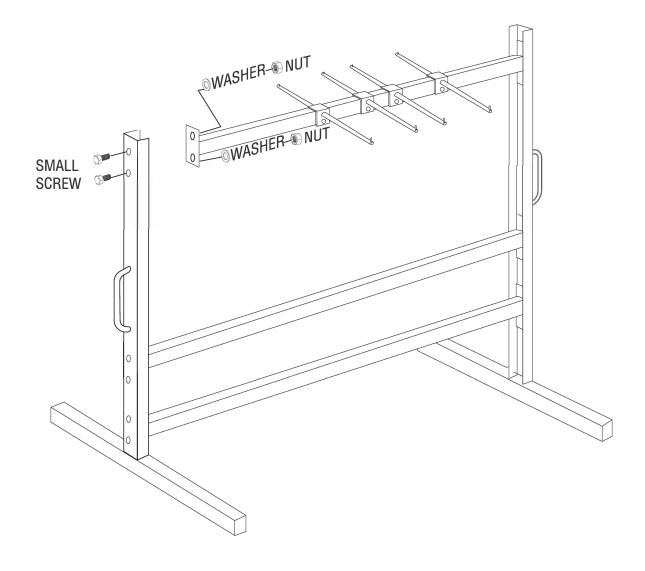
STEP TWO

- 1. Align mid rail holes on each end with four holes on each upright.
- 2. Align base rails between upright and mid rails.
- 3. Insert medium screws into mid rail with base rail connection.
- 4. Insert small screws with nuts and washers into the holes to lock down the other mid rail.



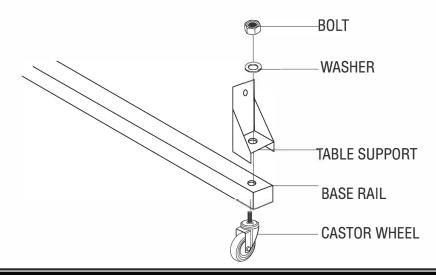
STEP THREE

- 1. Align upper rail holes on each end with two holes on each upright.
- 2. Insert small screws with nuts and washers into the holes to lock down the upper rail.Ok



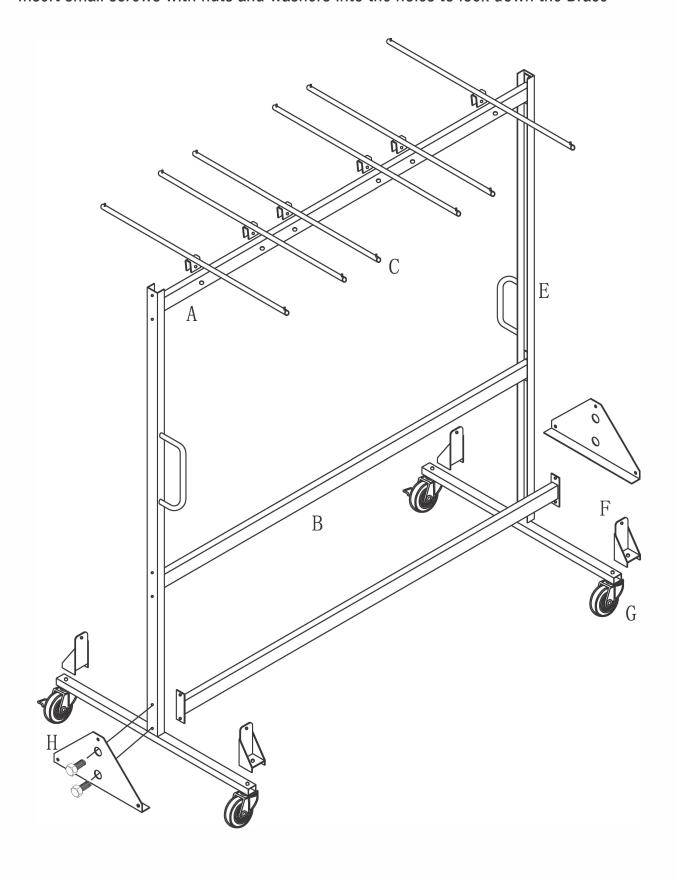
STEP FOUR

- 1. Align hole in table support with base rails and castor wheels.
- 2. Insert nuts and washers on castor wheels to lock wheels onto base rails.



STEP FIVE

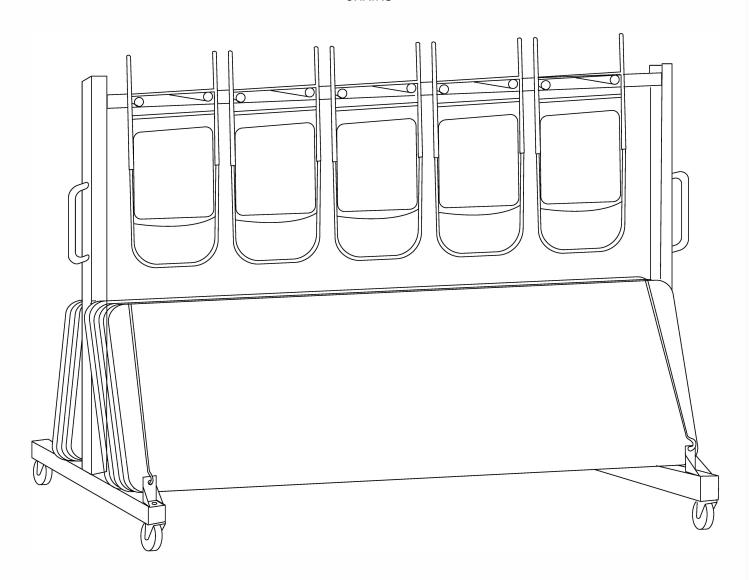
- 1. Align mid rail holes with Brace hole
- 2. Insert small screws with nuts and washers into the holes to lock down the Brace



USING THE CART

- Install tables onto the cart first. Be sure to stack them between the upright and the table supports.
- Secure the tables onto the cart by hooking the bungees into the table supports and stretching over the tables.
- Place the chairs upside down on the chair hangers. Be sure to use two hangers per chair.
- Stack equal amounts of chairs and tables on each side.





CARE AND MAINTENANCE

- If necessary, dampen a cloth with water and clean the safe. Do not use chemicals or cleaning agents.
- Inspect bungees for cracks and replace if necessary.
- Occasionally check castor wheels and replace and oil if necessary.

LIMITED WARRANTY

- 1. ADIRoffice (the "Company") warrants to the original consumer (the "Purchaser") of any safe it sells against any damage caused by attempted burglary for a period of five (5) years from the date of purchase.
- 2. The Company warrants to the purchaser that the safe will be free from defects in workmanship and materials for a period of one (1) year from the date of purchase.
- 3. These warranties are not assignable or transferable to any other person.
- 4. Any damage to the safe as a result of misuse, tampering, abuse, neglect, accident, improper installation, modification, unauthorized service, destruction, or the alteration of the serial number, or use violate of the instructions furnished by the Company will void this warranty.
- 5. The sole responsibility of the Company shall be limited to the repair or replacement (in its sole discretion) of any component of the safe which fails to conform to this warranty at no cost to the purchaser for the period of the warranty.
- 6. Contact the Company directly to obtain service under this warranty. If it becomes applicable to send a defective product to the Company, a Return Authorization Number must first be obtained from the company. In order to obtain service under this warranty, purchaser must provide the Company with the following items (a) proof of purchase, (b) police or fire department report, (c) photographs of damaged sad, and (d) written testimonial.
- 7. Products shipped without prior Return Authorization and Return Authorization Number may not be accepted, and the Company will not be responsible for their disposition and/or cost of return to the owner.
- 8. The Company will not assume any responsibility for any loss or damage incurred in shipping. All return authorized products should include a copy of the original invoice in order that this warranty may be honored.
- 9. This warranty is not an insurance policy. The Company is not responsible for any manner of damage to or theft of the Purchaser's safe or its contents.
- 10. We recommend that the enclosed warranty card be completed in full, and returned to the Company within ten (10) days of the original date of purchase to validate this warranty.

- 11. Any implied warranties that the purchaser may have are limited to the duration of the warranties described above. There are no further warranties that extend or apply beyond the face hereof, and the company expressly disclaims and excludes any and all warranties of merchantability or fitness for a particular purpose. Some states do not allow limitations on how long an implied warranty lasts, so the above limitation may not apply to you.
- 12. Repair or replacement shall be the sole remedy for the purchaser under this warranty. The company shall not be liable for any direct, indirect, incidental or consequential damages, losses or expense arising from the use or misuse of the safe. Some states do not allow the exclusion or limitations of incidental or consequential damages, so the limitation may not apply to you.
- 13. This warranty gives you specific legal rights, and you may also have other rights which vary from state to state.

DISCLAIMER

ADIROffice. does not guarantee that our products will absolutely stop theft, vandalism, burglary, or acts of God. Our products are only a DETERRENT to such acts.

ADIRoffice will always do its utmost to stay current on the prevention of theft and burglary and will continue to offer the best products possible to help in the prevention of such crimes.

By purchasing products from ADIROffice, user agrees as follows:

TO THE MAXIMUM EXTENT PERMITTED BY LAW, THE PRODUCTS AND INFORMATION ON THIS SITE IS PROVIDED "AS IS" AND WITH ALL FAULTS AND ADIROFFICE. MAKES NO PROMISES, REPRESENTATIONS, OR WARRANTIES, EITHER EXPRESS, IMPLIED, STATUTORY, OR OTHERWISE, WITH RESPECT TO THE PRODUCTS AND INFORMATION, INCLUDING ITS CONDITION, ITS CONFORMITY TO ANY REPRESENTATION OR DESCRIPTION, OR THE EXISTENCE OF ANY LATENT OR PATENT DEFECTS, AND ADIROFFICE. SPECIFICALLY DISCLAIMS ALL IMPLIED (IF ANY) WARRANTIES OF TITLE, MERCHANTABILITY, NONINFRINGEMENT, FITNESS FOR A PARTICULAR PURPOSE, ACCURACY OR COMPLETENESS, QUIET ENJOYMENT, AND QUIET POSSESSION. THE ENTIRE RISK ARISING OUT OF USE OR PERFORMANCE OF THE PRODUCTS AND INFORMATION LIES WITH USER

TO THE MAXIMUM EXTENT PERMITTED BY LAW, IN NO EVENT SHALL ADIROFFICE PRODUCTS OR ITS SUPPLIERS BE LIABLE FOR CONSEQUENTIAL, INCIDENTAL, SPECIAL, INDIRECT, OR EXEMPLARY DAMAGES WHATSOEVER ARISING OUT OF OR IN ANY WAY RELATING TO THIS AGREEMENT OR USER'S USE OF OR INABILITY TO USE THE PRODUCTS AND INFORMATION, OR THE PROVISION OR FAILURE TO PROVIDE SUPPORT SERVICES, INCLUDING, BUT NOT LIMITED TO, LOST PROFITS, LOSS OF CONFIDENTIAL OR OTHER INFORMATION, BUSINESS INTERRUPTION, PERSONAL INJURY, LOSS OF PRIVACY, FAILURE TO MEET ANY DUTY (INCLUDING OF GOOD FAITH OR REASONABLE CARE), NEGLIGENCE, COSTS OF PROCUREMENT OF SUBSTITUTE GOODS OR SERVICES, OR ANY OTHER CLAIM FOR PECUNIARY OR OTHER LOSS WHATSOEVER, OR FOR ANY CLAIM OR DEMAND AGAINST USER BY ANY OTHER PARTY, EVEN IF ADIROFFICE HAS BEEN ADVISED OF THE

POSSIBILITY OF SUCH DAMAGES. THESE LIMITATIONS SHALL APPLY NOTWITHSTANDING ANY FAILURE OF ESSENTIAL PURPOSE OF ANY LIMITED REMEDY. NOTWITHSTANDING ANY DAMAGES USER MAY INCUR FOR ANY REASON WHATSOEVER (INCLUD-ING, WITHOUT LIMITATION, ALL DAMAGES REFERENCED ABOVE AND ALL DIRECT OR GENERAL DAMAGES), THE ENTIRE LIABILITY OF ADIROFFICE AND ANY OF ITS SUPPLIERS UNDER ANY PRO-VISION OF THIS AGREEMENT AND YOUR EXCLUSIVE REMEDY FOR ALL OF THE FOREGOING SHALL BE LIMITED TO THE GREATER OF THE AMOUNT ACTUALLY PAID FOR THE PRODUCTS AND INFOR-MATION OR U.S. \$1. THE FOREGOING LIMITATIONS, EXCLUSIONS, AND DISCLAIMERS SHALL APPLY TO THE MAXIMUM EXTENT PERMITTED BY APPLICABLE LAW. EVEN IF ANY REMEDY FAILS ITS ESSENTIAL PURPOSE. If any provision of this Agreement is declared invalid or unenforceable, the remaining provisions of this Agreement will remain in effect. ADIROffice has the right to modify these terms and conditions at anv time. www.adiroffice.com | cs@adiroffice.com | © 2020



Follow Us





