

#### **BASE CABINET DIMENSIONS**

42" W x 21.5" D x 34.5" H



#### **FEATURES**

- Solid wood frame & plywood panels
- Dovetail drawers and joints
- · Soft closing doors & drawers

### **HARDWARE FINISHES\***



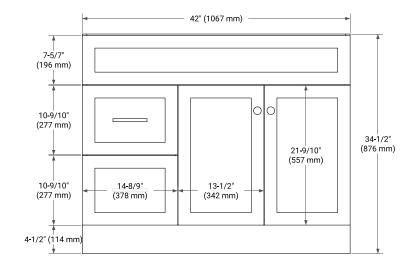
Hardware comes preinstalled with the illustrated option.

Other finishes are available on our online store if you prefer a different one.

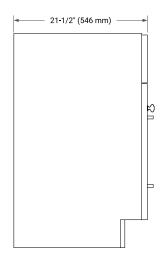
# **AVAILABLE COLORS**



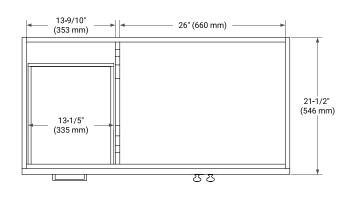
#### **FRONT VIEW**



#### SIDE VIEW



#### **PLAN VIEW**



# 4\* (100 mm) 23-6/7" (606 mm) 4-3/4\* (120 mm) 16-7/10" (170 mm)



# **OVERALL DIMENSIONS**

43" W x 22" D x 0.75" H

# **COUNTERTOP OPTIONS**



Carrara Marble

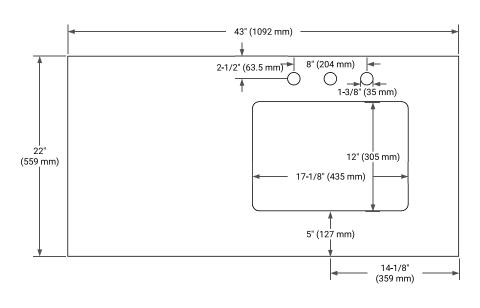
# **FEATURES**

- Solid countertop with mitered edges & seams
- Undermount white rectangular sink
- Pre-drilled for 8" widespread faucet

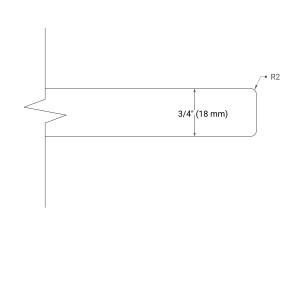
## **INCLUDED**

- Countertop
- Matching Backsplash
- Rectangle Sink

# COUNTERTOP PLAN VIEW



#### **EDGE SIDE VIEW**



# THREE DIMENSIONAL COUNTERTOP VIEW

