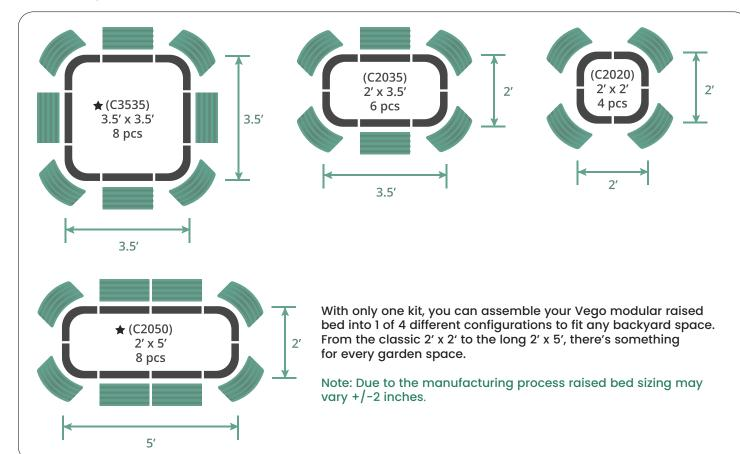

Configurations * Popular Configuration



Dimensions

Configurations	Length (ft)	Width (ft)	Height (in)	Cubic Feet	Cubic Yards
★ C3535	3.5	3.5	11	11.2	0.4
★ C2050	2.0	5.0	11	9.0	0.3
C2035	3.5	2.0	11	6.4	0.2
C2020	2.0	2.0	11	3.7	0.1

Contact Us







vegŏ gardeň

11 Inch Tall 4 In 1 Modular Metal Raised Bed

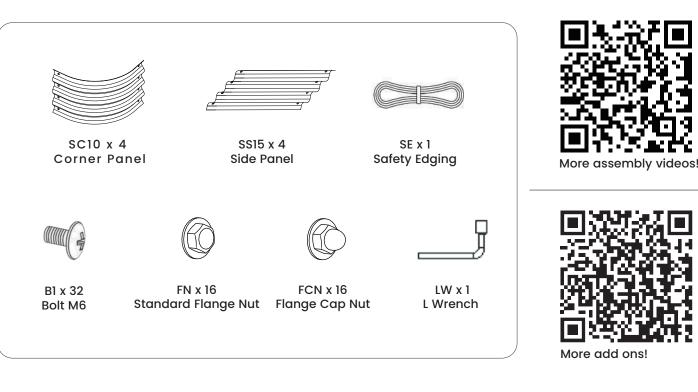


CAUTION: Please be aware the metal panels may have sharp edges that could cause injury. The use of protective equipment such as gloves and closed toe shoes is recommended.

CHOKING HAZARD: Small parts. Keep product away from children.

Parts List

Assembly Guide www.vegogarden.com/assembly



Level up your garden!

https://vegogarden.com/collections/add-ons

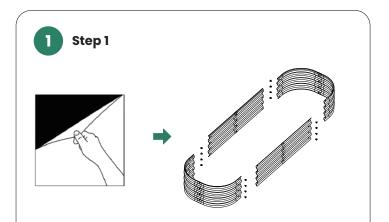




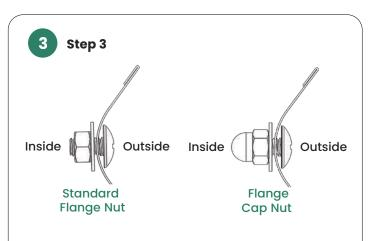




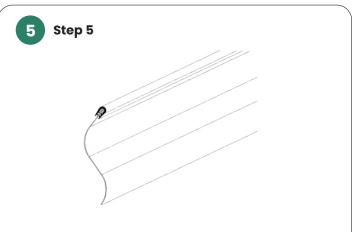




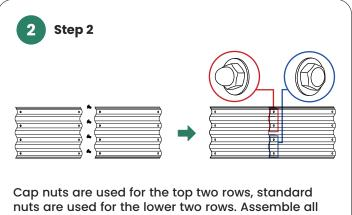
Remove the protective film from all panels, and lay panels on a flat surface according to the configuration you choose.



Make sure to tighten each nut and bolt to support the garden raised bed.



Push the safety edging along the top rolled steel edge, and cut the extra length off.



straight panels. First, attach all bolts and nuts loosely, then tighten using the wrench or with a screwdriver and cordless drill.

