

BASE CABINET DIMENSIONS

48" W x 21.5" D x 34.5" H



FEATURES

- · Solid wood frame & plywood panels
- · Dovetail drawers and joints
- · Soft closing doors & drawers

HARDWARE FINISHES*



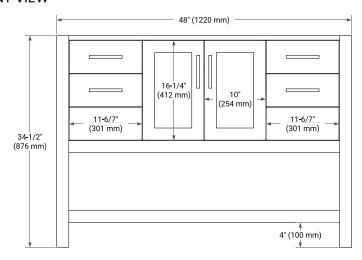
*Hardware comes preinstalled with the illustrated option.

Other finishes are available on our online store if you prefer a different one.

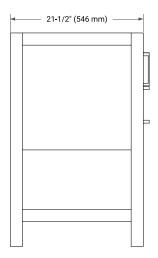
AVAILABLE COLORS



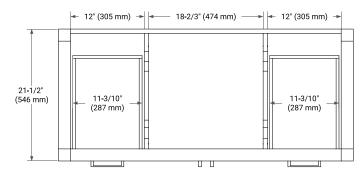
FRONT VIEW



SIDE VIEW



PLAN VIEW



5-1/8" (130 mm) 10-1/3" (262 mm) 4" (100 mm) 2" (50 mm) 4" (100 mm)



OVERALL DIMENSIONS

49" W x 22" D x 1.5" H

COUNTERTOP OPTIONS





Carrara Marble

White Quartz

FEATURES

- Solid countertop with mitered edges & seams
- Undermount white rectangular sink
- Pre-drilled for 8" widespread faucet

INCLUDED

- Countertop
- Matching Backsplash
- Rectangle Sink

COUNTERTOP PLAN VIEW

49" (1245 mm) 2-1/2" (63.5 mm) 12" (305 mm) 17-1/8" (435 mm) 5" (127 mm) 24-1/2" (622.5 mm)

EDGE SIDE VIEW

