

## **MERCER VII**

66" x 36" Drop-In Acrylic Combo Bath

Model Number 3666MC-WH

Drop-In White Combo

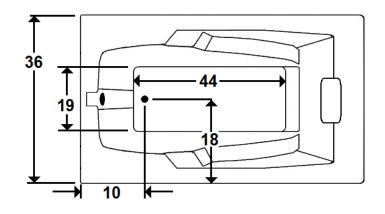
3666MC-BI
Drop-In Biscuit Combo

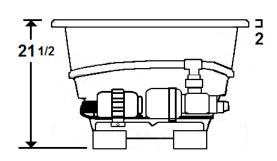
#### **Features**

- Color-matched jet trim and air controls
- 10 adjustable hydrotherapy jets
- 20+ high output lateral air injectors
- Constructed of high-gloss durable acrylic
- 3-Speed control for the 13.5 Amp pump
- 12.0 Amp variable speed blower
- Pre-leveled base for easy installation
- Can be installed as an undermount
- Made in the USA



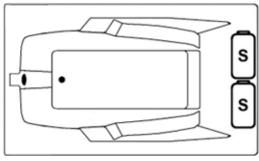
# \*All dimensions are +/- 1/2" and subject to change without notice\* Confirm specification before installation





65 3/4 5 1/2

Standard (S) Pump Location



### **Technical Information**

• Cut-Out Dimensions: 63 3/4" x 34"

• Weight: 190 lbs.

Water Depth to Overflow: 14"Water Operating Level: 47 gal.

• Water Capacity: 64 gal.

Sump Dimension: 44" x 19"

### **Electrical Requirements.**

Standard Pump: 13.5 AmpsStandard Blower: 12 Amps2 Dedicated GFCI's required

Laurel Mountain Customer Service: 1-800-930-0050