# ARIEL

# **BASE CABINET DIMENSIONS**

30" W x 21.5" D x 34.5" H



### FEATURES

- Solid wood frame & plywood panels
- Dovetail drawers and joints
- Soft closing doors & drawers

# HARDWARE FINISHES\*



Brushed Nickel Satin Brass Matte Black Polished Chrome

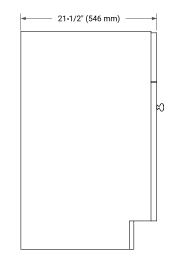
Hardware comes preinstalled with the illustrated option. Other finishes are available on our online store if you prefer a different one.

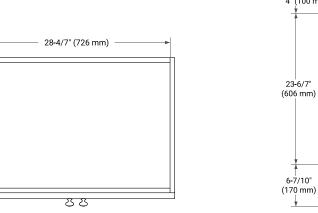
# AVAILABLE COLORS

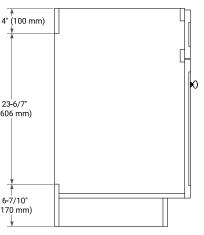


# 34-1/2" (876 mm) (876 mm) (876 mm) (876 mm) (557 mm) (557 mm) (557 mm) (557 mm) (114 mm)

# SIDE VIEW







#### FRONT VIEW

PLAN VIEW

21-1/2" (546 mm)