INSTALLATION INSTRUCTIONS CARE AND MAINTENANCE

STUDIO[®] S, STUDIO[®] AND CADET[®] 3 CONCEALED TRAPWAY 2-piece Toilets

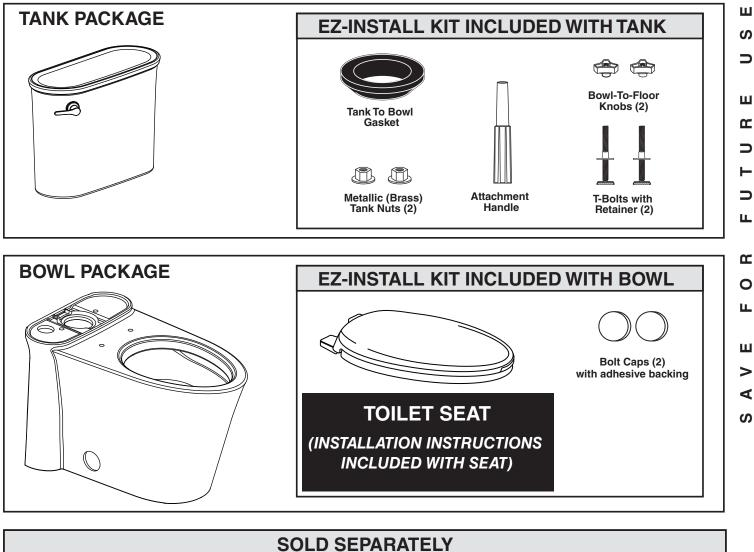
American Standard


Thank you for selecting American Standard - the benchmark of fine quality for over 140 years. To ensure this product is installed properly, please read these instructions carefully before you begin. (Certain installations may require professional help.) Also be sure your installation conforms to local codes.



CAUTION: PRODUCT IS FRAGILE. TO AVOID BREAKAGE AND POSSIBLE INJURY HANDLE WITH CARE! NOTE: *Pictures may not exactly define contour of china and components.*

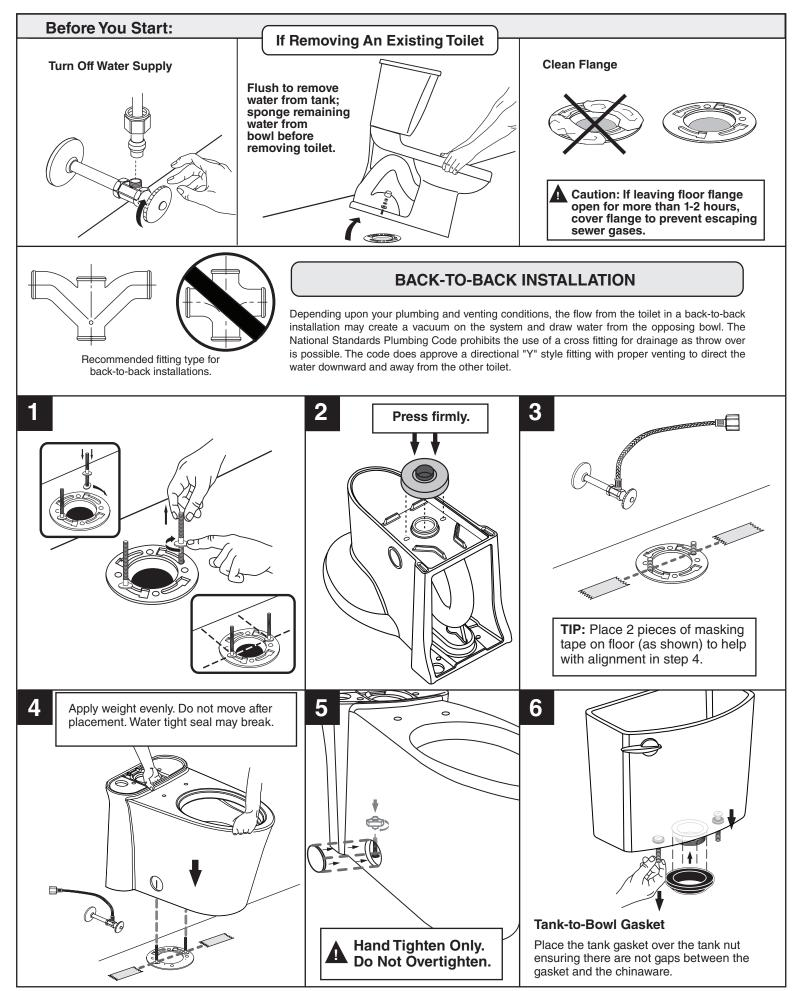
BEFORE INSTALLING YOUR TOILET: please see your product spec page to verify the dimensions and water supply connections. Visit our website where you can search by Model number for the product spec page at: http://www.americanstandard-us.com/

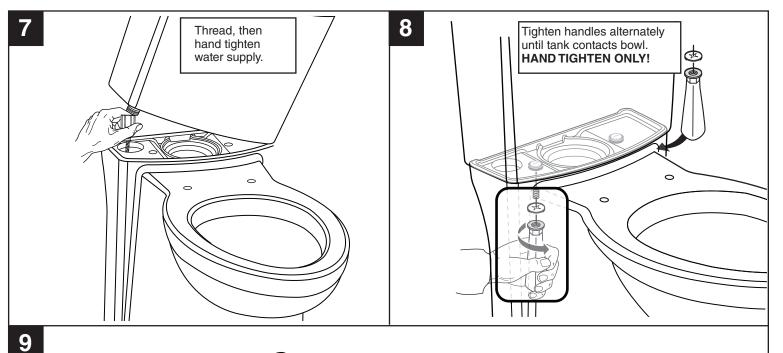


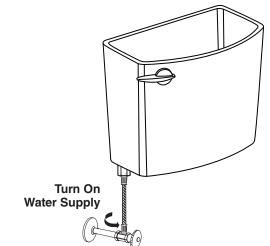




Product names listed herein are trademarks of AS America, Inc. $\ensuremath{\textcircled{O}}$ AS America, Inc. 2020







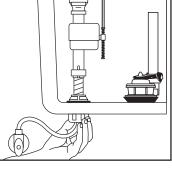
WARNING: Overtightening of water supply line nuts could result in breakage and potential flooding. If the connection leaks after hand tightening, replace the supply line. Do not use any type of sealant on the water supply connection. Use of plumber's putty, pipe dope, or any other type of sealant will void the warranty.

10a

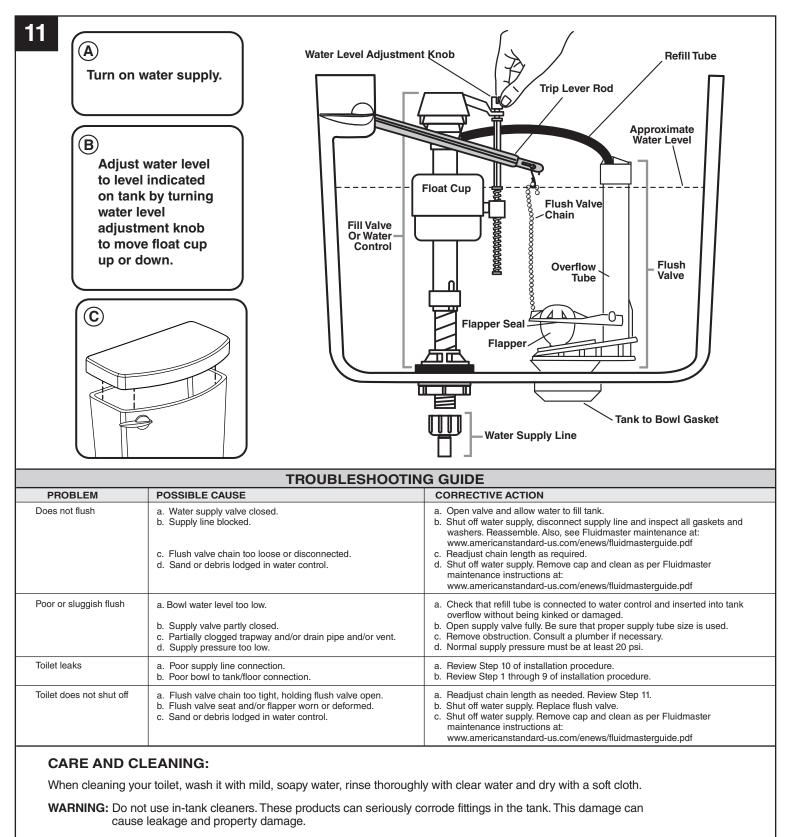
the chart below and use the appropriate assembly parts required to properly reconnect the water supply. DO NOT use plumber's putty to seal these fittings.				
METAL / COPPER FLARED TUBING LOCK NUT CONE WASHER COUPLING NUT WATER SHUT-OFF These parts must be used as illustrated to insure water-tight connection. Use of existing coupling nut may result in water leakage. Water supply tube or pipe must extend at least 1/2" inside threaded shank of valve (does not apply to flaged tubing).	METAL FLANGED TUBING LOCK NUT EXISTING WASHER -EXISTING COUPLING NUT WATER SHUT-OFF Use existing coupling nut and washer.	METAL SPIRAL TUBING LOCK NUT EXISTING CONE WASHE COUPLING WATER SHUT-OFF Use existing spiral cone washer. Fluidmaster cone washer may not seal completely on spiral type supply line.	VINYL / BRAIDED CONNECTOR LOCK NUT -COUPLING NUT WATER SHUT-OFF Captive cone washers already included. No additional washers needed.	With correct washers in place (see Step 10a), tighten COUPLING NUT 1/4 turn beyond hand tight.
CAUTION: DO NOT USE CONE WASHER WITH PLASTIC SUPPLY LINE. CAUTION: Overtightening of LOCK NUT or COUPLING NUT could result in breakage and potential flooding.			DO NOT OVERTIGHTEN.	

Before continuing, determine the type of water supply connecation you have from

10b



7301555-100 Rev. 3 3/20



American Standard shall not be responsible or liable for any damage caused by the use of in-tank cleaners.

In the United States:

American Standard Brands 1 Centennial Ave. Piscataway, New Jersey 08854 Attention: Director of Customer Care For residents of the United States, warranty information may also be obtained by calling the following toll free number: (800) 442-1902 www.americanstandard.com In Canada: LIXIL Canada, ULC 5900 Avebury Rd. Mississauga, Ontario Canada L5R 3M3

Toll Free: (800) 387-0369 www.americanstandard.ca In Mexico: Arican Standard B&

American Standard B&K Mexico S. de R.L. de C.V. Via Morelos #330 Col. Santa Clara Ecatepec 55540 Edo. Mexico

Toll Free: 01-800-839-1200 www.americanstandard.com.mx