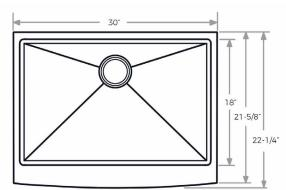


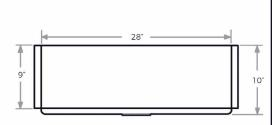
MNO163020F

30" x 20" Stainless Steel Single Basin Farmhouse Kitchen Sink



DIMENSIONS & MEASUREMENTS





Available Finishes




STAINLESS STEEL (MNO163020F)

Features

- Stainless steel construction
- Single basin
- Rear drain location
- Farmhouse installation
- Limited lifetime warranty
- Sound deadening
- Satin finish
- Deep basin
- 16-gauge thickness

Included Accessories



Grate and basket strainer

Specifications

- Basin width: 18"
- Basin length: 28"
- Basin depth: 10"
- Drain opening: 3-1/2"
- Drain location: Rear
- Material: Stainless steel
- Faucet holes: N/A
- Installation type: Farmhouse
- Number of basins: 1
- Weight: 32 lbs.

Not approved for commercial use

Installation Notes

- Thoroughly check sink for defects before installation (installation is not covered under warranty).
- CNC cutout template available on request.