DN149000TX/DN1490GTTX LUCIANNA DINING TABLE Assembly Instruction



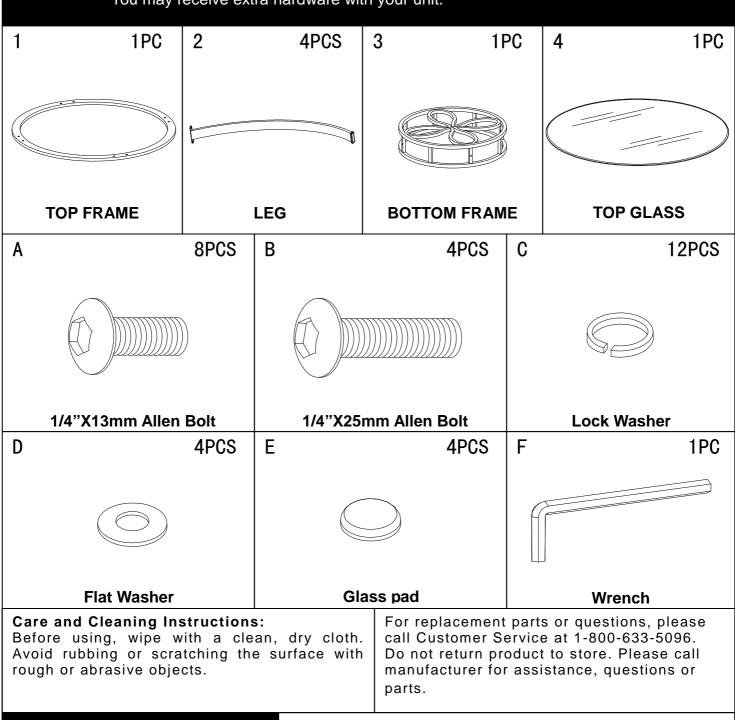
For assistance with assembly contact:
Southern Enterprises Inc.
Customer Service 1-800-633-5096
service@seidal.com
www.seidal.com



DN149000TX/DN1490GTTX LUCIANNA DINING TABLE

Parts List

Please review all parts and hardware before disposing of any packaging.
Call Customer Service if missing hardware. Do not return to store/retailer.
Using a screw that is too long will cause damage. Before beginning assembly, separate each type of screw. Carefully study the screw diagrams below.
You may receive extra hardware with your unit.



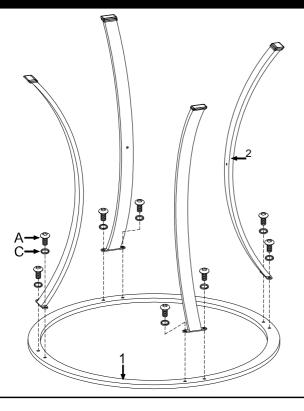
Assembly Tool Required

No.2 Phillips Screwdriver

DN149000TX/DN1490GTTX LUCIANNA DINING TABLE

Assembly Instruction



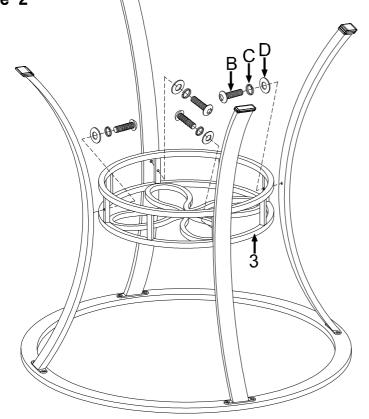


* Do not tighten screws & bolts until the entire unit is completely assembled.

Step 1:

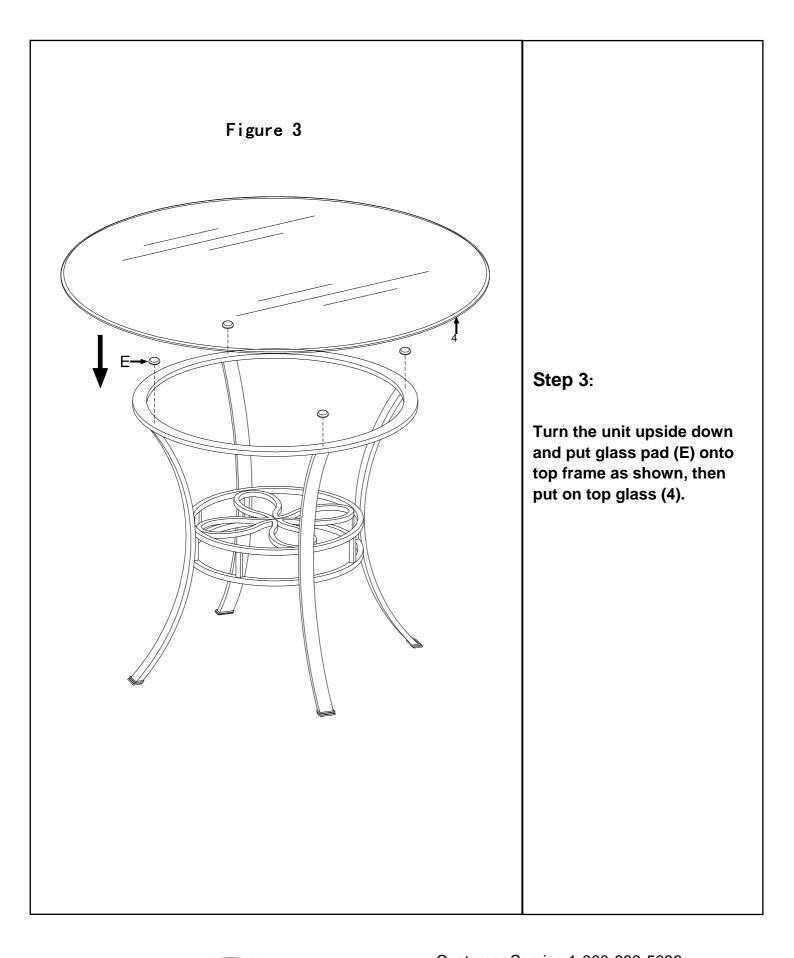
Using screw (A) & (C) to assemble top frame (1) and leg (2) as shown.

Figure 2



Step 2:

Using screw (B), (C) & flat washer (D) to assemble bottom frame (3) and leg as shown.





Customer Service 1-800-633-5096 service@seidal.com Southern Enterprises, Inc. 600 Freeport Parkway Suite 200 Coppell, Texas 75019 We'd love to hear from you! Email us photos of our products in your home at **sei@seidal.com** and we might feature it on our site or use it to model one of our inspirational photos.

"PARTS WILL BE SENT IF AVAILABLE FROM SEI" "THIS IS NOT A WARRANTY"

Parts Replacement Form			
Customer Information			
Name			
Address			
City/State/Zip Code			
Phone Number			
Please indicate where you purchased this item: Store/ Website/ Catalog			
Please indicate color/size/style number:			
Style No	Parts Letter	Parts Description	Quantity Needed

Please count, identify and compare parts and hardware list to be sure all parts are present. It may help to divide parts and label them to correspond with part list. Extra hardware may be included. If any items are missing, please contact Southern Enterprises at 800-633-5096 or in Dallas (972) 869-0111/ 9am – 4pm Mon-Fri Central time if you have product issues with your purchase. Please ask for a <u>customer service representative</u> for issues involving damages or replacement parts. Please ask for a <u>technical assistance representative</u> for any issues with product assembly and product construction. Please contact the retailer that you purchased from for returns.

Missing or damaged hardware and/ or parts will be replaced free of charge. We do not sell parts. We do not recommend modifying product(s) and we are not responsible for any damages due to product modification(s). If this product has not been purchased from our retail affiliates (within 9 months), we are under no obligation to provide parts or replacements merchandise. Parts will not be available for items arriving fully assembled.



Customer Service 1-800-633-5096
service@seidal.com
Southern Enterprises, Inc.
600 Freeport Parkway, Suite 200
Coppell, Texas 75019