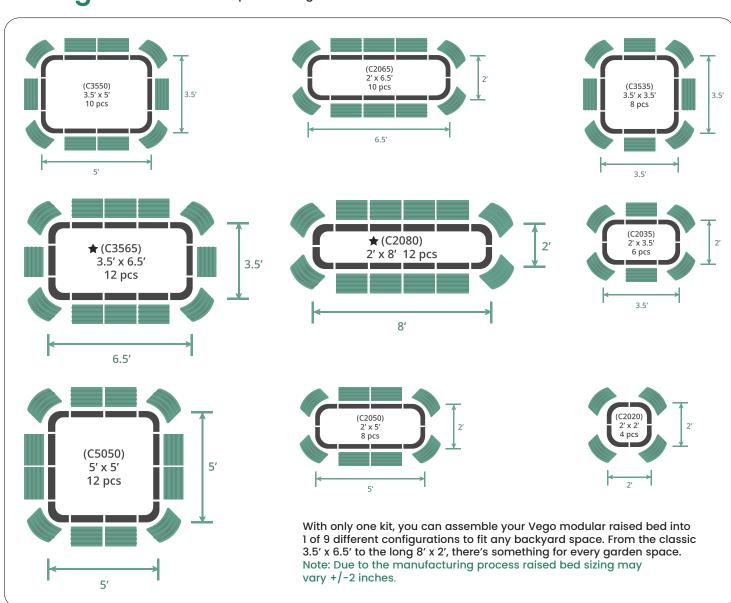
Configurations ★ Popular Configuration



Dimensions

Configurations	Length (ft)	Width (ft)	Height (in)	Cubic Feet	Cubic Yards
★ C3565	3.5	6.5	11	21.0	0.8
★ C2080	2.0	8.0	11	14.6	0.5
C5050	5.0	5.0	11	23.0	0.9
C3550	5.0	3.5	11	16.0	0.6
C2065	2.0	6.5	11	12.0	0.4
C3535	3.5	3.5	11	11.2	0.4
C2050	2.0	5.0	11	9.0	0.3
C2035	3.5	2.0	11	6.4	0.2
C2020	2.0	2.0	11	3.7	0.1









hello@vegogarden.com



www.vegogarden.com



Vego Garden-Raised Beds



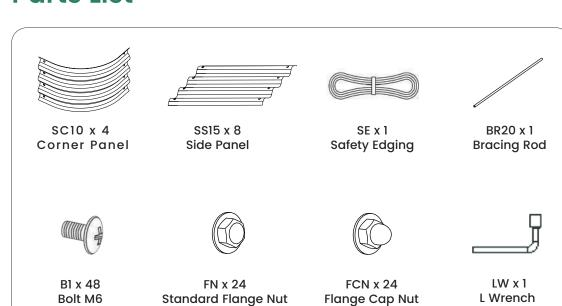
11 Inch Tall 9 In 1 Modular **Metal Raised Bed**



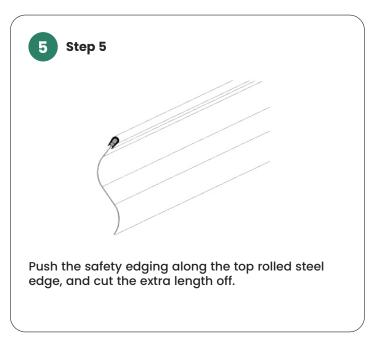
CAUTION: Please be aware the metal panels may have sharp edges that could cause injury. The use of protective equipment such as gloves and closed toe shoes is recommended.

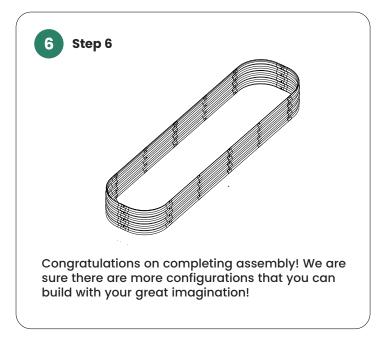
CHOKING HAZARD: Small parts. Keep product away from children.

Parts List

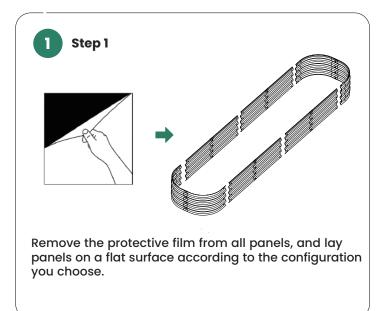


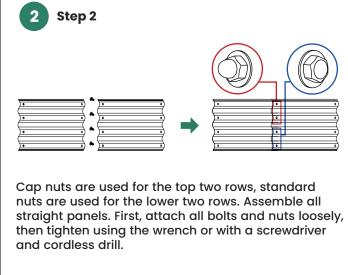


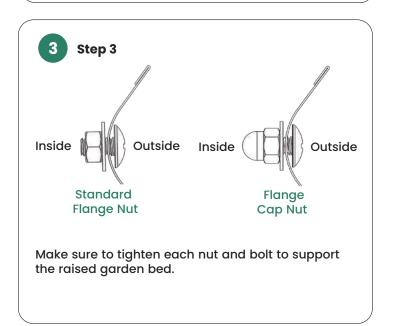


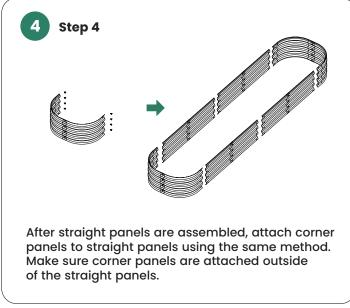


Assembly Guide www.vegogarden.com/assembly

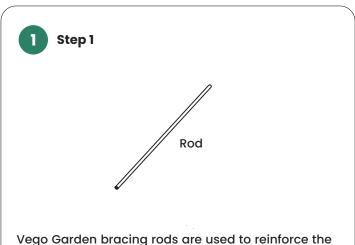




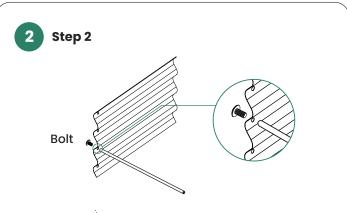








Vego Garden bracing rods are used to reinforce the strength of long raised beds. For the 11 inch 9 in 1, only the 2ft wide configurations need a rod.



Install the bracing rod between two parallel bolt holes. Attach bolt, panel, washer & rod loosely, making sure that the rod is connected in the **third** bolt hole from the top. Then tighten it up with the screwdriver for reinforcement of raised bed.

