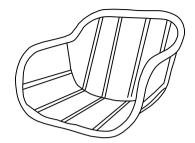
PARTS AND HARDWARE

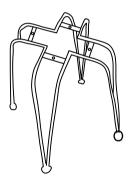
Avoid using sharp objects such as a knife to cut open packing as you may accidentally damage the uphols tery.





A.Chair

B.Chair Leg





C.Table Leg



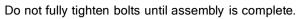
D.Table Glass



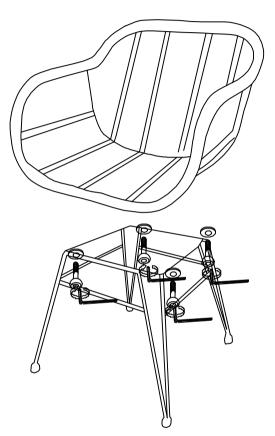


C.Bolt and washer 12X M6*20

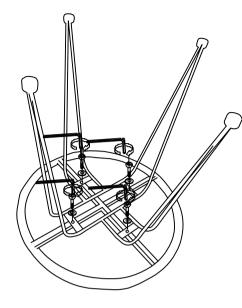
D.Allen Key 1X




1.Assemble the chair leg(B) to the chair(A), using bolt and washer(F).



2.Assemble the table leg(C) to the table top(D), using bolt and washer(F).







ASSEMBLY INSTRUCTIONS