# Glyde<sup>™</sup> Accessories Technical Specification

# **Paper Holder**

# YB2308

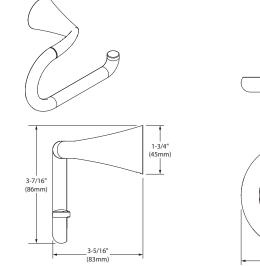
## **Stock Numbers:**

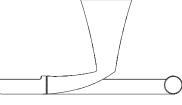
- YB2308BN Paper Holder Brushed Nickel Finish
- YB2308CH Paper Holder Chrome Finish
- YB2308BL Paper Holder Matte Black Finish

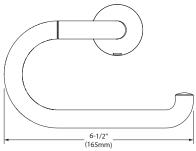
#### Materials:

Paper Holder is constructed of zinc.

## **Dimensions:**







## **Installation Instructions:**

Directions below are for installation into drywall. If installing product into a stud, use the wood screws only.

- 1. The center to center measurement for this product is 6 1/4".
- 2. Mark this distance on the wall where you want to install the product.
- 3. Use a level to ensure that the pilot holes will be perfectly level.
- 4. Using ¼" drill bit, drill one pilot hole for each post.
- 5. Position mounting posts to wall by inserting wall anchors into pilot holes and pressing firmly. (Make sure that locking tab on mounting post is facing down.)
- 6. Tighten wall anchor screw while holding mounting post firmly in place. Tighten anchor until resistance increases. DO NOT over tighten.
- Using tip of screw bit press wall spikes (metal pieces on outer edge of mounting post) into drywall.
- 8. Towel bar must be attached to mounting posts as a unit insert towel bar into each post.
- Attach posts by pressing firmly to mounting posts until it clicks. (The square opening at the base of the post must be facing down to match-up with locking tab).

## **Cleaning Instructions:**

To preserve the fine finish of this product, clean only with a soft damp cloth. Dry well. Do not use commercial or abrasive cleaners.

Stock Number: \_\_\_\_\_ By Moen Incorporated Paper Holder

25300 AL MOEN DRIVE • NORTH OLMSTED, OH 44070 CORPORATE HEADQUARTERS: (800) 321-8809 • FAX: (800) 848-6636 INTERNATIONAL: (440) 962-2000 • FAX: (440) 962-2726 CUSTOMER SERVICE (USA): 800-882-0116 • FAX: (888) 379-2720 WWW.MOEN.COM ©Copyright Moen Incorporated