

Thank you for your purchase!

Bath& Shower Chair With Back &Arms

ASSEMBLY INSTRUCTIONS

Before You Begin:

Please identify all component parts and hardware pieces required before you begin.

Carefully remove all the components from the packaging and set aside for assembly.

Assemble on a soft surface to prevent scratching during assembly.

Caution:

Tighten all components securely before use. Failure to do so may result in personal injury. DO NOT use any sharp objects to open plastic wrapped components as damage to product or components may result.

Warning: CHOKING HAZARD - Small Parts. Adult Assembly Required.

DO NOT ALLOW CHILDREN TO CLIMB ON THE CHAIR

PARTS:

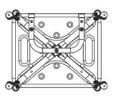


x4 foot tubes



x1 plastic backrest

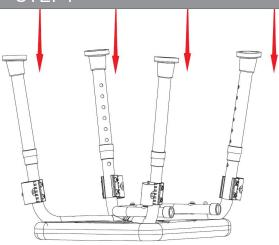
x2 armrest tubes



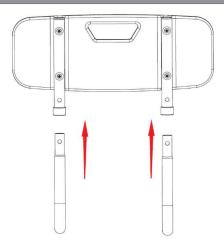
x1plastic seat

x2 backrest tubes

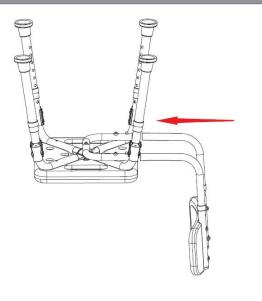




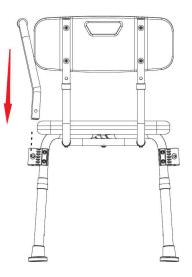
STEP2



STEP3



STEP4



Thank you for purchase!