

## **BASE CABINET DIMENSIONS**

30" W x 21.5" D x 18" H



# **FEATURES**

- · Solid wood frame & plywood panels
- · Dovetail drawers and joints
- Soft closing doors & drawers

## **HARDWARE FINISHES\***

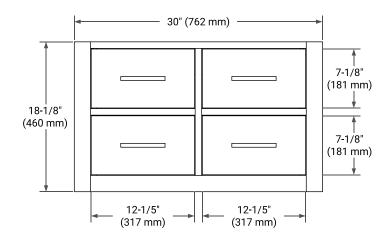


<sup>\*</sup> Hardware will come preinstalled. Other options are available in the store if you want a different finish.

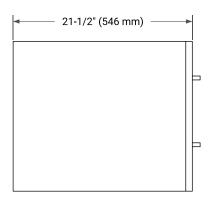
## **AVAILABLE COLORS**



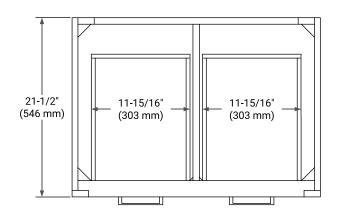
#### **FRONT VIEW**

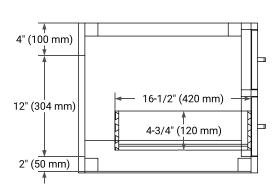


## SIDE VIEW



#### **PLAN VIEW**







## **OVERALL DIMENSIONS**

30.5" W x 22" D x 1.5" H

## **COUNTERTOP OPTIONS**





Carrara Marble

White Quartz

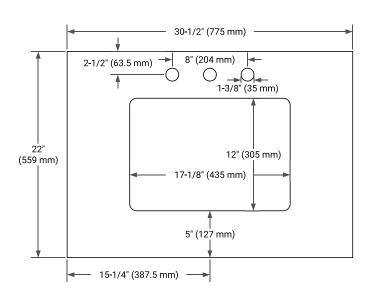
# **FEATURES**

- Solid countertop with mitered edges & seams
- Undermount white rectangular sink
- Pre-drilled for 8" widespread faucet

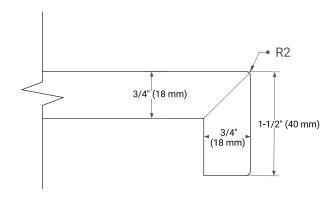
## **INCLUDED**

- Countertop
- Matching Backsplash
- Rectangle Sink

#### COUNTERTOP PLAN VIEW



## **EDGE SIDE VIEW**



# THREE DIMENSIONAL COUNTERTOP VIEW

