## HISENSE REFRIGERATOR

## HRS290P5FSE

Pureflat Infinite Series Standard Depth Side-by-Side Refrigerator

Ultra Capacity 29.1 cu.ft.
Ultra Tall Ice & Water Dispenser
In-Door Ice Maker
Vertical Metal Recessed Handle
Surround LED Lighting (Ceiling & Side)
Adjustable Gallon Door Storage

**AVAILABLE COLORS** 



Fingerprint-Resistant Stainless Steel





Hisense

PERFORMANCE						
Refrigerator (cu. ft.)	18.6					
Freezer (cu. ft.)	10.5					
Total Capacity (cu. ft.)	29.1					
ENERGY STAR® Certified	No					
Energy Consumption (kWh/Year)	748					
Safety Listing	UL Safety Listing					
ICE & WATER SYSTEM						
lce and Water Dispenser Type	Both					
Ice / Water Location	External Dispenser					
Dispenser Light	Yes					
Ice Maker	Single in Freezer					
Ice type	Cubed/ Crushed					
Space–Saving In–Door Ice	Yes					
Daily Ice Production	3.0 lbs					
Ice Storage Capacity	5.0 lbs					
Removable Ice Bin	Yes					
Water Filtration	Yes					
Filter Model	HX2019F-A					
Water Inlet Pressure	207~700kPa					
COOLING SYSTEM						
Temperature Sensors	3					
Compressor Type	Durable Inverter					
Refrigerant (Type and Volume)	R600a/2.47oz(70g)					
Multi Air Flow Cooling	Yes					
Evaporator	1					
CONVENIENCE						
Display Type	External/ Membrane / White LED					
Temperature Controls	Electronic/ Digital					
Door Alarm	Yes					
Child Safety Lock	Yes					
Auto Closing Door Hinge	Yes					
Leveling Legs	Yes					
ADA Compliant	No					
Sabbath Mode	Yes					
Demo Mode	Yes					
Gallon Door Storage	Yes					
Noise Level (dB)	43					

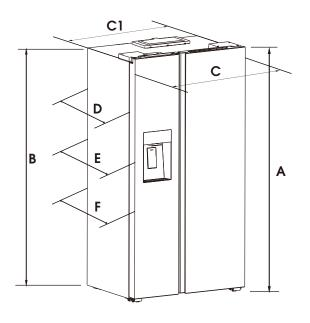
REFRIGERATOR						
Temperature Range (°F)	34°F~44°F					
Door Type	Side Swing					
No. of Shelves	3 Glass					
Cantilevered Shelves	Inner Case Supported Type					
Shelf Construction	Tempered Glass					
Shelf Trim	White Décor					
No. of Crisper Drawers	2					
LED Lighting	Yes (Ceiling & Side)					
No. of Door Bins	4(Gallon)					
Door Bin Construction	1 Piece (Clear)					
FREEZER						
Temperature Range (°F)	-11°F~7°F					
Door Type	Side Swing					
No. of Shelves	4 Glass					
Cantilevered Shelves	Inner Case Supported Type					
Shelf Construction	Tempered Glass					
Shelf Trim	White Décor					
No. of Freezer Drawers	1					
LED Lighting	Yes (Ceiling LED)					
No. of Door Bins	2					
Door Bin Construction	1 Piece (Clear)					
Ice Bin / In-Door Ice	Ice Maker & Ice Bin in Door					
MATERIALS AND FINISHES	;					
Fingerprint–Resistant Door	Yes					
Door Style	Flat					
Door Texture	Smooth					
Available Door Colors	Stainless Steel					
Handle Type	Integrated					
Hidden Hinges	Yes					
Toe Grille	No					
Reversible Door	No					
Cabinet Color	Grey					
Inner Liner Color	White					

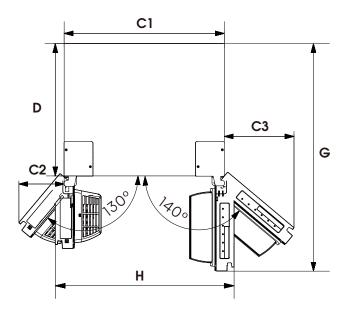
REFRIGERATOR

INSTALATION DIMENSION						
Product (W x H x D)	35.9*70.3*34.0"					
Width (Excluding Door)	35.8"					
Width (Including Door)	35.9"					
Common Width	36.0"					
Width (Door Open 90° Excluding Handle)	39.9"					
Width (Door Open 90° Including Handle)	39.9"					
Width (Door Fully Open Excluding Handle)	61.4"					
Depth (Excluding Handles)	34.0"					
Depth (Including Handles)	34.0"					
Depth (Less Door)	29.5"					
Depth (to Hinge Cover)	22.0"					
Depth (Door Open 90°)	57.8"					
Depth Type	Standard Depth					
Height (to Top of Hinge)	70.3"					
Height (to Top of Door)	70.3"					
Height (to Top of Case)	70.0"					
Installation Clearance	Sides 1/2", Top 1/2", Back 2"					
Carton (W x H x D)	38.2*75.3*36.7"					
Weight (Unit/ Carton)	236lbs./ 258lbs.					
INSTLIMITED WARRANTY						
Warranty	2-year limited					
Parts & Labor	2 Years					
Sealed System (Parts & Labor)	5 Years					
Accessories	90 Days for Parts					
UPC CODES						
HRS290P5FSE (Fingerprint-Resistant Stainless Steel)	810088367274					

## HISENSE REFRIGERATOR

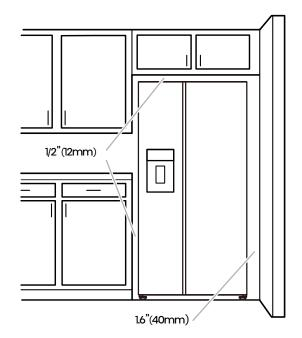






Model	Capacity	Height-with Overall "A"	Height-with Cabinet "B"	Width-with Door "C"	Width-with Cabinet "C1"	Depth-with Cabinet "D"	Depth-with Handle "E"	Depth-with Door "F"	Width-Door Open 130° "C2"	Width-Door Open 140° "C33	Width-Door Open 90° "H"	Depth-Door Open 90° "G"
HRS290P5FSE	29.1 cu.ft	70.3" (1785mm)	70.0" (1778mm)	35.9" (912mm)	35.8" (908mm)	29.5" (750mm)	34.0" (864mm)	34.0" (864mm)	10.1" (257mm)	15.6" (395mm)	39.9" (1013mm)	57.8" (1290mm)
HRS290P5FBE	29.1 cu.ft	70.3" (1785mm)	70.0" (1778mm)	35.9" (912mm)	35.8" (908mm)	29.5" (750mm)	34.0" (864mm)	34.0" (864mm)	10.1" (257mm)	15.6" (395mm)	39.9" (1013mm)	57.8" (1290mm)
HRS290P5FWE	29.1 cu.ft	70.3" (1785mm)	70.0" (1778mm)	35.9" (912mm)	35.8" (908mm)	29.5" (750mm)	34.0" (864mm)	34.0" (864mm)	10.1" (257mm)	15.6" (395mm)	39.9" (1013mm)	57.8" (1290mm)

## **LOCATION REQUIREMENTS**



To ensure proper ventilation for your refrigerator, allow for a 1/2"(12mm) space on each side and at the top.

Allow at least 2.0"(51mm) between back of cabinet and the wall. If your refrigerator has an ice maker, allow extra space at the back for the water line connections.

If you are installing your refrigerator next to a fixed wall, leave 1.6"(40mm) minimum on the hinge side (some models require more) to allow for the door to swing open.

NOTE: This refrigerator is intended for use in a location where the temperature ranges from a minimum of 55F(13°C) to a maximum of 110°F(43°C).