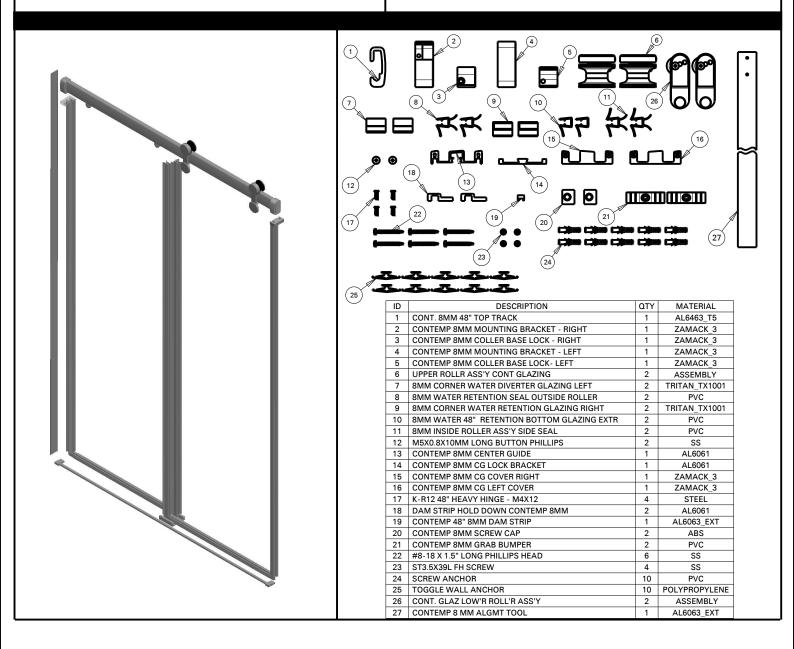
### **SHOWER DOOR**

#### SLIDING PAXOS STYLE WITH 8 MM GLASS 48" SHOWER TRACK



MATERIALS: Anodized Aluminum Extrusions (Track) and Zinc Die Cast (Mounting Brackets).

Matte Black is Powder Coated.

**INSTALLATION:** Detailed Instructions, Templates and Hardware Included for Easy Installation.

UNIQUE FEATURES: Constructed of Corrosion Resistant Anodized Aluminum.

48" Track Assembly Kit.

Fits 48" Shower Doors with an Opening min/max of 42-1/4" - 48" (107.3cm-121.9cm),

with a Height of 74-7/8" (190.2cm).

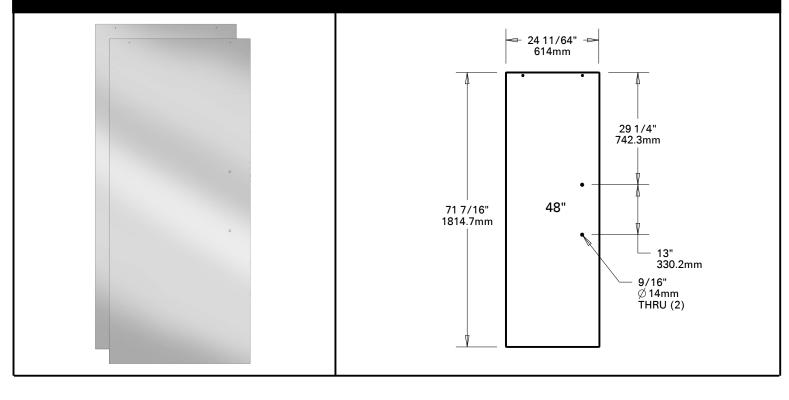
**NOTE:** Height of 77" (195.6cm) Required for Installation.

**WARRANTY:** 5 Year Limited Warranty.



# **SHOWER DOOR**

#### 5/16" (8mm) SLIDING SHOWER 48" GLASS PANELS



MATERIALS: 5/16" (8mm) Tempered Glass Panels.

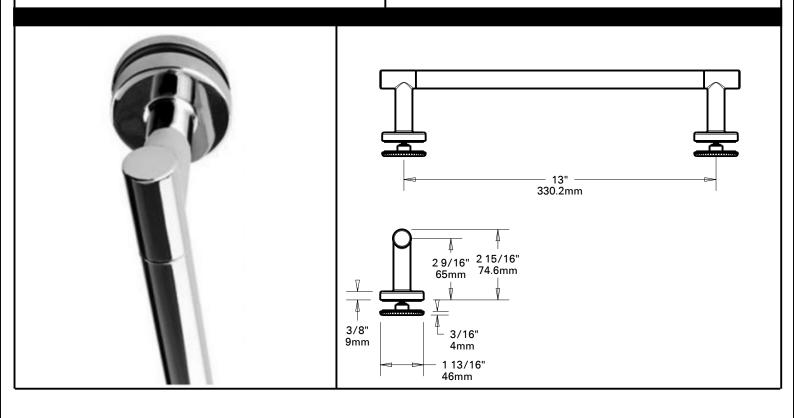
UNIQUE FEATURES: Spot Guard Easy Clean Coating on Both Sides.

**WARRANTY**: 5 Year Limited Warranty.



# **SHOWER DOOR**

### VERTICAL LYNDALL™ HANDLE



MATERIALS: Zinc Posts for All, Stainless Steel Bars for Polished Chrome, Aluminum Bars for Brushed Nickel

and Matte Black.

UNIQUE FEATURES: Coordinates with Delta® Faucets and Bath Hardware.

**WARRANTY**: 5 Year Limited Warranty.

