Assembly Instructions Wire Shelves

CUSTOMER SERVICENEED ASSISTANCE?

Contact our customer

support@saferacks.com

www.saferacks.com

support team:

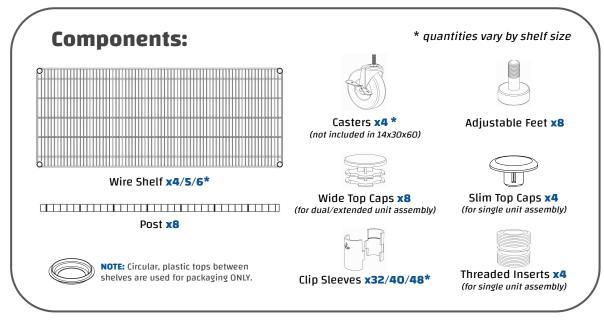
(877) 655-3443

PHONE:

EMAIL:

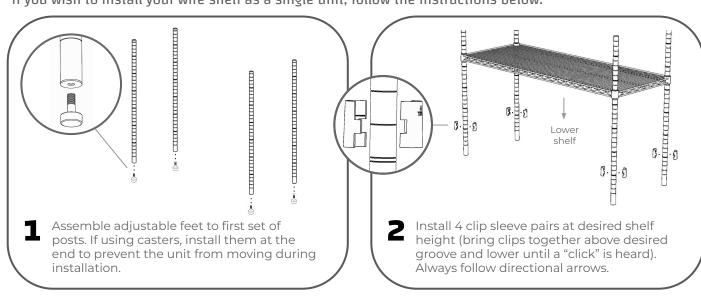
WEB:

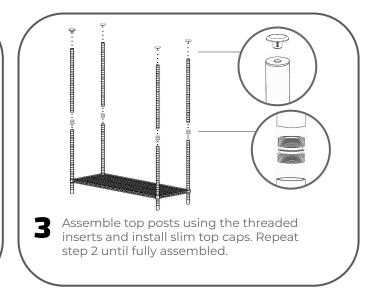




Single Unit Assembly Guide

If you wish to install your wire shelf as a single unit, follow the instructions below.

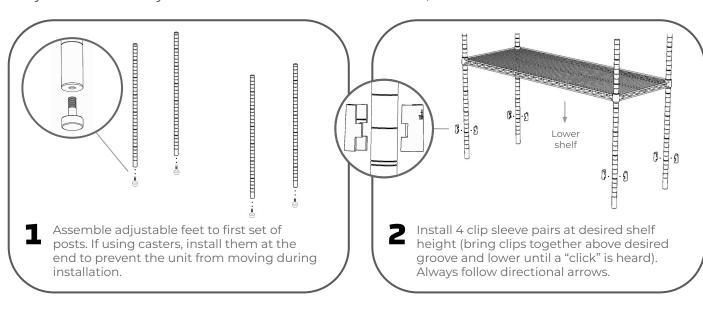


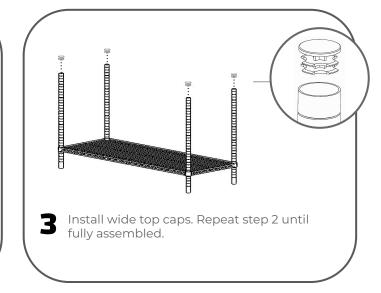




Dual and Extended Unit Assembly Guide

If you wish to install your wire shelf as a dual or extended unit, follow the instructions below.





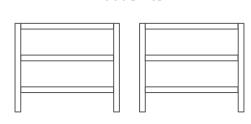
Layout Variations

The layout illustrations below depict a 6-tier wire shelf unit. (in extended units, install at least two shelves per vertical section for stability)

Extended Unit

Note: adjacent shelves cannot be assembled at the same height

Dual Units



Single Unit

