
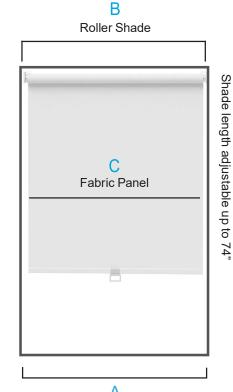


# Cordless Roller Shade Measuring Instructions





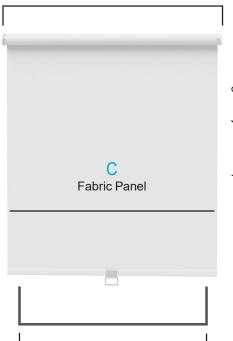
## INSIDE FRAME MOUNT

Minimum frame depth needed is 1-3/4"

Width of:	A Window frame	Roller Shade including mounting hardware	C Fabric Panel		
Measurement	Manual Measure	1/4" to 1/2" less than window frame	1-1/4" less than roller shade		
EXAMPLE	40-1/4"	40°	38-³/₄"		
	Size to order				

Window frame

### B Roller Shade



Window frame

Shade length adjustable up to 74"

Width of:

Measurement

EXAMPLE

## OUTSIDE FRAME/WALL MOUNT

A Window frame	Roller Shade including mounting hardware	C Fabric Panel				
Manual Measure	Recommen- ded 3" or greater than window frame	1-1/4" less than roller shade				
40"	43"	41-³⁄₄"				
Size to order						

Fractions to decimals conversion

Fractions (as seen on tape measure)
Decimals (as seen online)

1/8	1/4	3/8	1/2	5/8	3/4	7/8
0.125	0.25	0.375	0.5	0.625	0.75	0.875