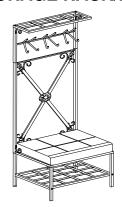
# Style No. HP319100TX

### **ENTRYWAY STORAGE RACK/BENCH**



RELAX...if you can follow a few easy, step-by step directions in order, YOU CAN ASSEMBLE THIS ITEM.



### **PARTS LIST**

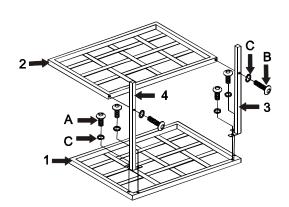
	2	3	4	5	6
TOP FRAME	BOTTOM FRAME	LEFT LEG	RIGHT LEG	BACK LEG	BACK FRAME
1PC	1PC	1PC	1PC	2PCS	1P
7	8	9	10	11	12
SCROLL	LEFT SUPPORT	RIGHT SUPPORT	TOP SHELF	HOOK	CUSHION SEAT
4PCS	1PC	1PC	1PC	1PC	1PC

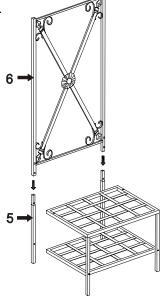
## **HARDWARE LIST**

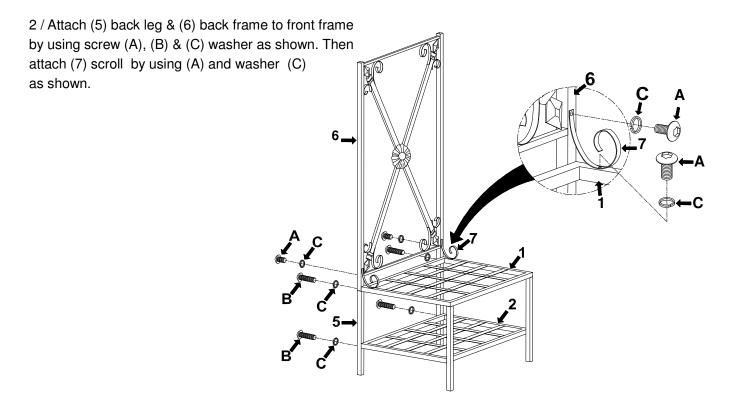
A	В	C	D
1/4 <b>"x</b> 16mm	1/4 <b>"x</b> 45	Washer 1/4"x1.5	Wrench
20PCS	8PCS	26PCS	1PC

\* DO not tighten screws & bolts until the entire unit is completely assembled.

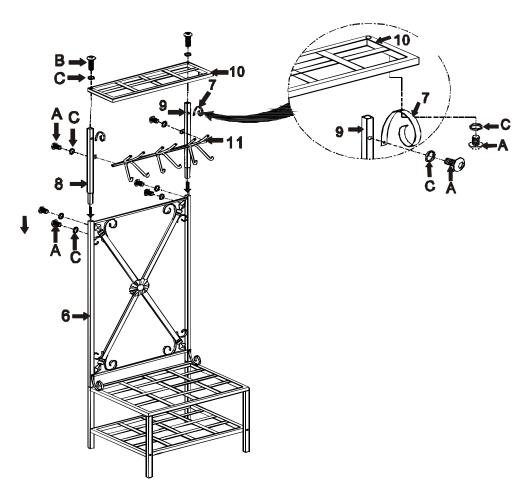
1 / Attach (3) left leg & (4) right leg to (1) top frame & (2) bottom frame by using screw (A), (B) & washer (C) as shown, then turn the unit upside down. Inserting (6) back frame to (5) back leg as shown.



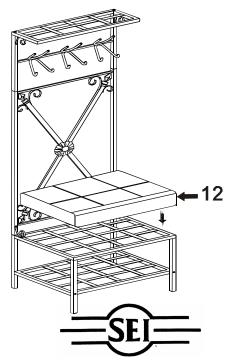




3 / Inserting (8) left support & (7) right support into (6) back frame and fix by using screw (A) and washer ( C ), attach (10) top shelf & (11) hook by using screw (A), (B) & (C) as shown. Attach (7) scroll to the frame by using screw (A) & washer (C) as shown.



4 / Put (12) cushion seat on the frame as shown.



# YOUR NEW ENTRYWAY STORAGE RACK / BENCH IS FINISHED AND READY TO USE.

SOUTHERN ENTERPRISES, INC

P.O. Box 59996 Dallas, Texas 75229

THIS PRODUCT IS NOT INTENDED FOR COMMERCIAL USE

Please count, identify and compare parts and hardware list to be sure all parts are present. It may help to divide parts and label them to correspond with part list. Extra hardware may be included. If may items are missing, please contact our parts/service department at(800) 633-5096 or in Dallas (972) 869-0111/9am – 4pm Mon-Fri Central time. Missing or damaged hardware and / or parts will be replaced free of charge. WE DO NOT SELL PARTS. WE DO NOT RECOMMEND MODIFYING PRODUCT(S) AND WE ARE NOT RESPONSIBLE FOR ANY DAMAGES DUE TO PRODUCT MODIFICATION(S). If this product has not been purchased from our retail affiliates (within 9 months), we are under no obligation to provide parts or replacement merchandise. Parts will not be available for items arrived fully assemble.

"We will ship parts if available" "This is not a warranty"

PARTS REPLACEMENT FORM				
STYLE NO: HP319100TX Customer Name	PARTS LETTER	PARTS DESCRIPTION	QUANTITY NEEDED	
Stree,City,State,Zip				
Phone#				
SEI	Please indicate v Store/website/ca	vhere you purchase talog	d this item.	
SOUTHERN ENTERPRISES INC P.O. Box 59996 Dallas, Texas 75229	/ / Please indicate color/ size/ style number.			
		1		