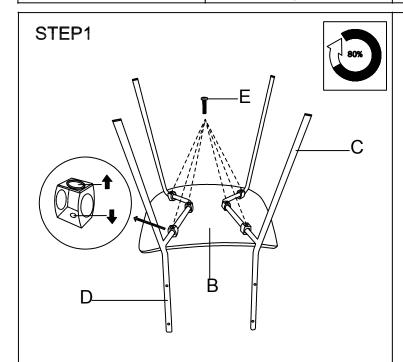
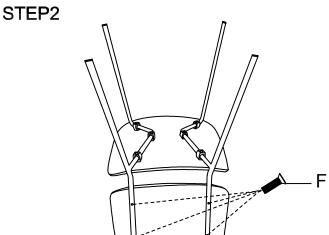

## Assmebly Instruction

A*1		E*6+1EXT	M6*35MM
B*1		F*4+1EXT	M6*25MM
C*1	4	H*1	M4
D*1	<b>\</b>		

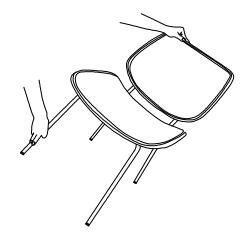




Fasten All screws indicate on Step 1& Step2.







Place Chair on a flat level surface to ensure it is level. If the Chair is uneven, adjust the uneven leg slightly to make it level.