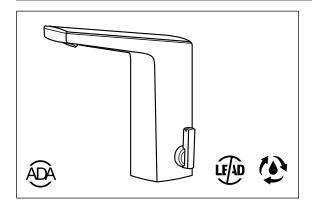


# Paradigm<sup>™</sup> Selectronic<sup>®</sup> Integrated Proximity Layatory Faucet

With Above-Deck Mixing, Base Model



#### **FEATURES:**

- Above-Deck Mixing: Allows user to manually adjust temperature. Adjustable hot limit stop. Red & blue indicators.
- Removable Mixing Handle: Installer can set temperature and remove handle to prevent user adjustment. Cover plug included.
- **Dual Inlets:** For hot and cold water. Check valves included to prevent cross flow. Filter assemblies protect the solenoid valve from debris.
- · Hygienic, touch-free operation
- Clean, Integrated Design: All electronics contained in faucet spout. No control box below deck.
- Easy Installation & Maintenance: Faucet installs from the top. All serviceable parts are easily accessible.
- Flexible Selectronic® Platform with programmable sensor and interchangeable power supplies.
- Self-Cleaning Solenoid Reduces Maintenance: Integral wiper spring prevents clogging and run-on. Silicon seals.
- Adjustable Range: Detection zone can be adjusted manually or with optional remote control.
- Fail-Safe: Faucet automatically shuts off upon loss of power or dead battery. No reset required.
- Optional Remote Control Allows for Customization
  - **Auto Purge:** Periodically purges stagnant water from faucet and supply lines. Timing is adjustable with optional remote control.
  - Safety Timer: Turns water off if the sensor is blocked for 55 seconds. Timing is adjustable with optional remote control.
- Lead-Free: Faucet contains ≤ 0.25% total lead content by weighted average.

#### MODEL NUMBER:

## ■ BASE UNIT (Does not include power supply)

- □ 702B.203 0.35 gpm pressure compensating, vandal-resistant multi-laminar spray.
- □ **702B.205** 0.5 gpm pressure compensating, vandal-resistant multi-laminar spray.



□ 702B.215 1.5 gpm pressure compensating, vandal-resistant laminar flow outlet with adjustable face.

#### ■ POWER KITS (Must be purchased separately)

- □ PK00.WRK PWRX® battery pack and holder
- □ PK00.PAC Plug-In AC power supply and Single AC adapter
- □ PK00.HAC Hard-Wired AC power supply and 10' extension cable
- □ PK00.MAC Multi-AC adapter and 10" extension cable

#### ■ OPTIONAL Battery Back-up

□ PK00.BBU Allows AC powered faucets to continuously operate during a power failure.

#### ■ OPTIONAL 4" and 8" Deck Plates

- □ **702P.400** 4" metal deck plate with 1/4" fixation studs and quick spin nuts. Includes fixation screw that prevents the spout from rotating.
- ☐ 775P.800 8" metal deck plate with 1/4" fixation studs and quick spin nuts. Includes fixation screw that prevents the spout from rotating.

#### **■ OPTIONAL Remote Control**

605XRCT Remote control adjusts setup parameters and allows for customization of functions. Can be used to program all Selectronic faucets and flush valves.

### **PWRX® BATTERY SYSTEM**

- PWRX Battery Life: 13 years @ 4,000 uses per month.
- Reduces the downtime and maintenance costs associated with changing batteries.

#### **AC TRANSFORMERS**

- UL 1310, Class 2 certified.
- Can run up to 15 faucets and/or flush valves at a time.

#### RECOMMENDED SPECIFICATION:

Electronic, sensor-operated lavatory faucet shall feature a programmable sensor and an electronically operated self-cleaning solenoid valve with chemical resistant silicon seals. Integrated design with all electronics enclosed in the spout. Features above deck mixing with hot limit safety stop, red / blue indicators and removable handle. Shall also feature a vandal resistant metal body with single-post mounting. Shall meet ANSI A112.18.1 and ANSI 117.1 codes. Model shall be American Standard # 702B.2\_\_.002

© 2020 AS America Inc. 12/20



# Paradigm<sup>™</sup> Selectronic<sup>®</sup> **Integrated Proximity Lavatory Faucet**

With Above-Deck Mixing, Base Model

# **CODES AND STANDARDS**

These products meet or exceed the following codes and standards:

**ANSI A117.1 ASME A112.18.1 CSA B125.1 NSF 372 NSF 61** 

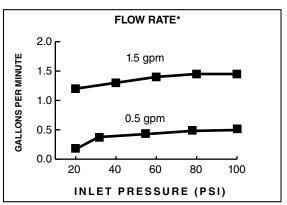


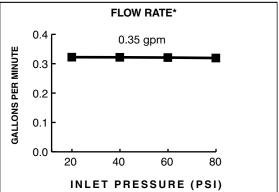
MEETS THE AMERICAN DISABILITIES ACT GUIDELINES AND ADA ANSI A117.1 REQUIREMENTS FOR ACCESSIBLE AND USABLE BUILDING FACILITIES-CHECK LOCAL CODES

FINISHES:	
Polished Chrome	.002
Brushed Nickel	.295

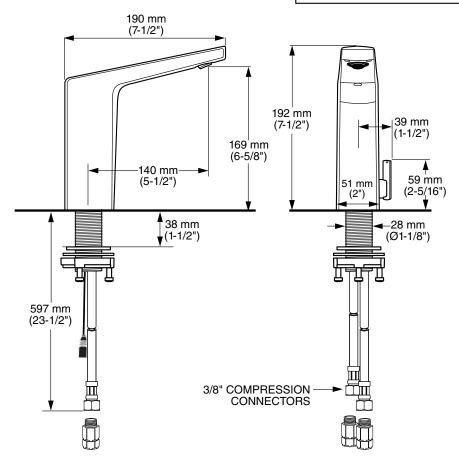
#### **DESCRIPTION:**

Deck-mount electronic faucet with proximity operation. Integrated design with sensor, solenoid valve and electronics enclosed in the spout. Above-deck mixing with hot limit safety stop and red / blue indicators. Water pressure range from 20 - 120 psi. Vandal-resistant single-post mounting. Dual inlets for hot and cold water. Pre-installed 24" flexible inlet hoses with filter assembly and 3/8" compression fitting.





PART OF LIXIL



12/20 © 2020 AS America Inc.