KOHLER, Faucets

Invigoration® Series

large drain pan **K-5562**

- Recommended for Kohler Steam Generators 13, 15, 26, 30 kW
- Tandem Generators 26kW and 30kW require two drain pans.
- 3/4" NPT Outlet for drain connection.
- Durable stainless steel construction is corrosion resistant.
- Protects against water damage from leaks or pressure relief.



Codes/Standards

None Applicable

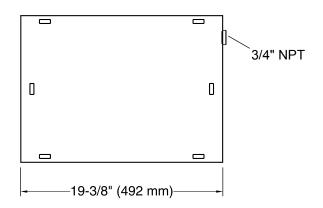
See website for detailed warranty information.




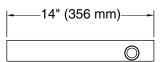


Invigoration® Series

large drain pan **K-5562**







Technical Information

All product dimensions are nominal.

Notes

Install this product according to the installation guide.

