

### **BASE CABINET DIMENSIONS**


60" W x 21.5" D x 34.5" H



### **FEATURES**

- Solid wood frame & plywood panels
- Dovetail drawers and joints
- · Soft closing doors & drawers

# **HARDWARE FINISHES\***



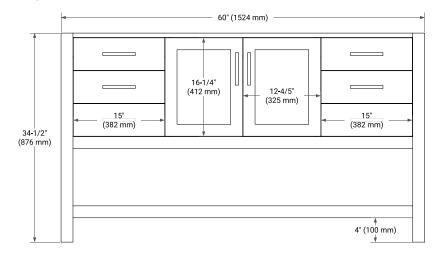
\*Hardware comes preinstalled with the illustrated option.

Other finishes are available on our online store if you prefer a different one.

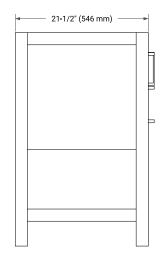
### **AVAILABLE COLORS**



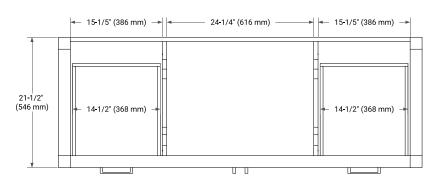
### **FRONT VIEW**

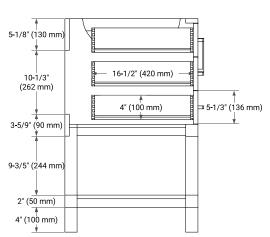


### SIDE VIEW



### **PLAN VIEW**







# **OVERALL DIMENSIONS**

61" W x 22" D x 0.75" H

### **COUNTERTOP OPTIONS**



Carrara Marble

# **FEATURES**

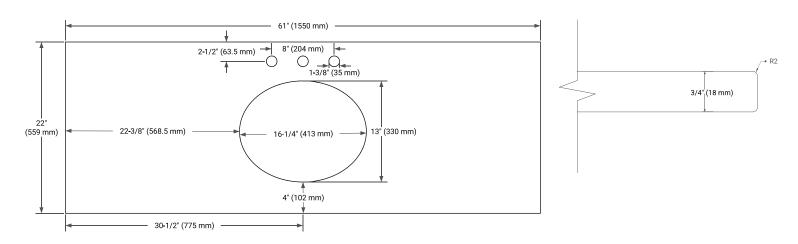
- Solid countertop with mitered edges & seams
- Undermount white oval sink
- Pre-drilled for 8" widespread faucet

### **INCLUDED**

- Countertop
- Matching Backsplash
- Oval Sink

### **COUNTERTOP PLAN VIEW**

# **EDGE SIDE VIEW**



# THREE DIMENSIONAL COUNTERTOP VIEW 4" (102 mm) 3/4" (18 mm)